

# SILICON PHOTODIODE VTP8740BTRH

### **FEATURES**

- Surface mount package
- Low capacitance
- Fast response
- High shunt impedance
- Tape & reel supplied

## PRODUCT DESCRIPTION

This planar silicon photodiode features a lensed, water clear epoxy package suitable for surface mount assembly in a "back mounted" (lens up) orientation.

These photodiodes exhibit performance charac - teristics which make them suitable for a wide range of near-IR sensing applications. Devices are shipped taped & reeled on a 24 mm embossed carrier.

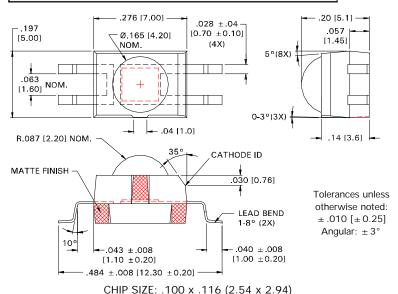
## **ELECTRO-OPTICAL CHARACTERISTICS @ 25° C**

PARAMETER	SYMBOL	MIN.	TYP.	MAX.	UNITS
SHORT CIRCUIT CURRENT @ 100 fc, 2850 K	Isc	75	90		μΑ
DARK CURRENT @ V <sub>R</sub> = 10 V	ID			20	nA
SHUNT RESISTANCE @ H = 0, V = 10 mV	Rsh		0.25		GΩ
JUNCTION CAPACITANCE @ V <sub>R</sub> = 3 V	CJ			50	pF
OPEN CIRCUIT VOLTAGE @ 100 fc, 2850 K	Voc	325			mV
ANGULAR RESPONSE (50% RESPONSE POINT)	θ <sub>1/2</sub>		±42		Degrees

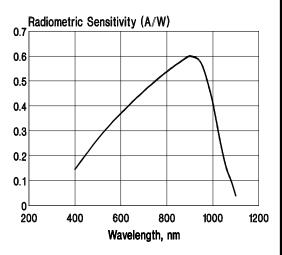
## PACKAGE DIMENSIONS inch (mm)

# **RoHS Compliant**





EXPOSED ACTIVE AREA: .0082 in2 (5.269 mm2)



TYPICAL SPECTRAL RESPONSE

VIP8/40BIRDS Rev A

# **GENERAL CHARACTERISTICS**

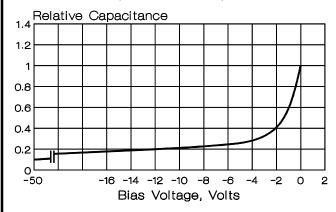
PARAMETER	SYMBOL	TYPICAL RATING	UNITS
PEAK SPECTRAL RESPONSE @ 25°C	$\lambda_{P}$	925	nm
RADIOMETRIC SENSITIVITY @ PEAK, 25°C	S <sub>RPK</sub>	0.6	A/W
NOISE EQUIVALENT POWER	NEP	2.0 x 10 <sup>-13</sup>	W/ √Hz
SPECIFIC DETECTIVITY	D*	1.2 x 10 <sup>12</sup>	cm √Hz /W
TEMPERATURE COEFFICIENT SHORT CIRCUIT CURRENT @ 2850 K SOURCE OPEN CIRCUIT VOLTAGE @ 2850 K SOURCE DARK CURRENT	TC I <sub>SC</sub> TC V <sub>OC</sub> TC I <sub>D</sub>	+0.22 - 2.0 +15.0	%/°C mV/ C %/°C

## **ABSOLUTE MAXIMUM RATINGS**

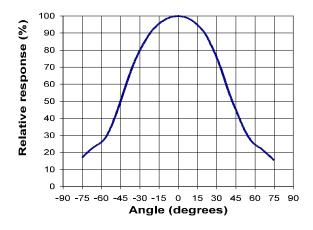
PARAMETER	SYMBOL	RATING	UNITS
TEMPERATURE RANGE OPERATING AND STORAGE	T <sub>AMB</sub>	– 40 to +85	°C
LEAD SOLDER TEMPERATURE (1.6 mm FROM CASE, 5 SECONDS MAX.)	TLS	260°	°C
BREAKDOWN VOLTAGE @ 25°C	$V_{BR}$	33	Volts
POWER DISSIPATION	P <sub>D</sub>	150	mW

# **TYPICAL CHARACTERISTIC CURVES**

RELATIVE JUNCTION CAPACITANCE vs BIAS VOLTAGE (REFERRED TO ZERO BIAS)



#### ANGULAR RESPONSE



Specifications subject to change without prior notice. Information supplied by Excelitas Technologies is believed to be reliable, however, no responsibility is assumed for possible inaccuracies or omissions. The user should determine the suitability of this product in his own application. No patent rights are granted to any devices or circuits described herein.