




1.0mm Pitch Bay Connector

WM1 Series

CONNECTOR MB-0090-3 July 2006



The WM1 Series bay connectors realizes 1.0mm pitch while supporting USB2.0.

Features

- ■1.0mm pitch, 68 pos. bay connector supporting USB2.0 in addition to IDE signals.
- ■Metal shell used for EMI prevention.
- ■Low profile board-to-board bay connector with 5.55mm connector height.
- ■Supports hot plug by using a 2-level hot plug structure on plug side (WM1M068USA) 2 types of valid connection lengths, 2.9mm and 2.5mm, for contacts to support 2 levels of hot plug (difference in level: 0.4mm).
- ■Plug side of WM1M068USA and receptacle side of WM1F068USA both equip positioning bosses to support through hole reflow.
- ■12.8 mm mating depth.
- ■Plug side of WM1M068USA supports Interposer boards (SLB-XDE-1, -TMK-1).
- ■Superior positioning error absorption structure Insertion guide is used to absorb errors during drive insertion and removal. Width: ±2.0mm, height: ±2.0mm
- ■Lifetime: 5.000 times achieved
- Products available in 0.1 um and 0.76 um Au plating thickness for connection area, ensures high reliability
- ■No polar characteristics are applied to keys.

General Specifications

- ■No. of contacts: 68 pos.
- ■Contact resistance:

60m ohm max.

■Dielectric withstanding voltage:

AC250Vr.m.s per minute

- ■Contact pitch: 1.0mm
- ■Operating temperature:

-40 Deg. C to +85 Deg. C

- ■Rated current: 0.5A per pin
- ■Insulation resistance:

100M ohm min.

- ■Lifetime: 5000 times
- ■Rated voltage: AC125Vr.m.s

Materials and Finishes

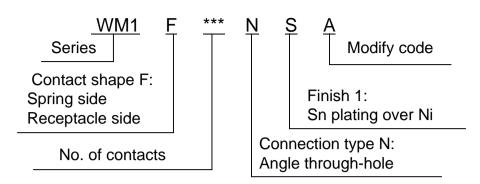
WM1F068NSA / WM1F068USA

Components	Materials	Finishes
Base insulator	Heat resistant plastic glass filled LCP	No (UL94V-0 Black)
Connector	Copper alloy	Contact: Au plating Terminal: Sn type plating
Shell	Stainless steel	Ni plating

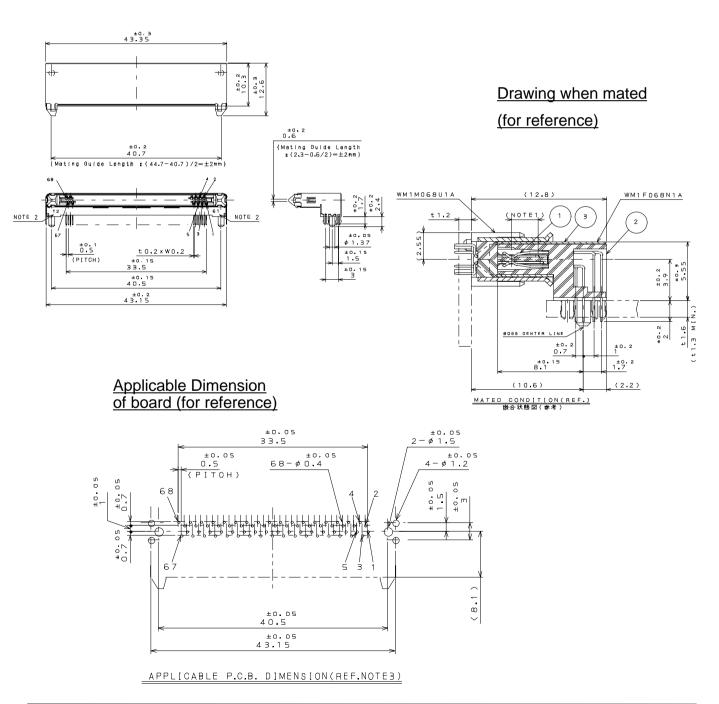
WM1M068USA

Components	Materials	Finishes
Base Insulator	Heat resistant plastic glass filled LCP	No (UL94V-0 Black)
Contact	Copper alloy	Contact: Au plating Terminal: Sn type plating
Shell	Steel	Ni plating

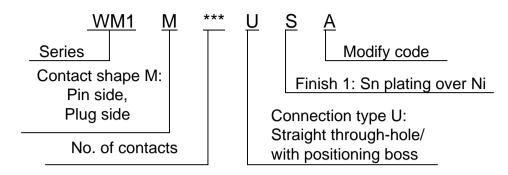
Ordering Information



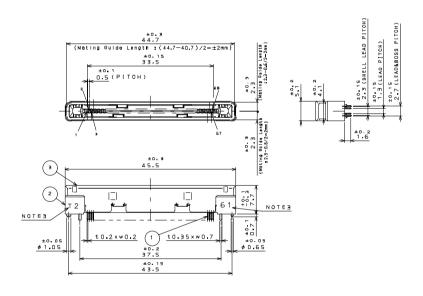
Part Number	WM1F068NSA
SJ Drawing	SJ100986



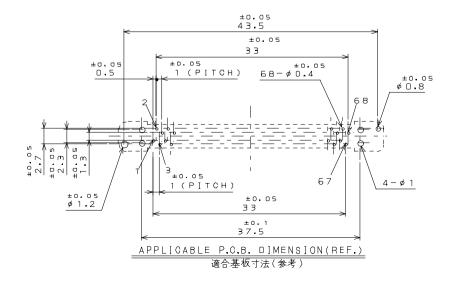
Ordering Information



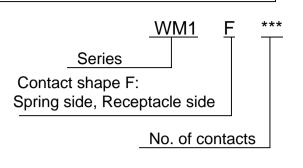
Part Number	WM1M068USA
SJ Drawing	SJ100835



Applicable dimension of board (for reference)



Ordering Information



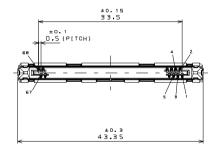
Modify code

Finish 1: Sn plating over Ni

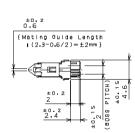
Connection type U: Straight through-hole/ with positioning boss

Part Number	WM1F068USA
SJ Drawing	SJ101159

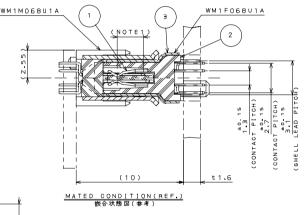
#0.15 40.5 #0.5 #0.05 #1.47 #1.47 #1.87 #1.87 #1.87 #1.87 #1.87 #1.87 #1.87 #1.87



{Mating Guide Length : (44.7-40.7)/2=±2mm}

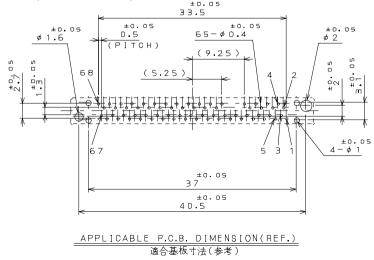


<u>Drawing when mated</u> (for reference)



Applicable dimension of board

(for reference)



Product Marketing Division

Aobadai Building, 3-1-19, Aobadai, Meguro-ku, Tokyo 153-8539 Phone: +81-3-3780-2787 FAX: +81-3-3780-2946 Motice: Products shown in this leaflet are made for the applications listed below. However, if the above-mentioned products are to be used in aerospace devices, marine cable-connection devices, atomic power control systems, medical equipment for life-support systems, or any other specific application requiring extremely high reliability, please contact JAE for further information.

Recommended applications: Computers, Office machines, Measuring devices,

Telecommunication devices (Terminals, Mobile devices), AV devices, Household applications, FA devices, etc.