Vishay Semiconductors

Small Signal Switching Diodes, Low Leakage Current



www.vishay.com

FEATURES

- Silicon planar diodes
- Very low reverse current
- Material categorization: for definitions of compliance please see <u>www.vishay.com/doc?99912</u>



APPLICATIONS

Protection circuits, time delay circuits, peak follower circuits, logarithmic amplifiers

ADDITIONAL RESOURCES



SHA

MECHANICAL DATA

Case: QuadroMELF (SOD-80) Weight: approx. 34 mg Cathode band color: black Packaging codes / options: GS18/10K per 13" reel (8 mm tape), 10K/box GS08/2.5K per 7" reel (8 mm tape), 12.5K/box

PARTS TABLE						
PART	TYPE DIFFERENTIATION	ORDERING CODE	TYPE MARKING	CIRCUIT CONFIGURATION	REMARKS	
BAQ133	$V_{RRM} = 40 V$	BAQ133-GS18 or BAQ133-GS08	-	Single	Tape and reel	
BAQ134	V _{RRM} = 70 V	BAQ134-GS18 or BAQ134-GS08	-	Single	Tape and reel	
BAQ135	V _{RRM} = 140 V	BAQ135-GS18 or BAQ135-GS08	-	Single	Tape and reel	

ABSOLUTE MAXIMUM RATINGS (T _{amb} = 25 °C, unless otherwise specified)						
PARAMETER	TEST CONDITION	PART	SYMBOL	VALUE	UNIT	
		BAQ133	V _{RRM}	40	V	
Repetitive peak reverse voltage		BAQ134	V _{RRM}	70	V	
		BAQ135	V _{RRM}	140	V	
		BAQ133	V _R	30	V	
Reverse voltage		BAQ134	V _R	60	V	
		BAQ135	V _R	125	V	
Peak forward surge current	t _p = 1 μs		I _{FSM}	2	A	
Forward continuous current			l _F	200	mA	

THERMAL CHARACTERISTICS (T _{amb} = 25 °C, unless otherwise specified)						
PARAMETER	TEST CONDITION	SYMBOL	VALUE	UNIT		
Thermal resistance junction to ambient air	On PC board 50 mm x 50 mm x 1.6 mm	R _{thJA}	500	K/W		
Junction temperature		Tj	175	°C		
Storage temperature range		T _{stg}	-65 to +175	°C		

Rev. 2.0, 25-Feb-2020

1

Document Number: 85536

For technical questions within your region: <u>DiodesAmericas@vishay.com</u>, <u>DiodesAsia@vishay.com</u>, <u>DiodesEurope@vishay.com</u> THIS DOCUMENT IS SUBJECT TO CHANGE WITHOUT NOTICE. THE PRODUCTS DESCRIBED HEREIN AND THIS DOCUMENT ARE SUBJECT TO SPECIFIC DISCLAIMERS, SET FORTH AT <u>www.vishay.com/doc?91000</u> www.vishay.com

SHAY

BAQ133, BAQ134, BAQ135

Vishay Semiconductors

ELECTRICAL CHARACTERISTICS (T _{amb} = 25 °C, unless otherwise specified)							
PARAMETER	TEST CONDITION	PART	SYMBOL	MIN.	TYP.	MAX.	UNIT
Forward voltage	I _F = 100 mA		V _F			1	V
	$E \le 300$ lx, rated V _R		I _R		1	3	nA
	$E \le 300$ Ix, rated V _R , T _j = 125 °C		I _R			0.5	μA
Reverse current	$E \le 300 \text{ Ix}, \text{ V}_{\text{R}} = 15 \text{ V}$	BAQ133	I _R		0.5	1	nA
	$E \le 300 \text{ Ix}, \text{ V}_{\text{R}} = 30 \text{ V}$	BAQ134	I _R		0.5	1	nA
	$E \le 300 \text{ Ix}, \text{ V}_{R} = 60 \text{ V}$	BAQ135	I _R		0.5	1	nA
	$I_R = 5 \ \mu A, \ t_p/T = 0.01, \ t_p = 0.3 \ ms$	BAQ133	V _(BR)	40			V
Breakdown voltage		BAQ134	V _(BR)	70			V
		BAQ135	V _(BR)	140			V
Diode capacitance	$V_{R} = 0, f = 1 MHz$		CD			3	pF

TYPICAL CHARACTERISTICS (T_{amb} = 25 °C, unless otherwise specified)

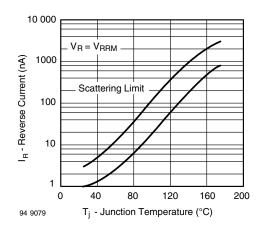


Fig. 1 - Reverse Current vs. Junction Temperature

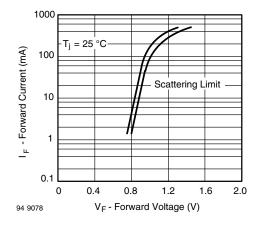


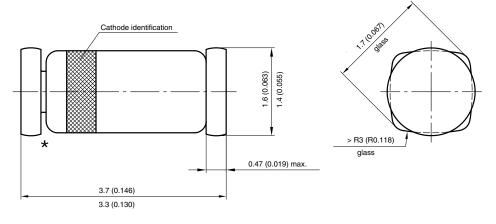
Fig. 2 - Forward Current vs. Forward Voltage



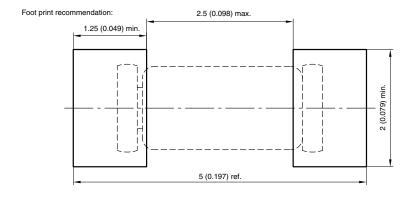
BAQ133, BAQ134, BAQ135

Vishay Semiconductors

PACKAGE DIMENSIONS in millimeters (inches): QuadroMELF (SOD-80)



★ The gap between plug and glass can be either on cathode or anode side



Created - Date: 03.November.2003 Rev. 11 - Date: 07.June 2006 Document no.:6.560-5006.01-4 96 12071



Vishay

Disclaimer

ALL PRODUCT, PRODUCT SPECIFICATIONS AND DATA ARE SUBJECT TO CHANGE WITHOUT NOTICE TO IMPROVE RELIABILITY, FUNCTION OR DESIGN OR OTHERWISE.

Vishay Intertechnology, Inc., its affiliates, agents, and employees, and all persons acting on its or their behalf (collectively, "Vishay"), disclaim any and all liability for any errors, inaccuracies or incompleteness contained in any datasheet or in any other disclosure relating to any product.

Vishay makes no warranty, representation or guarantee regarding the suitability of the products for any particular purpose or the continuing production of any product. To the maximum extent permitted by applicable law, Vishay disclaims (i) any and all liability arising out of the application or use of any product, (ii) any and all liability, including without limitation special, consequential or incidental damages, and (iii) any and all implied warranties, including warranties of fitness for particular purpose, non-infringement and merchantability.

Statements regarding the suitability of products for certain types of applications are based on Vishay's knowledge of typical requirements that are often placed on Vishay products in generic applications. Such statements are not binding statements about the suitability of products for a particular application. It is the customer's responsibility to validate that a particular product with the properties described in the product specification is suitable for use in a particular application. Parameters provided in datasheets and / or specifications may vary in different applications and performance may vary over time. All operating parameters, including typical parameters, must be validated for each customer application by the customer's technical experts. Product specifications do not expand or otherwise modify Vishay's terms and conditions of purchase, including but not limited to the warranty expressed therein.

Hyperlinks included in this datasheet may direct users to third-party websites. These links are provided as a convenience and for informational purposes only. Inclusion of these hyperlinks does not constitute an endorsement or an approval by Vishay of any of the products, services or opinions of the corporation, organization or individual associated with the third-party website. Vishay disclaims any and all liability and bears no responsibility for the accuracy, legality or content of the third-party website or for that of subsequent links.

Except as expressly indicated in writing, Vishay products are not designed for use in medical, life-saving, or life-sustaining applications or for any other application in which the failure of the Vishay product could result in personal injury or death. Customers using or selling Vishay products not expressly indicated for use in such applications do so at their own risk. Please contact authorized Vishay personnel to obtain written terms and conditions regarding products designed for such applications.

No license, express or implied, by estoppel or otherwise, to any intellectual property rights is granted by this document or by any conduct of Vishay. Product names and markings noted herein may be trademarks of their respective owners.