



NO: VS-050 DATE: April 2015 PRODUCT: TYPE: Legacy Vision Sensors Discontinuation Notice

Older Vision Sensors to be Discontinued February 2016 F150, F160, F210, F250, F270, series, F500-UM3, and Battery 3Z49-BAT1

Last Order Date: February 2016

Note: Date is subject to change based on raw materials and components availability at the factory.

Product Discontinuation Vision Sesnor Model F160 Series

Model F210 Series Model F150 Series

High Performance Vision Sensor Model F250 Series Model F270 Series Application Software Model F500-UM3 Series



Recommended Replacement

Vision System

Model FZ Series Or No recommended replacement Model FZ Series Model FZ Series Or No recommended replacement

Vision System Model FH Series Model FH Series

No recommended replacement

Battery Model 3Z49-BAT1

No recommended replacement

Caution on Applying Recommended Replacements

Please replace a whole vision system, because the Camera, the Camera Cable, the Monitor and the Monitor Cable, etc. cannot be used with the replacement Controller.

Affected Parts

Product discontinuation	Recommended replacement			
F160-C10V2	FZ5-L350			
F160-C10E-2	FZ5-L350			
F160-C15E-2	FZ5-L355			
F160-C10CP	FZ5-L350			
F160-C10CF	FZ5-L350			
F160-S2	FZ-S			
F160-SLC20	FZ-SQ050F			
F160-SLC50	FZ-SQ050F			
F160-KP 2M	No recommended replacement			
F160-KP 5M	No recommended replacement			
F160-N256S	No recommended replacement			
F160-DU	FZ-DU			
F160-PCB2	No recommended replacement			
F160-PCBE-2	No recommended replacement			

Product discontinuation	Recommended replacement				
F160-VKP 2M	No recommended replacement				
F160-VKP 5M	No recommended replacement				
F160-VKP 10M	No recommended replacement				
F160-VKP 15M	No recommended replacement				
F160-VKP 20M	No recommended replacement				
F160-VP 2M	FZ-VP 2M				
F160-VP 5M	FZ-VP 5M				
F160-VSR3 3M	No recommended replacement				
F160-VSR3 5M	No recommended replacement				
F160-VSR3 10M	No recommended replacement				
F160-VSR3 15M	No recommended replacement				
F160-VSR3 20M	No recommended replacement				
F160-VSR3 25M	No recommended replacement				
F160-VSR3 30M	No recommended replacement				
F160-VSR3 35M	No recommended replacement				
F160-VSR3 40M	No recommended replacement				
F160-VSR4 3M	No recommended replacement				
F160-VSR4 5M	No recommended replacement				
F160-VSR4 10M	No recommended replacement				
F160-VSR4 15M	No recommended replacement				
F160-VSR4 20M	No recommended replacement				
F210-C15	FZ5-L355				
F210-C10	FZ5-L350				
F250-C10	FH-1050-10				
F250-C50	FH-1050-10				
F250-C55	FH-1050-10				
F270-C10					
F270-C10	FH-3050-10 FH-3050-10				
F500-UM3M	No recommended replacement				
F500-UM3ME	No recommended replacement				
F500-UM3F	No recommended replacement				
F500-UM3FE	No recommended replacement				
F150-M05L	FZ-M08				
F150-S1A	FZ-S				
F150-SLC20	FZ-SQ050F				
F150-SLC50	FZ-SQ050F				
F150-SL20A	FZ-SQ050F				
F150-SL50A	FZ-SQ050F				
F150-KP 2M	No recommended replacement				
F150-KP 5M	No recommended replacement				
F150-KP 10M	No recommended replacement				
F150-KP 15M	No recommended replacement				
F150-KP 20M	No recommended replacement				
F150-VS 3M	FZ-VS3 3M				
F150-VS 4.5M	No recommended replacement				
F150-VS 5M	FZ-VS3 5M				
F150-VS 10M	FZ-VS3 10M				
F150-VS 15M	FZ-VS4 15M				
F150-VS 20M	No recommended replacement				
F150-VS 25M	No recommended replacement				
F150-VS 30M	No recommended replacement				
F150-VS 35M	No recommended replacement				
F150-VS 40M	No recommended replacement				
F150-VSLB 5M	FZ-VSLB3 5M				
F150-VSLB 10M	FZ-VSLB3 10M				

Product discontinuation	Recommended replacement			
F150-VSLB 15M	No recommended replacement			
F150-VSLB 20M	No recommended replacement			
F150-VSB-J 2M	No recommended replacement			
F150-VSB-J 5M	No recommended replacement			
F150-VSB-J 10M	No recommended replacement			
F150-VSB 3M	FZ-VSB3 3M			
F150-VSB 5M	FZ-VSB3 5M			
F150-VSB 10M	FZ-VSB3 10M			
F150-VSB 15M	No recommended replacement			
F150-VSB 20M	No recommended replacement			
F150-VM 2M	FZ-VM 2M			
F150-VM 5M	FZ-VM 5M			
F150-VM 10M	No recommended replacement			
F150-VM 15M	No recommended replacement			
F150-VM 20M	No recommended replacement			
F150-VM 25M	No recommended replacement			
F150-VM 30M	No recommended replacement			
F150-LTC50	No recommended replacement			
F150-LTC50L	No recommended replacement			
F150-LTC20	No recommended replacement			
F150-LTC20L	No recommended replacement			
F150-LT10	No recommended replacement			
F150-LT10A	No recommended replacement			
F150-LT20A	No recommended replacement			
F150-LT50A	No recommended replacement			
F150-LE20	No recommended replacement			
F150-LE50	No recommended replacement			
F150-L2	No recommended replacement			
3Z49-BAT1	No recommended replacement			

See the following tables for details of the differences.

Detail of Differences

Body Color

	scontinuation F160-C□□	Recommended replacement Model FZ5-L35□
Model F160-CDD	Model F210-CDD	

Product discontinuation	Recommended replacement
Model F250-CDD / F270-CDD	Model FH-1050-10 / FH-3050-10

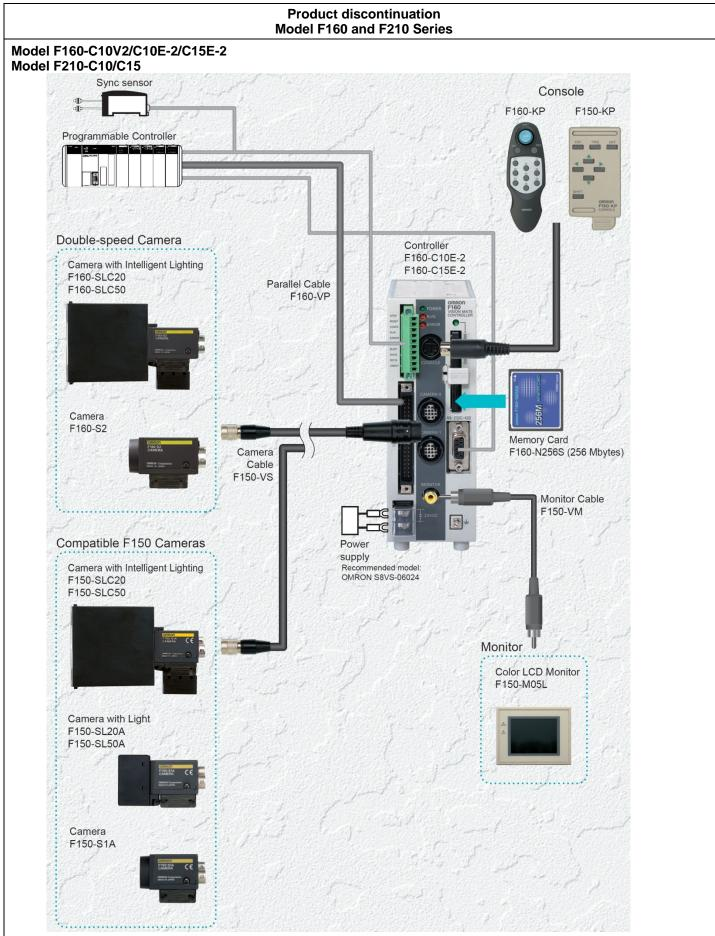
Product discontinuation	Recommended replacement
Model F160-S2 / F150-S1A	Model FZ-S
	- HIEL

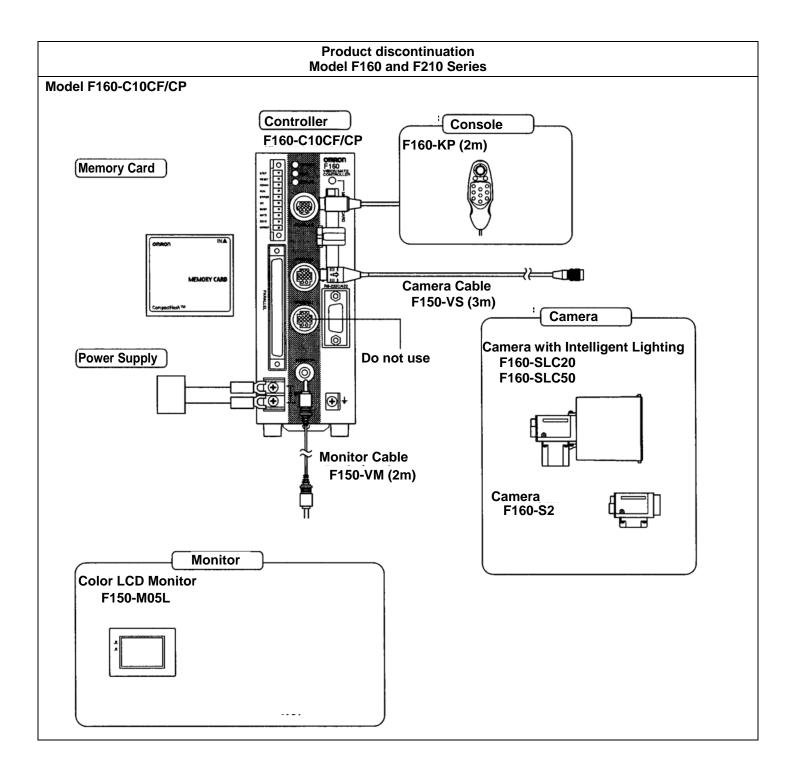
Product discontinuation	Recommended replacement
Model F150-M05L	Model FZ-M08

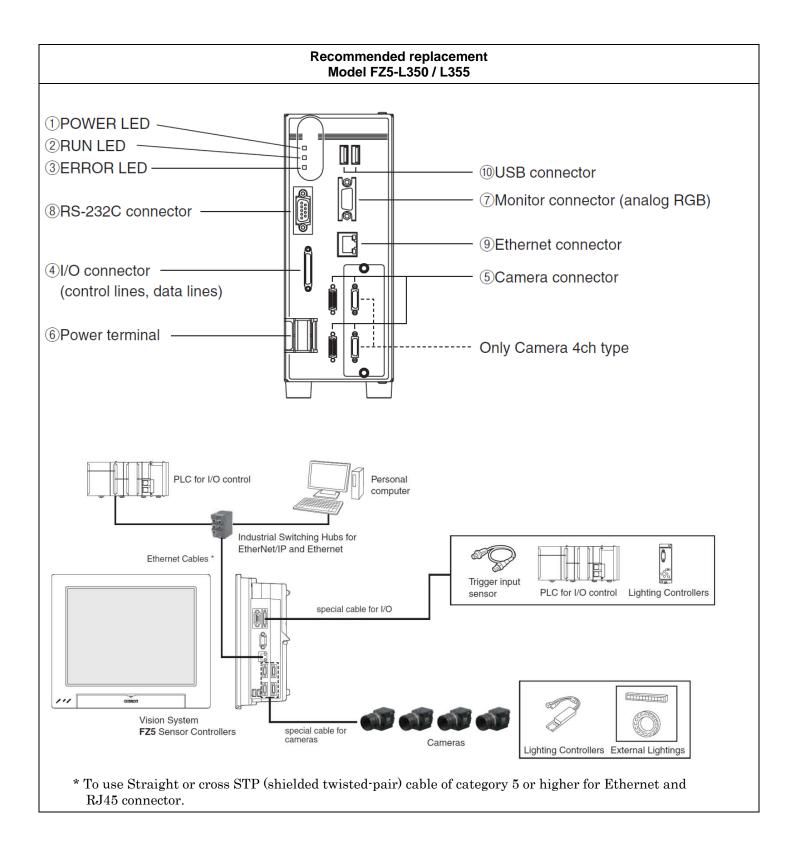
	discontinuation 60-KP / F150-KP	Recommended replacement No recommended replacement
Model F160-KP	Model F150-KP	

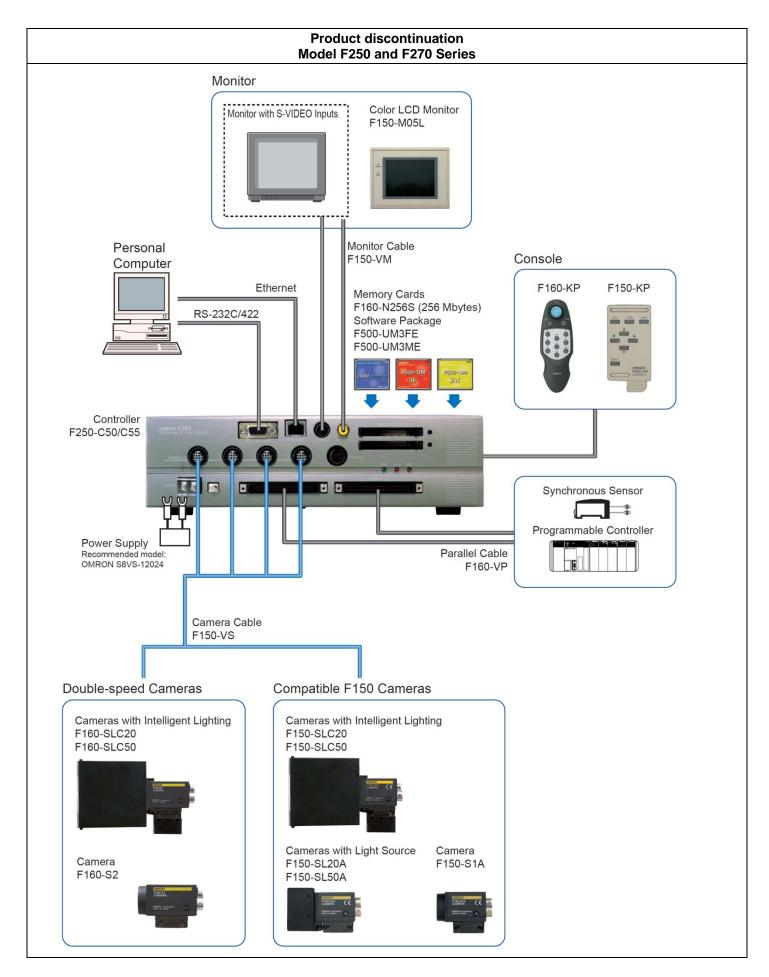
	continuation Model F160-SLCDD	Recommended replacement Model FZ-SQ050F
Model F150-SLODA	Model F150-SLCOO F160-SLCOO	

Wiring Diagrams



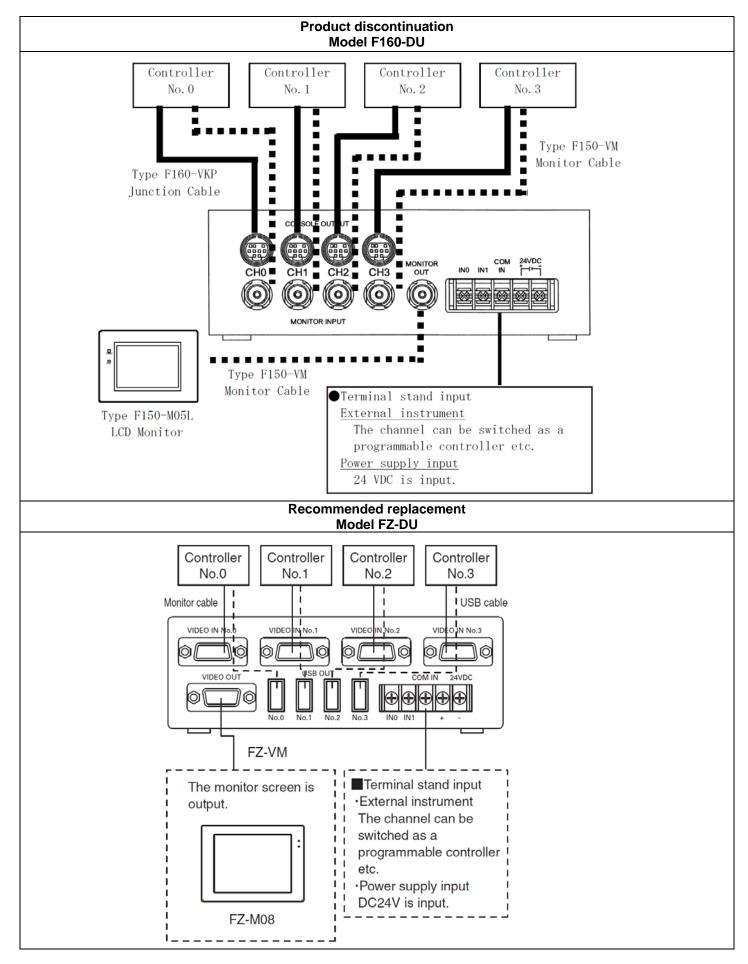






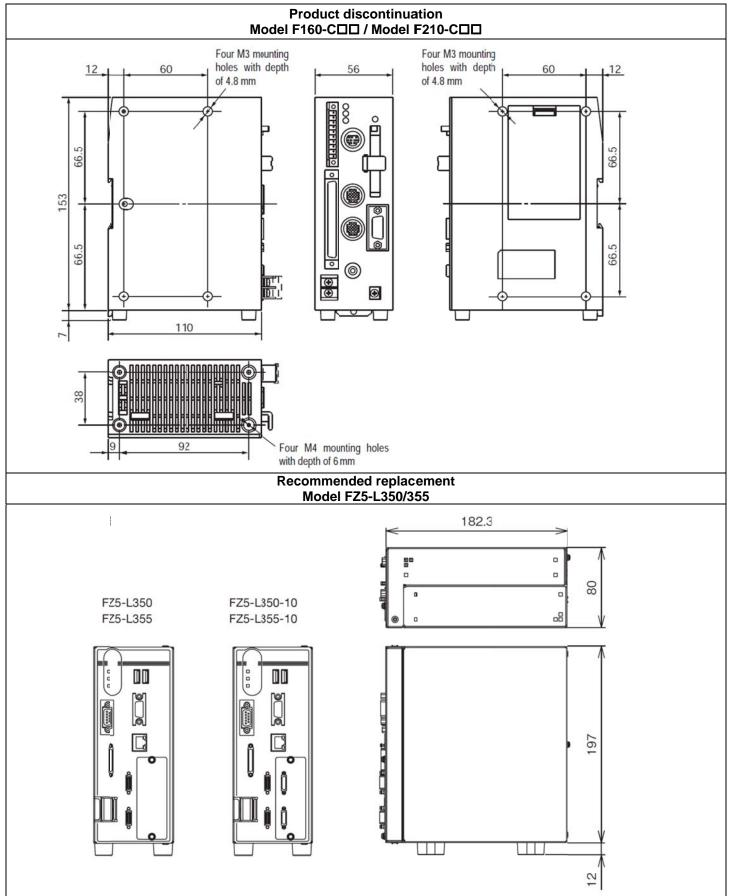
Recommended replacement Model FH-1050-10/FH-3050-10 Connector name Description SD memory card installation connector A Install the SD memory card. Do not plug or unplug the SD memory card during measurement operation. Otherwise measurement time may be affected or data may be destroyed. EtherNet connector Connect an EtherNet device. В В Camera 2ch type Camera 4ch / 8ch type ECAT Upper port : Ethernet port Lower port : Ethernet port and EtherNet/IP port are Ethernet port and EtherNet/IP port are sharing use. sharing use. USB connector С Connect a USB device. Do not plug or unplug it during measurement. Measurement time might be affected otherwise. D RS-232C connector Connect an external device such as a PLC. Е DVI-I connector Connect a monitor. F F I/O(Parallel) connector(control lines, data lines) Connect the controller to external devices such as a sync sensor and PLC. EtherCAT address setup volume G Used to set a station address (00 to 99) as an EtherCAT communication device. Н EtherCAT communication connector (IN) Connect the opposed EtherCAT device. Т EtherCAT communication connector (OUT) Connect the opposed EtherCAT device. J Encoder connector Connect an encoder Camera connector No. is consistent with Camera Image Input No. of Sensor Κ Camera connector controller software. Check and connect them. Connect a DC power supply. Wire the FH Sensor Controller independently on other devices. L Power supply terminal connector Wire the ground line. Be sure to ground the FH Sensor Controller alone. Perform wiring using the attached terminal block connector as referring to the description of wiring that connector, Sysmac Studio Standard Edition Machine Automation Vision Edition Controller NJ series EtherCAT junction slaves Vision System EtherCAT Cables *1 Lighting Controllers External Lightings FH Sensor Controllers special cable for cameras Ethernet Cables *2 Cameras 0 Incremental rotary encoder special cable 00 DO 0 special cable for LCD Monitor and Another slave **DVI-I** -RGB Conversion Connector (With built-in EtherCAT slave function) EtherCAT Cables *1 special cable for I/O LCD Monitor Ô Trigger input sensor PLC for I/O control Lighting Controllers

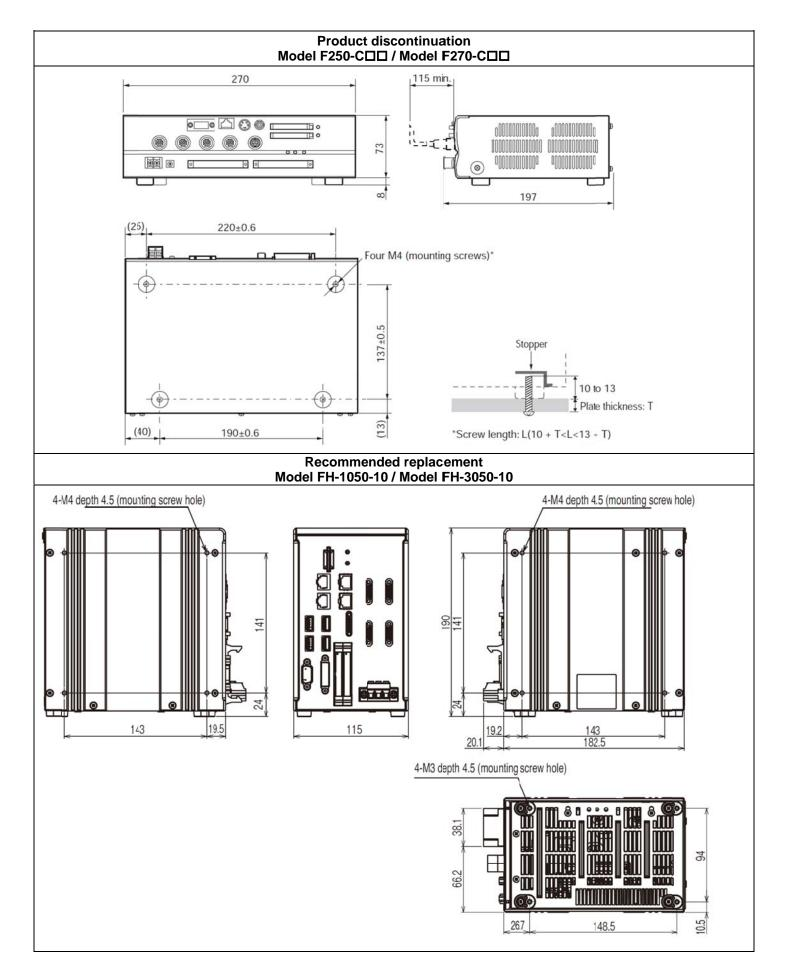
- *1. To use STP (shielded twisted-pair) cable of category 5 or higher with double shielding (braiding and aluminum foil tape) for EtherCAT and RJ45 connector.
- *2. To use STP (shielded twisted-pair) cable of category 5 or higher for Ethernet and RJ45 connector.



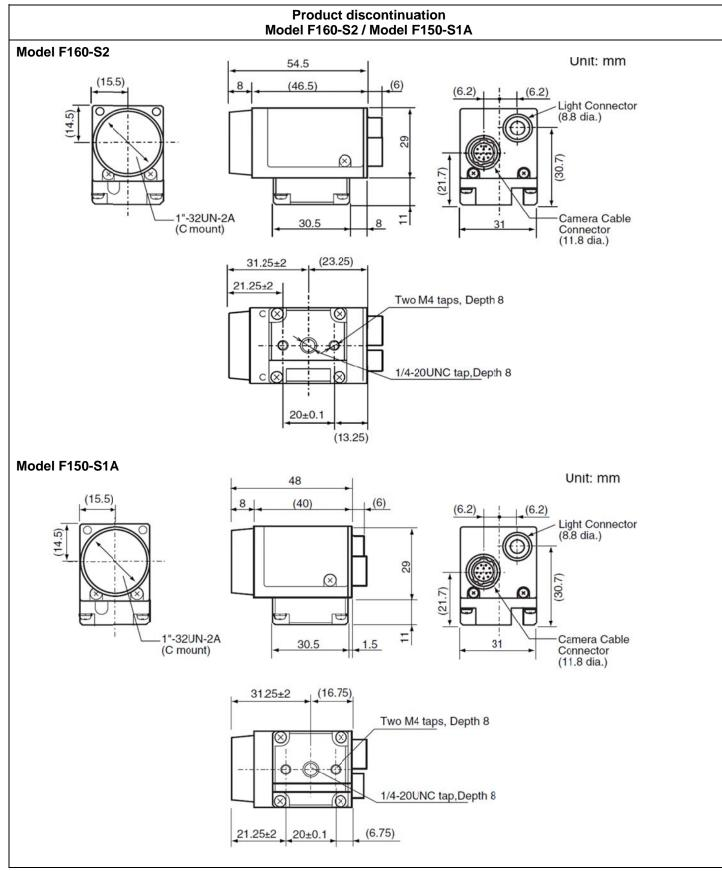
Dimensions

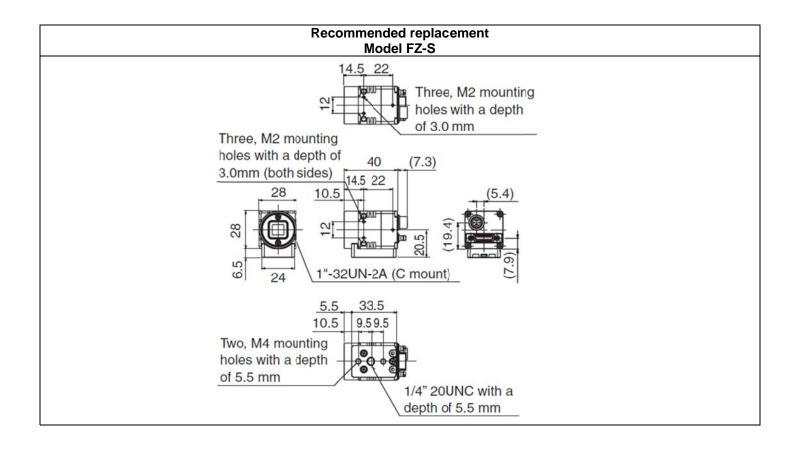
Controllers

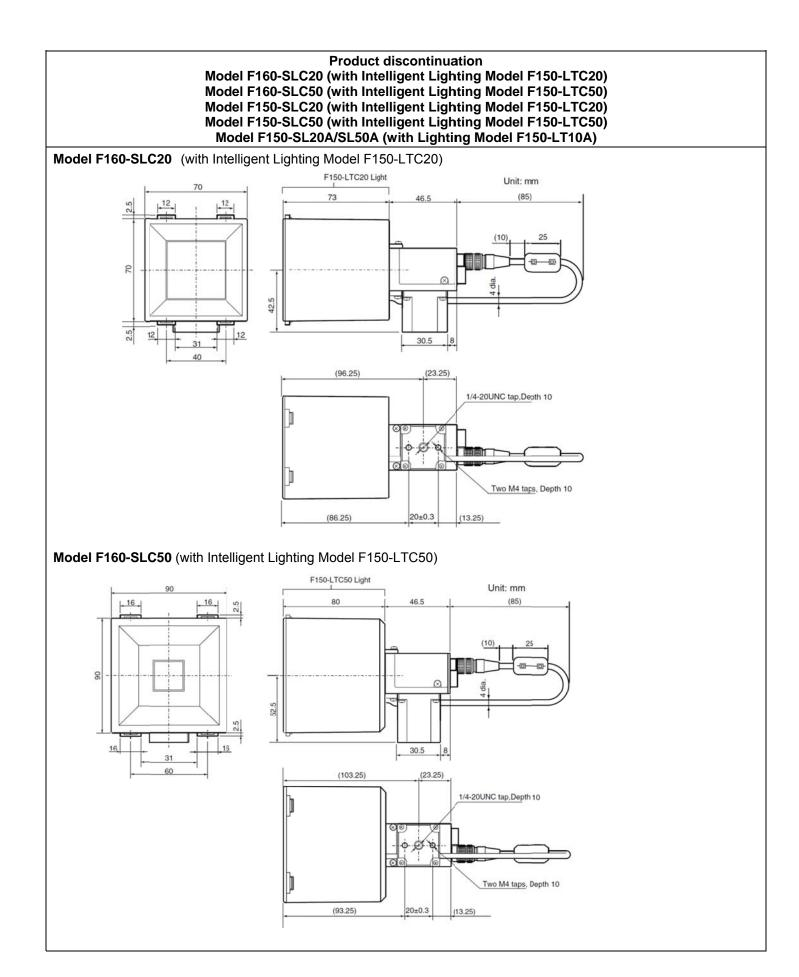


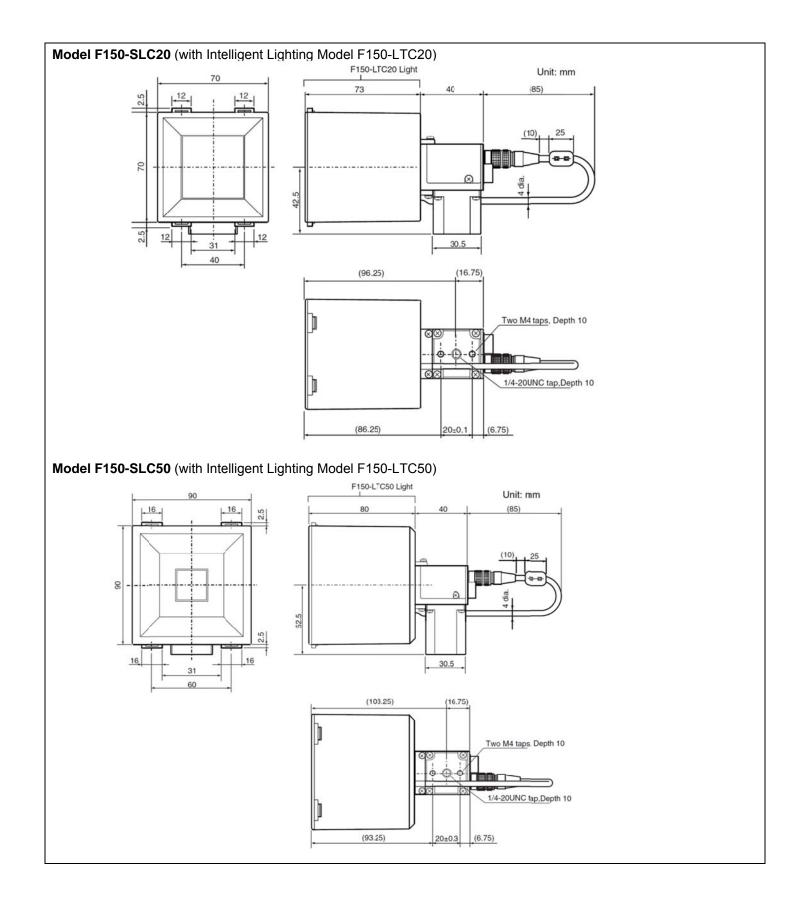


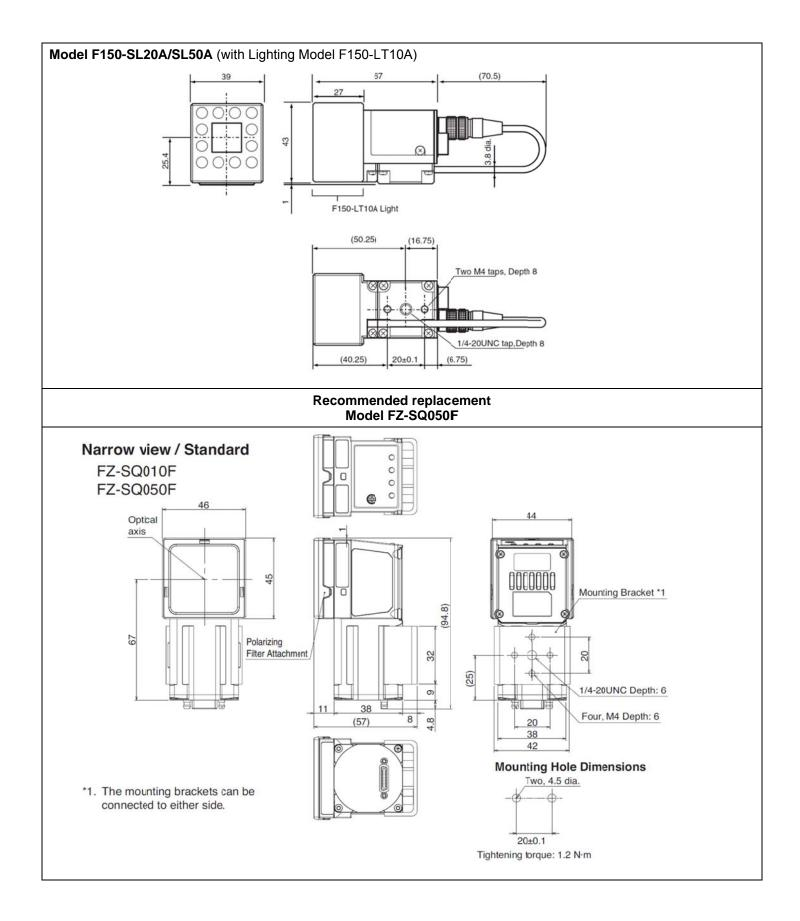
Cameras

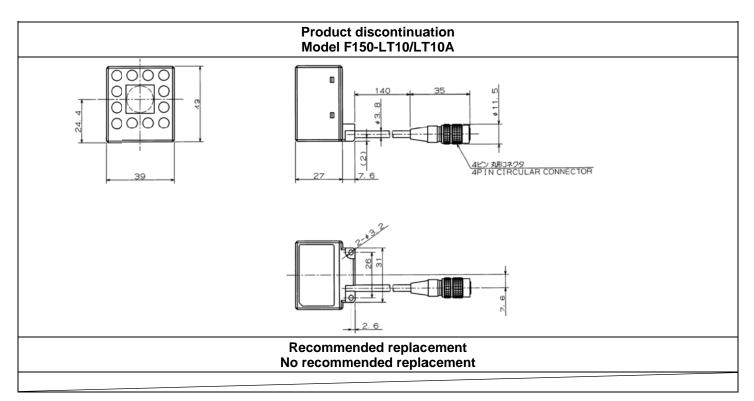


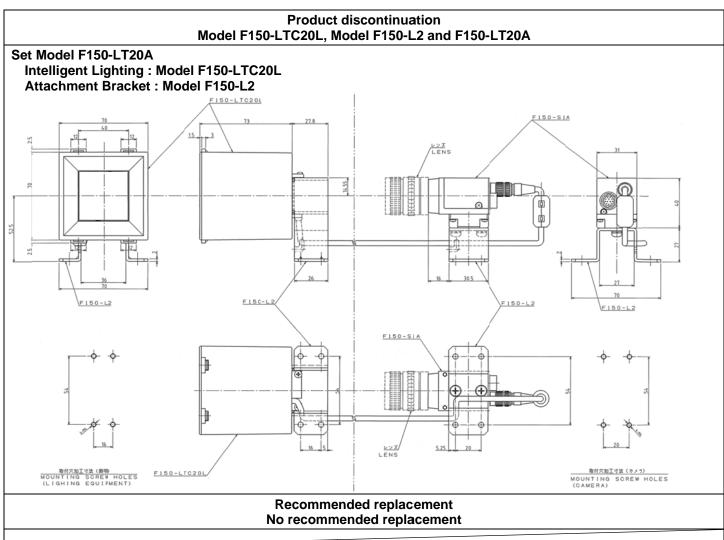


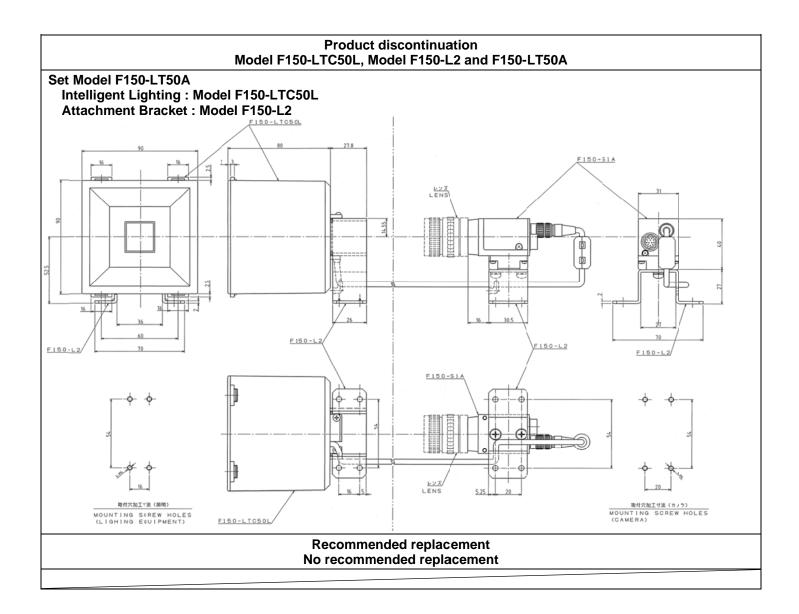


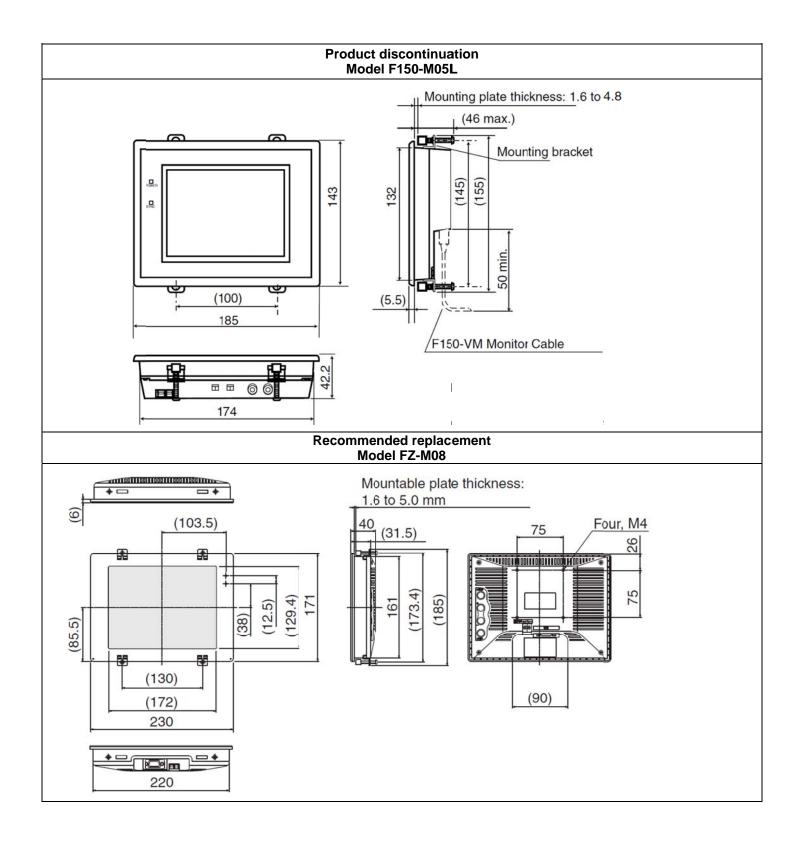




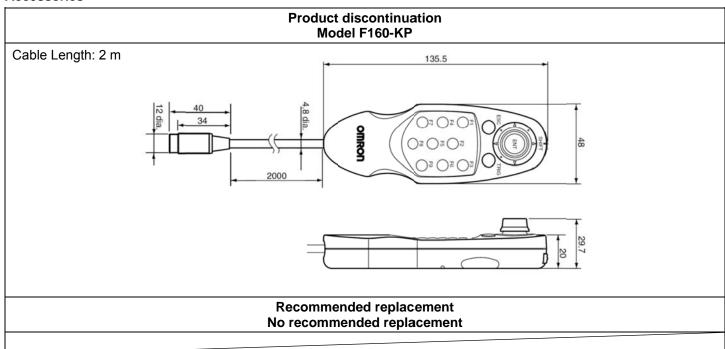


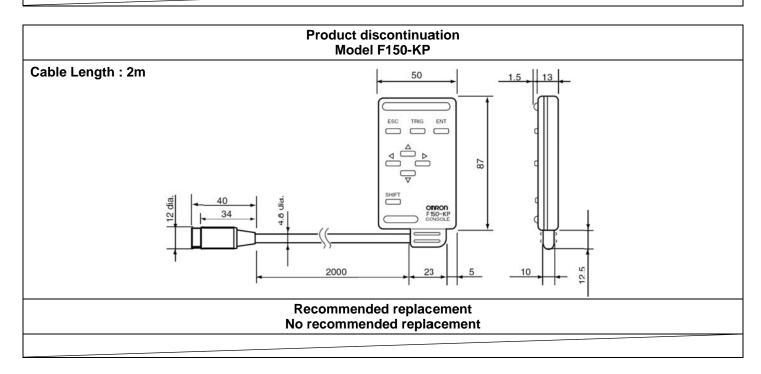


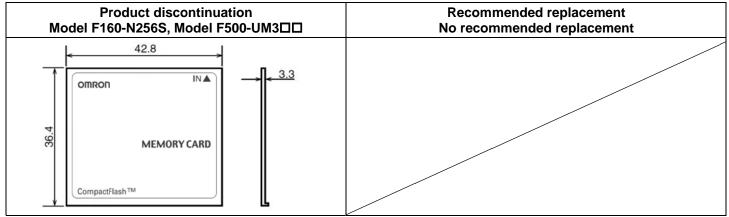


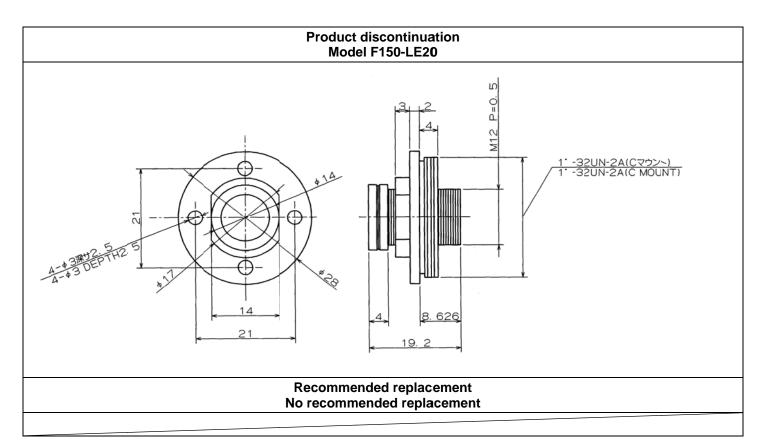


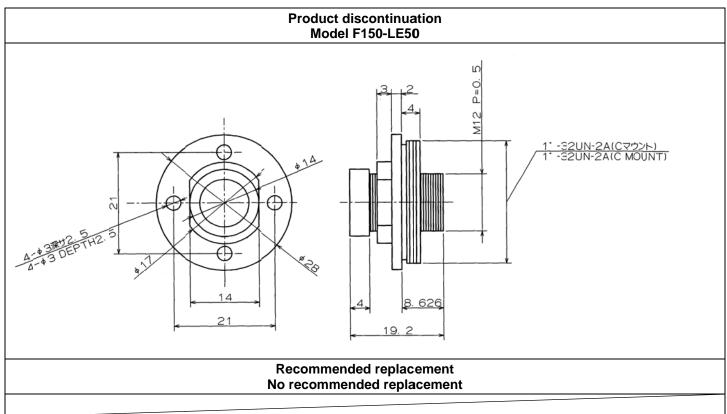
Accessories

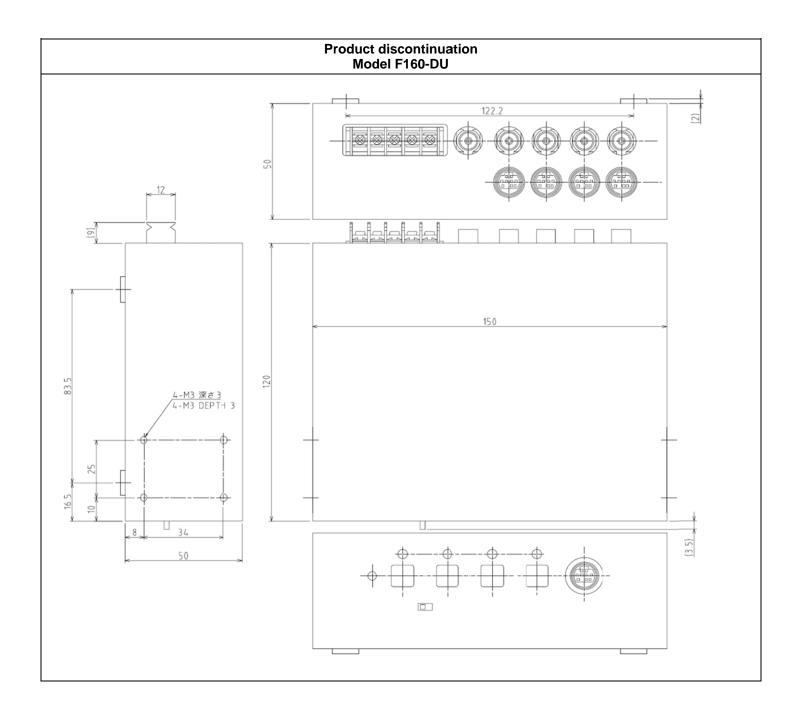


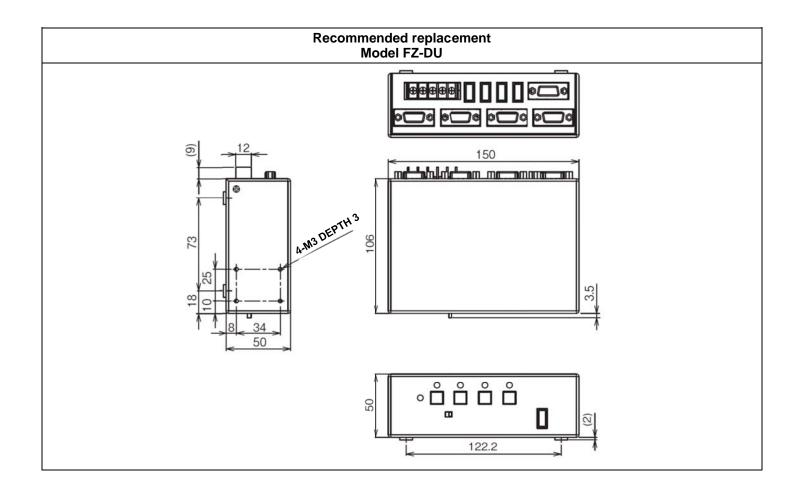




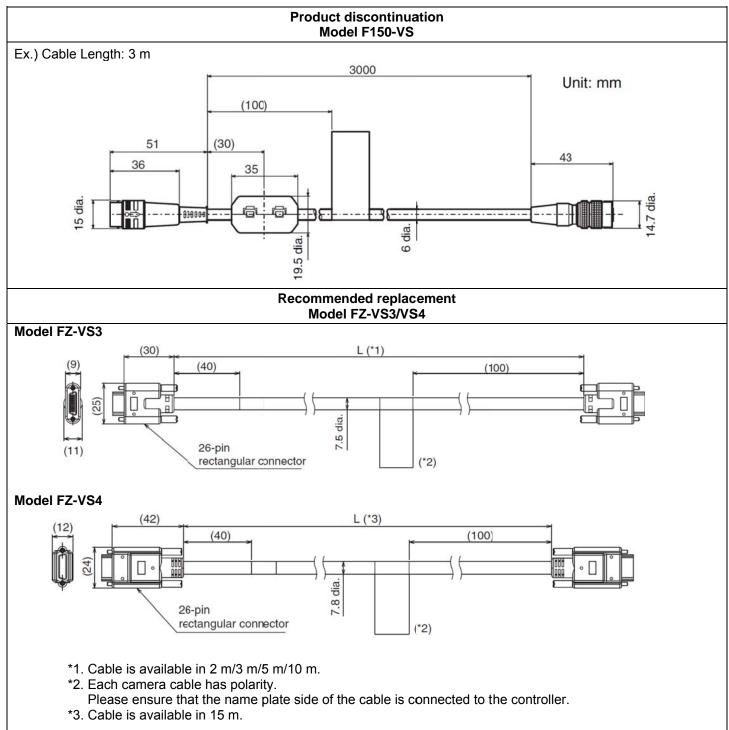


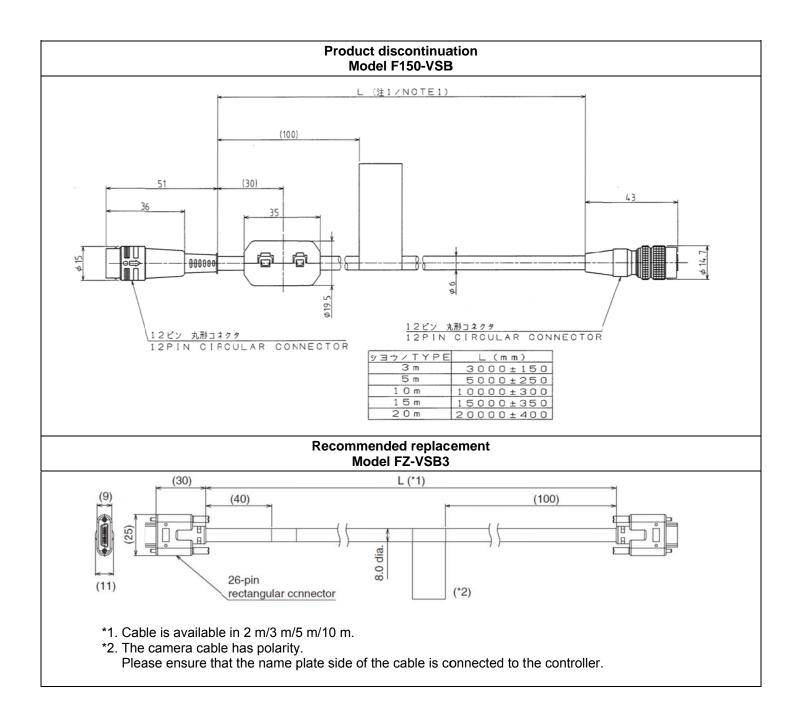


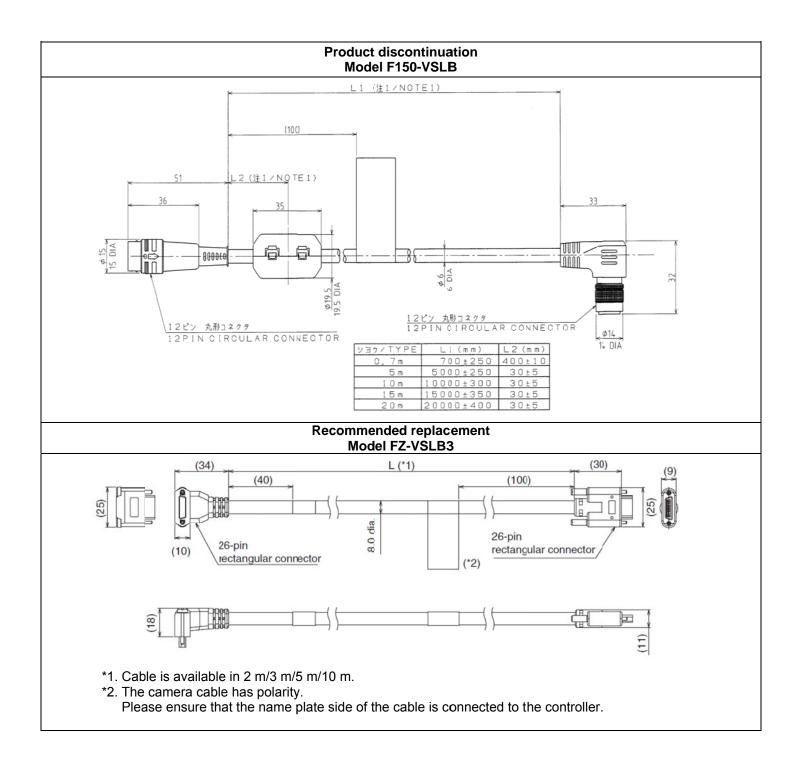


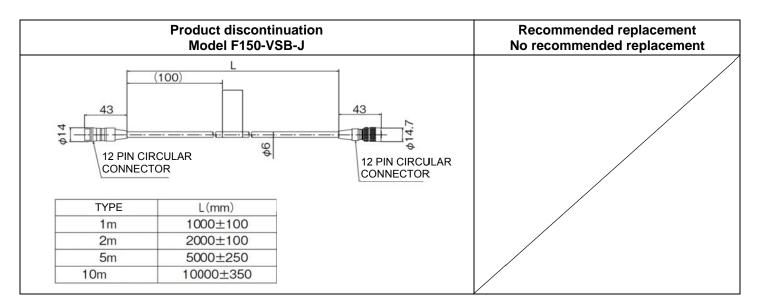


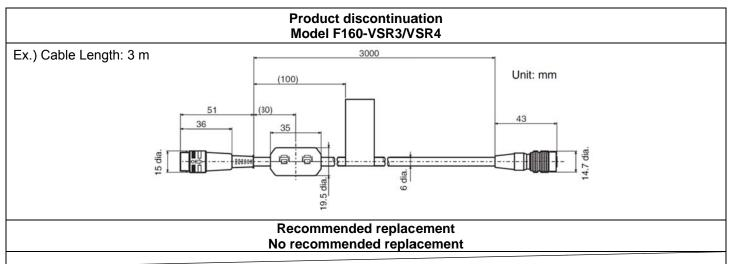
Cables

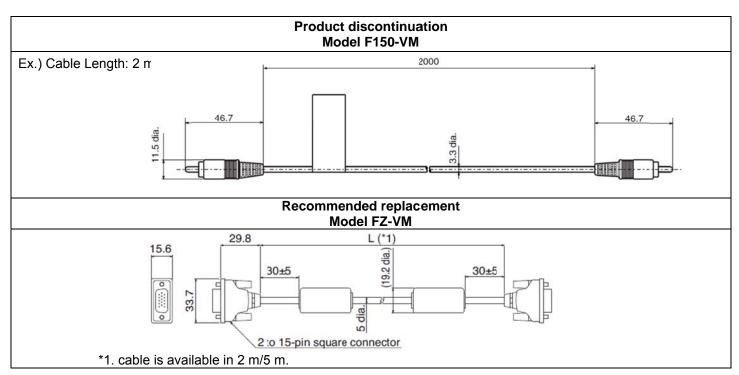


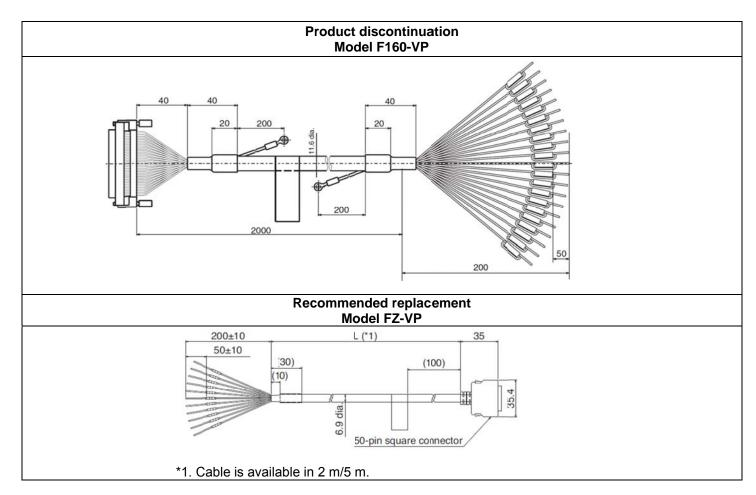


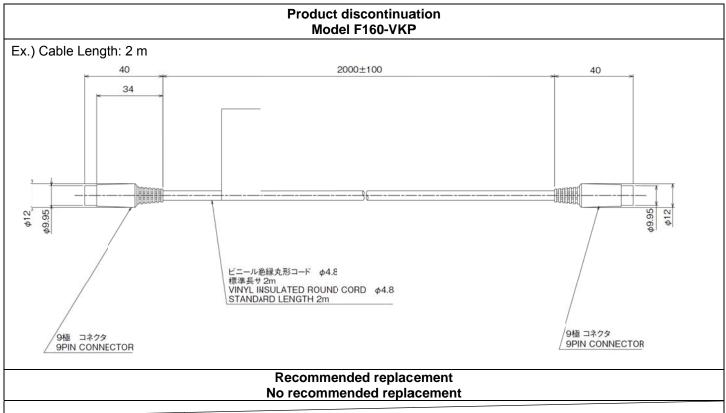




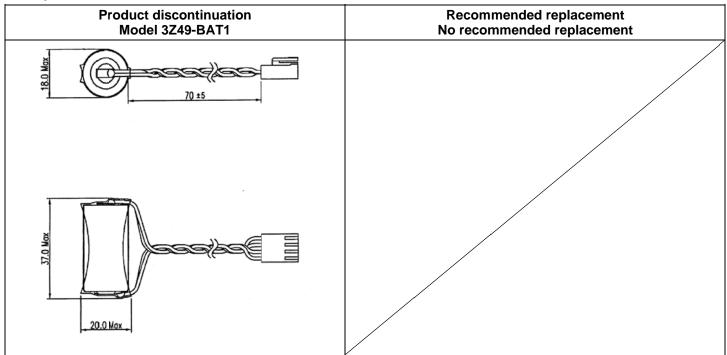








Battery



Characteristics

1. Controller

(1) Model F160-CDD and F210-CDD

	Item			Product discontinuation F160-C□□ and F210-C□		Recommended replacement Model FZ5-L35□
I/O type	NPN F160-C10V2 (Japanese Menu) F160-C10E-2 (English Menu)		F210-C10 F210-C10 F210-C10 F160-C10CP (For Drug)		FZ5-L350	
	PNP	F160-C1 (English l		F210-C15	-	FZ5-L355
Settings		Conversat ional Menu Mode Expert Menu Mode Installing measurement items using application software, and combining and setting measurement items by menu operations		Character Verification I Menu	Create series of processing steps by editing the flowchart (Help messages provided).	
Connectable cameras		F150-S1A/SL20A/SL50A/SLC20/SLC50			F160-SLC50、 F160-S2	Can be connected to FZ-S series. (Can- not be connected to FH-S series. When connecting 5 million-pixel cameras, up to two cameras can be connected.)
No. of	Cameras	1	2	2	1	2
Menu	language	Japanese o	r English	(Can be switched.)	Japanese Only	Japanese, English, Chinese (switchable)
Proce: resolu		512 (H) X 4	84 (V)		When connected to a 300,000- pixel camera: 640 (H) × 480 (V)	
Numbe	er of scenes	32 (Expansion possible using Memory Cards.)				128
Image storage function		Maximum of 35 images stored				When connected to a 300,000- pixel camera Connected to 2 cameras Monochrome Camera: 126
Opera	ition	Console F160-KP, F150-KP Console F160-KP				Mouse or similar device
Memo	ory card I/F	1 slot			Not supported.	
Monitor I/F		1 channel (Color/Monochrome)			Analog RGB video output, 1 channel (Resolution: XGA 1,024 × 768 dots)	
Serial co	mmunications	RS-232C/422A: 1 channel Not supported.			RS-232: 1 channel	
USB I	JSB I/F Not supported.				2 channels (supports USB1.1/2.0)	
	EtherNet Not supported.			Ethernet 1000BASE-T/ 100BASE-TX/ 10BASE-T		
	EtherNet/IP Not supported.		Ethernet port baud rate: 100 Mbps (100Base-TX)			
Paralle	Parallel I/O 13 inputs and 22 outputs			11 inputs and 26 outputs		
Power s	upply voltage	20.4 to 26.4 VDC				
		Approx. 1.6 A (when two F160-SLC50 Cameras are connected)			When connected to a 300,000-pixel camera 2.6 A max.	
Ambient temperatureOperating: 0° to 50°C Storage: -25° to 65°C (with no icing or condensation)			Operating: 0° to 45°C, 0° to 50°C Storage: -20° to 65°C (with no icing or condensation)			
Ambie	nt humidity	Operating a	nd storag	e: 35% to 85% RH (with no	condensation)	
Weigh	nt	Approx. 570) g (Contr	oller only)		Approx. 1.8 kg

(2) Model F250-CDD and F270-CDD

(-)	Item		roduct disconti	nuation	Recommer	nded replacement	
I/O	NPN	F250-C10 F250-C50 F270-C10		Standard (2 core) High-speed (4 core)			
type	PNP	_	F250-C55	F270-C15	FH-1050-10	FH-3050-10	
	Nonstop adjustment	Yes	No	Yes	Yes		
	One-line high-speed	No	No	Yes	Yes		
	Random trigger	No	No	Yes	Yes		
Conne Camei		F150-S1A/SL20A/SL50A/SLC20/SLC50, F160-S2/SLC20/SLC50, etc.			Can be connected to all cameras. (FZ-S series/FH-S series)		
No. of	Cameras	4			4		
Proces resolut		512 (H) × 4	84 (V)		When connected to a 640 (H) × 480 (V)	When connected to a 300,000-pixel camera: 640 (H) × 480 (V)	
No. of	scenes	32 (Expansio	on possible using	Memory Cards.)	128		
Image functio	storage n	Maximum o	f 35 images sto	ored	When connected to for (FZ-S/FH-S) (Monoch	our 300,000-pixel camera nrome): 68	
Opera	tion	Console F1	60-KP, F150-K	P	Mouse or similar devi	ice	
Settings		Installing measurement items using application software, and combining and setting measurement items by menu operations			Create series of processing steps by editing the flowchart (Help messages provided).		
Menu	language	Japanese or English (Can be switched.)			Japanese, English, Chinese, German, French, Italian Spanish, and Korean (switchable)		
Trend monitor		Supported			Supported		
CF card slots		2 slots			Not supported		
SD card slots		Not supported			SDHC card of Class4 recommended.	or higher rating is	
USB interface		Not supported			4 channels (supports	USB 1.1 and 2.0)	
Monitor interface		Composite video output: 1 channel, S- VIDEO output: 1 channel			DVI-I(Single Link) out	tput IF × 1ch	
EtherNe	t communications	10Base-T: 1 channel			No-protocol (TCP/UD	P) 1000BASE-T 2 port	
EtherNet	/IP communications	Not supported			Ethernet port baud rate:	1 Gbps (1000 BASE-T)	
EtherCA	T communications	Not supported			EtherCAT protocol (1	00BASE-TX)	
Serial c	communications	RS-232C/422A: 1 channel			RS-232C: 1 channel		
Parallel I/O		21 inputs and 46 outputs			(In the 2-line random 17 inputs and 37 outp (In the 5-line to 8-line 19 inputs and 34 outp	outs e random trigger mode)	
Strobe	e interface	4 channels (included in parallel outputs)			4 channels (included in parallel outputs)		
Encod	Encoder interface Not supported		RS422-A line driver level. Phase A/B: single-phase 4MHz (multiplying phase difference of 1MHz by 4 times), Phase Z: 1MHz				
	Connectable F150-S1A/SL20A/SL50A/SLC20/SLC50, Cameras F160-S2/SLC20/SLC50, etc.		Can be connected to all cameras. (FZ-S series/FH-S series)				
Power	supply voltage	20.4 to 26.4	VDC				
Currer consu	nt mption	Approx. 3.7 / (when four F		neras connected)	Connected to 4 cameras FH-1050-10: 4.3 A max.	s FH-3050-10 : 4.8 A max.	
Ambie	nt temperature	Operating: Storage: -2 (with no icir		ion)	Operating: 0° to 50°C, Storage: −20° to 65°C (with no icing or condensation)		
Ambie	nt humidity	Operating a	nd storage: 35°	% to 85% RH (with	n no condensation)		
Weigh	t	Approx. 3.1	kg		Approx. 3.4 kg		

2. Camera, Lighting and Lens (1) Camera only

Item	Product di	iscontinuation	Recommended replacement
Model	F160-S2 F150-S1A		FZ-S
Color/Monochrome	Monochrome		Monochrome
Current consumption	Approx. 1.7W Max.	Approx. 1.2W Max.	Approx. 2.4W Max.
Vibration resistance	10 to 150 Hz, one-side a 10 times for 8 minutes for	amplitude 0.35mm (Max. ad or each three directions	cceleration 50m/s ²)
Shock resistance	150m/s ² : 3 times each i	n 6 directions	
Ambient temperature	Operating: 0 to 50°C Sto	orage: −25° to 65°C (with n	o icing or condensation)
Ambient humidity	Operating and storage: 3	35% to 85% RH (with no co	ondensation)
Materials	Cover: Galvanized steel sheet metal Case: Die-cast aluminum alloy Camera mounting base: Fiber-reinforced plastic (black)		Case (Front and Rear): Aluminum Camera mounting base: PC / ABS
Picture element	1/3-inch interline CCD (r	eading all pixels)	
Effective pixels	659(H) × 494(V)		
Synchronization	External sync. via horizo	ontal sync signal	Internal sync.
Shutter speed (Electronic shutter)	1/120,1/200,1/500, 1/1000,1/2000,1/4000, 1/8000,1/20000s	1/100,1/500,1/2000, 1/10000s	Select shutter speeds from 1/10 to 1/50000s
Partial function	Supported Not supported		Supported
Lens mounting	C mount		
Weight	Approx. 85g Approx. 80g		Approx. 55g

(2) Cameras with Intelligent Lighting

	Item			Product dis	continuation			Recommended replacement
Set N	lodel	F150 -SL20A	F150 -SL50A	F150 -SLC20	F150 -SLC50	F160 -SLC20	F160 -SLC50	FZ-SQ050F
С	amera Model	F150-S1A F160-S2			-			
Image 1/3-inch interline			nterline CCI	D (reading a	ll pixels)			CMOS color image elements (1/3- inch equivalent)
	Color/Monochrome	Monochro	me					Color
	Effective pixels	659 (H) X	484 (V)					752 (H) X 480 (V)
	Synchronization	External s	ync. via ho	rizontal sync	: signal			Internal Sync.
Shutter speed (Electronic shutter)		1/100,1/500,1/2000,1/10000s			1/120,1/200,1/500, 1/1000,1/2000, 1/4000,1/8000, 1/20000s		1/250 to 1/32,258s	
	Partial function	Not suppo	orted			Supported	ł	Supported
	Materials	Case: Die	-cast alumi	eel sheet me num alloy se: Fiber-rei		stic (black)	-	PBT, PC, SUS
Li	ghting Model	F150-	LT10A	F150 -LTC20	F150 -LTC50	F150 -LTC20	F150 -LTC50	-
Light source		(Peak e	LED emission h: 680 nm)	Red and green LED combination (Peak emission wavelengths: 660 nm and 570 nm)			White LED	
	Light emission method	Pulse emission (synchronized with the camera shutter)						
	Materials		Case: ABS Transparent cover: PC					-
Le	ens Model	F150 -LE20	F150 -LE50	F150 -LE20	F150 -LE50	F150 -LE20	F150 -LE50	_
	Method				Fixed for	al point, fix	ed iris	
	Brightness	F2.8					-	
	Focal length	13mm	6.1mm	13mm	6.1mm	13mm	6.1mm	Adjustable focus
Mour	nting distance	61 to 71mm	66 to 76mm	15 to 25mm	16.5 to 26.5mm	15 to 25mm	16.5 to 26.5mm	56 to 215mm
Field	of vision	20mm X 20mm	50mm X 50mm	20mm X 20mm	50mm X 50mm	20mm X 20mm	50mm X 50mm	13 X 8.2 to 53 X 33mm
Vibra resis	ition tance	10 to 150Hz, one-side amplitude 0.35mm (Max. acceleration 50m/s ²) 10 times for 8 minutes for each three directions					2)	
Shoc	k resistance	150m/s ² :	3 times ead	ch in 6 direct	tions			
Ambient temperature Operating: 0° to Storage: -25° to (with no icing n		25° to +60°			Operating: 0° to 50°C Storage: -20° to +65°C (with no icing nor no condensation)			
Ambi	ient humidity	Operating	and storag	je: 35% to 8	5% RH (no (condensatio	on)	
Curre consi	ent umption	1.4W Max	ζ.	2.4W Max.		3.4W Max.	4.4W Max.	Approx. 1.3W Max.
Weig	ht	Approx. 135g	Approx. 135g	Approx. 280g	Approx. 370g	Approx. 285g	Approx. 375g	Approx. 150g
Mour	nting Bracket	PBT (blac	k)	Fiber-reinforced plastic (black)			PBT, brass, sponge rubber (EPDM)	
Polarizing Filter		Built-in					Accessories	

(3) Intelligent Lighting Set

	Item	Product discontinuation		Recommended replacement
Set Model		F150-LT20A	F150-LT50A	No recommended replacement
L	ighting Model	F150-LTC20L	F150-LTC50L	
	Light source		ED combination ths: 660 nm and 570 nm)	
	Light emission method	Pulse emission (synchronized with the camera shutter)		
	Materials	Case: ABS Trans	sparent cover: PC	
	Cable Length	Approx.	300mm	
Ν	ounting Bracket	F150-L2		
	Part For Lighting and For Camera : each 1 pcs		Camera : each 1 pcs	
	Weight	Weight Approx. 180g		
Weight		Approx. 200g	Approx. 290g	

Item	Product discontinuation F150-LT10	Recommended replacement No recommended replacement
Connectable Cameras	F150-S1 (Discontinued)	
Light source	Red LED (Peak emission wavelength: 680 nm)	
Light emission method	Pulse emission (synchronized with the camera shutter)	
Materials	Case: ABS Transparent cover: PC	

3. Memory Card

Item	Product discontinuation F160-N256S	Recommended replacement No recommended replacement
Ambient temperature range	Operating: 0° to 60°C (with no condensation) Storage: -25° to 85°C (with no condensation)	
Ambient humidity range	Operation and storage: 8% to 95% RH (with no condensation)	
Ambient environment	No corrosive gases	
Life expectancy	300,000 overwrite operations	
Number of pins	50 pins	
Weight	Approx. 15g	

4. Monitor

Item	Product discontinuation F150-M05L	Recommended replacement FZ-M08	
Panel size	5.7 inches	8.4 inches	
Panel type	TFT color liquid crystal		
Resolution	640 X 480 dots	1024 X 768 dots	
Contrast	850 : 1 (typical)	600 : 1 (typical)	
Viewable angle	80° up/down and 60° left/right (with a contrast ratio > 10:1)	60° up, 80° down and 80° left/right (with a contrast ratio > 10:1)	
Luminance	400 cd/m ² (typical)	500 cd/m ² (typical)	
Backlight	White LED		
Input signal	NTSC composite video (1.0 V/75 Ω termination)	Analog RGB video input, 1 channel Power supply	
Power supply voltage	20.4 to 26.4 VDC 21.6 to 26.4 VDC		
Current consumption	Approx. 0.7A Max.		
Vibration resistance	10 to 150 Hz; half-amplitude: 0.1 mm; 10 times for 8 minutes each in 3 directi		
Ambient temperature range	Operating: 0° to 50°C (with no condens Storage: -25° to 65°C (with no condens		
Ambient humidity range	35% to 85% RH (with no condensation)		
Degree of protection	IEC60529 IP20 (in-panel)		
Materials	Case: ABS/PC Display surface: PMMA (Acrylic)	Front panel: PC Case: PC/PBT Buttons: ABS	
Weight	Approx. 610g	Approx. 1.2 kg	

5. Console

Item	Product dis	scontinuation	Recommended
	F150-KP	F160-KP	replacement No recommended replacement
Vibration resistance	10 to 150 Hz; half-amplitude: 0.15 mm; 4 times for 8 minutes each in 3 directions	10 to 150 Hz; half-amplitude: 0.35 mm; maximum acceleration: 50 m/s ² ,10 times for 8 minutes each in 3 directions	
Shock resistance	196 m/s ² ; 3 times each in 6 directions	150 m/s ² ; 3 times each in 6 directions	
Ambient temperature range	Operating: 0° to 50°C (with no co Storage: -25° to 65°C (with no co		
Ambient humidity range	35% to 85% RH (with no conder	isation)	
Ambient environment	No corrosive gases		
Degree of protection	IEC60529 IP20 (in-panel)		
Minimum bending radius	75mm		
Materials	Body: ABS Cable sheathing: Heat-resistant Connector: PC and PBT		
Weight	Approx. 135g	Approx. 160g	

6. Camera Cable

(1) Standard Camera Cable

Item	Product discontinuation	Recommended replacement		
	F150-VS	FZ-VS3	FZ-VS4 (15m)	
Vibration resistance (durability)	10 to 150 Hz; half-amplitude: 0.15 mm, 4 times for 8 minutes each in 3 directions			
Ambient temperature range	Operating: 0°C to 50°COperation and storage: 0° to 65°CStorage: -25° to 65°C(with no icing or condensation)			
Ambient humidity range	Operation and storage: 35 to 85% RH (with no condensation)	Operation and storage: 40 to 70% RH (with no condensation)		
Ambient atmosphere	No corrosive gases			
Material Cable sheathing: Heat-resistant I Connector: PC (GF), PBT		Cable sheath, connector: PVC		
Minimum bending radius	num bending radius 75m		78mm	
Weight	3m : Approx. 170g	2m : Approx. 170g	15m : Approx.1400g	

(2) Bend resistant Camera Cable / Bend resistant Right-Angle Camera Cable

Item		Product discontinuation	Recommended replacement	
Turne	Straight	F150-VSB	FZ-VSB3	
Туре	Right-Angle	F150-VSLB	FZ-VSLB3	
Vibration resistance 10 (durability)		10 to 150 Hz; half-amplitude: 0.15 mm, 4 times for 8 minutes each in 3 directions		
Ambient temperature range		Operating: 0° to 50°C Storage: -25° to 65°C (with no condensation)	Operation and storage: 0° to 65°C (with no icing or condensation)	
Ambient humidity range		Operation and storage: 35 to 85% RH (with no condensation)	Operation and storage: 40 to 70% RH (with no condensation)	
Ambient	atmosphere	No corrosive gases		
Material		Cable sheathing: Heat-resistant PVC Connector: PC (GF), PBT	Cable sheath, connector: PVC	
Minimum bending radius		-	69mm	
Weight		5m : Approx. 250g	2m : Approx.180g	

(3) Camera Cable for F300 series Camera

Item	Product discontinuation		Recommended replacement
	F160-VSR3	F160-VSR4	No recommended replacement
Connectable Cameras	F300-S2R/S3DR/S4R, F200-S	F300-S	
Vibration resistance (durability)	10 to 150 Hz; half-amplitude: 0.15 mm, 4 times for 8 minutes each in 3 directions		
Shock resistance	196 m/s ² , 3 times each in 6 direc	ctions	
Ambient temperature range	Operating: 0° to 50°C Storage: (with no condensation)		
Ambient humidity range	Operation and storage: 35 to 85 (with no condensation)		
Ambient atmosphere	No corrosive gases		
Material	Cable sheathing: Heat-resistant PVC Connector: PC(GF), PBT		
Minimum bending radius	75mm		
Weight	3m : Approx.170g		

(4) Connection Bend resistant Camera Cable

Item	Produ	uct discontinuation	Recommended replacement
l	F150-VSB-J		No recommended replacement
Connectable Product	Camera	F160-S2, F150-S1A	
	Camera Cable	F150-VS, F150-VSB	
Maximum length	35 m (Not inclue	ding Camera Cable)	
Maximum number of extension	2 pcs (Except fo	r Camera Cable)	
Vibration resistance (durability)	10 to 150 Hz; half-amplitude: 0.15 mm, 4 times for 8 minutes each in 3 directions		
Shock resistance 196 m/s ² , 3 times each in 6 directions		s each in 6 directions	
Ambient temperature range	Operating: 0° to 50°C Storage: -25° to 65°C (with no condensation)		
Ambient humidity range	Operation and storage: 35 to 85% RH (with no condensation)		
Ambient atmosphere	No corrosive gases		
Material	Cable sheathing: Heat-resistant PVC Connector: PC (GF), PBT		
Minimum bending radius	75mm		
Weight	5m : Approx.260g		

7. Monitor Cable

Item	Product discontinuation F150-VM	Recommended replacement FZ-VM		
Vibration resistance (durability)	10 to 150 Hz; half-amplitude: 0.15 mm, 4 times for 8 minutes each in 3 directions	10 to 150 Hz single amplitude 0.15 mm 3 directions, 8 strokes, 4 times		
Ambient temperature range	Operating: 0 to 50 °C Storage: -25 to 65 °C (with no condensation)	Operation: 0 to 50 °C; Storage: -20 to 65 °C (with no icing or condensation)		
Ambient humidity range	Operation and storage: 35 to 85%RH (with no condensation)			
Ambient atmosphere	No corrosive gases			
Materials	Cable sheathing : Heat-resistant chlorinated vinyl Connector: PVC	Cable sheath: heat-resistant PVC Connector: PVC		
Minimum bending radius	50mm	75mm		
Weight	2m : Approx. 40g	2m : Approx.170g		
Accessories	BNC Jack Adapter	Non		

8. Parallel I/O Cable

Item	Product discontinuation F160-VP	Recommended replacement FZ-VP		
Vibration resistance (durability)	10 to 150 Hz; half-amplitude: 0.15 mm, 4 times for 8 minutes each in 3 directions			
Ambient temperature range	Operating: 0° to 50°C Storage: -25° to 65°C (with no condensation)	Operation: 0° to 50°C; Storage: -20° to 65°C (with no icing or condensation)		
Ambient humidity range	Operation and storage: 35 to 85% RH (with no condensation)			
Ambient atmosphere	No corrosive gases			
Materials	Cable sheathing: Heat-resistant PVC Connector: Polyester resin	Cable sheath: heat-resistant PVC Connector: resin		
Minimum bending radius	120mm	75mm		
Weight	2m : Approx. 340g	2m : Approx. 160g		

9. Console Adapter

Item	Product discontinuation F160-DU	Recommended replacement FZ-DU	
Console input interface	1 channel (Console type F160-KP or type F150-KP)	Not supported	
USB input interface	Not supportedType A 1 channelIt is not likely to be able to connect it a to USB mouse's kind etc.		
Console output Interface	4 channels (Junction Cable type F160-VKP is needed.)	Not supported	
USB output interface	Not supported	Type A 4channels (It is impossible to output at the same time.)	
Monitor output Interface	1 channel (Monitor Cable type F150-VM RCA plug connector)	1 channel (Analog RGB video)	
Monitor input Interface	4 channels (Monitor Cable type F150-VM RCA plug connector)	4 channels (Analog RGB video)	
Channel switch	Channel switch button or external signal		
Operation interface	Button for Channel switch: 4 pieces Slide switch for Mode Change: 1 piece (Remote / Manual)		
Power supply voltage	20.4 to 26.4 VDC		
Current consumption	200 mA max.		
Vibration resistance	10 to 150 Hz: half-amplitude : 0.1 mm 10 times each in X, Y and Z directions for 8 minutes		
Ambient temperature	0° to 50°C		
Ambient humidity	35 to 85% RH (with no condensation)		
Ambient environment	No corrosive gasses		
Storage temperature	-25° to +65°C -5° to +55°C		
Degree of protection	IEC60529 IP20 (in-panel)		
Weight	Approx. 420g (with mounting attachment)	Approx. 500g	

10. Console Cable

Item	Product discontinuation F160-VKP	Recommended replacement No recommended replacement
Connectable Console Adapter	F160-DU	
Ambient temperature range	Operation: 0 to 50 °C; Storage: -25 to 65 °C (with no icing or condensation)	
Ambient humidity range	35 to 85 %RH (with no condensation)	
Ambient atmosphere	No corrosive gasses	
Minimum bending radius	75mm	

11. ROM Module for Version UP

Item	Product discontinuation		Recommended replacement
	F160-PCB2	F160-PCBE-2	No recommended replacement
Applied Controller	F160-C10	F160-C10E F160-C15E	
Ambient temperature range	Operation: 0° to 50°C; Storage: -25° to 65°C (with no icing or condensation)		
Ambient humidity range	35 to 85% RH (with no condensation)		
Ambient atmosphere	No corrosive gasses		

12. Application Software

Item	Product discontinuation			Recommended	
	F500-UM3F	F500-UM3M	F500-UM3FE	F500-UM3ME	replacement No recommended replacement
Menu language	Japanese English		English		
Macro function	No	Yes	No	Yes	
Ambient temperature range	Operation: 0° to 60°C; Storage: -25° to 85°C (with no icing or condensation)				
Ambient humidity range	Operation and storage : 8 to 95% RH (with no condensation)				
Ambient atmosphere	No corrosive gasses				
Number of pins	50 pins				
Weight	Approx. 15g				

13. Backup Battery

Item	Product discontinuation 3Z49-BAT1	Recommended replacement No recommended replacement
Nominal Voltage	3 V	
Nominal Capacity	1800m Ah It is determined to an end voltage of 2.0V when the battery is allowed to discharge at a standard current level at 23 °C	
Weight	Approx. 20g	
Ambient temperature range	-40° to 85°C	

Specifications and prices in this product news are as of the issue date and are subject to change without notice. Only main changes in specifications are described in this document. Please be sure to read the relevant catalogs, datasheets, product specifications, instructions, and manuals for precautions and necessary information when using products.