# **Single Turn Trimmer**

# Model 25



#### Features:

- 1/4" square
- Sealed single turn
- Cermet
- Through-hole



## **Electrical**

Standard Resistance Range	10 Ohms to 2 Megohms		
Standard Resistance Tolerance	±10%		
Input Voltage	300 Vdc Max. or rms not to exceed power rating		
Power Rating	0.5 Watts at 70°C derating to 0 at 125°C		
End Resistance	1% or 2 Ohms Max., whichever is greater		
Actual Electrical Travel	210° nominal		
Dielectric Strength	900 Vrms		
Insulation Resistance	1,000 Megohms Min.		
Resolution	Essentially infinite		
Contact Resistance Variation	1% or 3 Ohms Max., whichever is greater		

### **Environmental**

Seal	85°C Fluorinert® (No Leaks)		
Temperature Coefficient	±100 ppm/°C		
Operating Temperature Range	-55°C to +125°C		
Thermal Shock	Five cycles -55°C to +125°C (2% ΔRT, 2% ΔVR)		
Moisture Resistance	Ten 24 hour cycles (3% ΔRT)		
Shock	6 ms sawtooth, 100 G's (1% ΔRT, 1% ΔVR)		
Vibration	30 G's, 10 to 2,000 Hz (1% ΔRT, 1% ΔVR)		
High Temperature Exposure	250 hours at 125°C (2% ΔRT, 2% ΔVR)		
Rotational Life	200 cycles (2 Ohms or 3% ΔRT, whichever is greater)		
Load Life	1,000 hours at 70°C & 0.5 Watts (3% ΔRT, 3% ΔVR)		
Resistance to Solder Heat	350°C for 3 seconds or 260°C for 10 seconds (1% ΔRT)		

### **Mechanical**

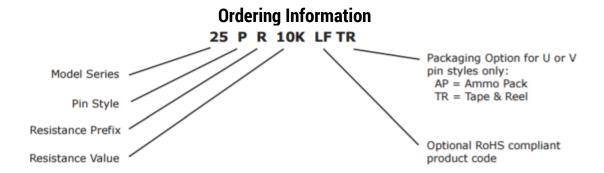
Mechanical Stops	Solid
Stop Strength	7 ozin. Min. (500 g-cm)
Torque	3 ozin. Max. (200 g-cm)
Weight	0.02 oz. nominal (0.6 grams)

© TT electronics plc

# **Single Turn Trimmer**

### Model 25





### **Packaging Information**

Standard (no code): Tubes. 50 units each. All units oriented wth #1 pin to same side.

Option (TR code, only for U or V pin style): Tape & Reel. All units oriented with #3 pin toward direction of feed.

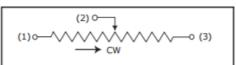
	Pin Style	V	U
Tape	Width =	18 mm	18 mm
	Single hole sprocket =	0.50" pitch	0.50" pitch
	Capacity =	1,000 units	750 units
Reel	Diameter =	14" (363 mm)	14" (363 mm)

Option (AP code, only for U or V pin style): Ammo pack. Tape fold 12". Box 2.0" x 13.4" x 13.8" (50 mm x 340 mm x 350 mm)

### **Standard Resistance Values, Ohms**

10	100	1K	10K	100K	1Meg
20	200	2K	20K	200K	2Meg
50	500	5K	50K	500K	

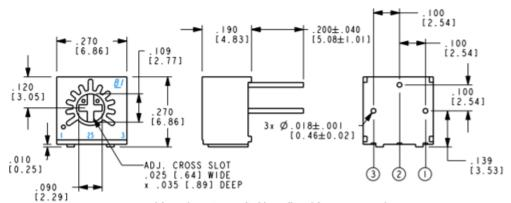
## **Circuit Diagram**





# **Outline Drawings-Top Adjustment**

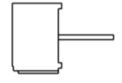
#### MODEL 25P

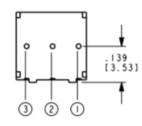


Note: Model 25P dimensions applicable to all models except as noted

#### MODEL 25U

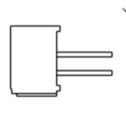


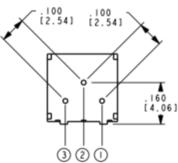




#### MODEL 25W









# Outline Drawings-Side Adjustment

