Single-Turn Precision Potentiometer

Model 6273



Features:

- 1-1/16" diameter
- · Conductive plastic technology





Electrical

Resistance Range	1K to 900K Ohms			
Standard Resistance Tolerance	±10%			
Minimum Practical Resistance Tolerance	±5%			
Independent Linearity ²	±0.5%			
Minimum Practical Independent Linearity	±0.15%			
Input Voltage	400 VDC maximum, not to exceed power rating			
Power Rating	1.5 Watts at 70°C, derating to 0 at 125°C			
Dielectric Strength	1,000 V rms			
Insulation Resistance	1,000 Megohms minimum			
Output smoothness	0.1% maximum			
Actual Electrical Travel	340° nominal			
Electrical Continuity Travel	346° minimum			
Tap Tolerance	maximum 0.5% of input voltage			
End Voltage	maximum 0.5% of input voltage			
Resolution	essentially infinite			
Temperature Coefficient of Resistance ³	-400 ppm/°C typical			
Temperature Coefficient of Output Voltage ⁴	±10 ppm/°C typical			

Mechanical

Total Mechanical Travel	360° continuous
Number of Gangs	4 maximum
Weight	1.0 oz. single gang nominal, 0.7 oz. each added gang
Shaft Runout	maximum T.I.R. 0.001"
Pilot Diameter Runout	maximum T.I.R. 0.001"
Lateral Runout	maximum T.I.R. 0.002"
Shaft Radial Play	maximum 0.001"
Start/Run Torque	maximum 0.5 ozin. per gang

Specifications subject to change without notice.

Issue D 08/2021 Page 1

² Linearity is measured between 1% and 99% of input voltage.

³ Special TCR available to ±100 ppm/°C.

⁴ Measured with 10 VDC CW to CCW and slider at 50% of electrical travel.

Single-Turn Precision Potentiometer

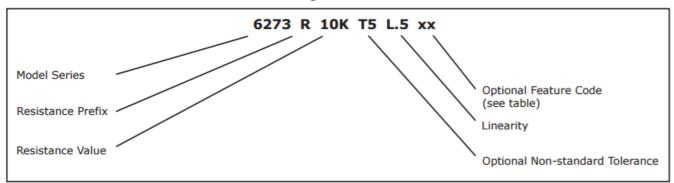
Model 6273



Environmental

Operating Temperature Range	-40°C to +125°C dynamic, -65°C to +125°C static
Temperature Cycling	5 cycles, -65°C to +125°C, maximum 10% ΔR
Shock	6 ms Saw-tooth, 100 G's, 0.1 ms maximum discontinuity
Vibration	15 G's, 10 to 2,000 Hz, maximum 2% ΔR, 0.1 ms maximum discontinuity
Moisture Resistance	ten 24 hour cycles, maximum 10% ΔR
High Temperature Exposure	1,000 hours at 125°C, maximum 0.5% ΔR
Rotational Life	25 million shaft revolutions
Rotational Load Life	5 million shaft revolutions at 1.5 Watts & 70°C, maximum 10% ΔR
Ingress Protection Rating (IP Code)	IP50

Ordering Information

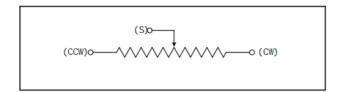


FEATURE CODES

Center Tap	СТ	
Linearity Tape	LT	
Flatted Shaft	FS	
Slotted Shaft	SS	
Rear Shaft Extension	RS	
Additional Gangs	2G, 3G, or 4G	

When multiple feature codes are used the P/N shall be in the same sequence as listed in this table (top to bottom).

CIRCUIT DIAGRAM



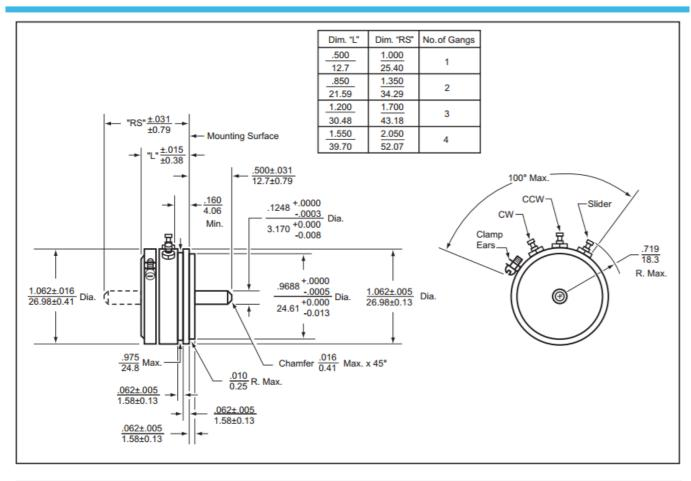
STANDARD RESISTANCE VALUES

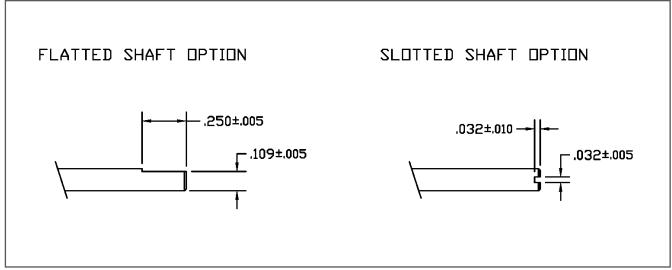
1K	2K	5K	10K	20K	50K

Single-Turn Precision Potentiometer

Model 6273







Issue D 08/2021 Page 3