Model 72

Features:

- 3/8" square
- Single turn
- Cermet





Electrical

Standard Resistance Range, Ohms	10 to 2Meg
Standard Resistance Tolerance	±10% (<100 0hms = ±20%)
Input Voltage, Maximum	200 Vdc or rms not to exceed power rating
Slider Current, Maximum	100mA or within rated power, whichever is less
Power Rating, Watts	0.5 at 85°C derating to 0 at 125°C
End Resistance, Maximum	2 Ohms
Actual Electrical Travel, Nominal	244°
Dielectric Strength	900 Vrms
Insulation Resistance, Minimum	1,000 Megohms
Resolution	Essentially infinite
Contact Resistance Variation, Maximum	1% or 1 Ohm, whichever is greater

Environmental

Seal	85°C Fluorinert® (No Leaks)
Temperature Coefficient, Maximum	±100ppm/°C
Operating Temperature Range	–55°C to +125°C
Thermal Shock	5 cycles, -55°C to +125°C (1% ΔRT, 1% ΔVR)
Moisture Resistance	Ten 24 hour cycles (1% Δ RT, IR 100 Megohms Min.)
Shock, 6ms Sawtooth	100G's (1% ΔRT, 1% ΔVR)
Vibration	20G's, 10 to 2,000 Hz (1% ΔRT, 1% ΔVR)
High Temperature Exposure	250 hours at 125°C (2% ΔRT, 2% ΔVR)
Rotational Life	200 cycles (3% ΔRT)
Load Life at 0.5 Watts	1,000 hours at 70°C (2% ΔRT)
Resistance to Solder Heat	260°C for 10 sec. (1% ΔRT)

Mechanical

Mechanical Stops	Solid
Torque, Starting Maximum	3 ozin. (0.021 N-m)
Weight, Nominal	.027 oz. (0.77 grams)

General Note

TT Electronics reserves the right to make changes in product specification without notice or liability. All information is subject to TT Electronics' own data and is considered accurate at time of going to print.

Model 72



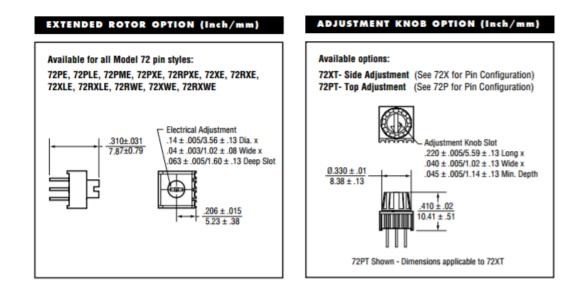
Packaging Information

Standard:	Boxes	Capacity	=	100 Units		
Option:	Tubes All units or	iented with #1 pir	n to sa	ime side.		
		Pin Style		P, PM	X, XL, XW, RW	
	Magazine	Width	=	0.47"	0.29"	_
		Height	=	0.54"	0.76"	_
		Length	=	20.5"	20.1"	
		Capacity	=	50 Units	50 Units	
Option:	Option: Tape & Reel, Ammo Pack (Available only for 72RW only) All units oriented with #1 pin to the right of the direction of feed.					
		Seat Plane to				
		Centerline of				
		Sprocket Hole	=	.71" (18.03 mm)		
	Tape	Width	=	18 mm		
		Sprocket	=	Single Hole .50"	spacing	
		Capacity	=	1,000 Units		
	Reel	Diameter	=	14" (356mm)		

 Reel
 Diameter
 =
 14" (356mm)

 Ammo
 Tape Fold
 =
 12" (305mm)

 Box
 =
 1.8" x 13" x 10" (46mm x 330mm x 254mm)



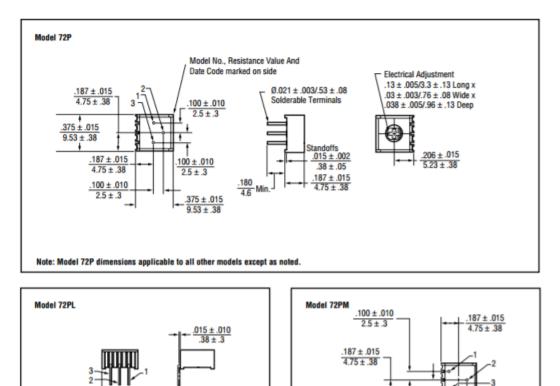
General Note

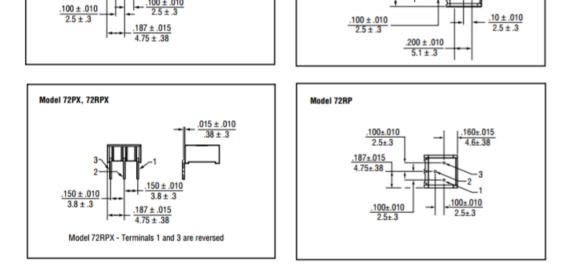
TT Electronics reserves the right to make changes in product specification without notice or liability. All information is subject to TT Electronics' own data and is considered accurate at time of going to print.

Model 72



Outline Drawings—Top Adjustment





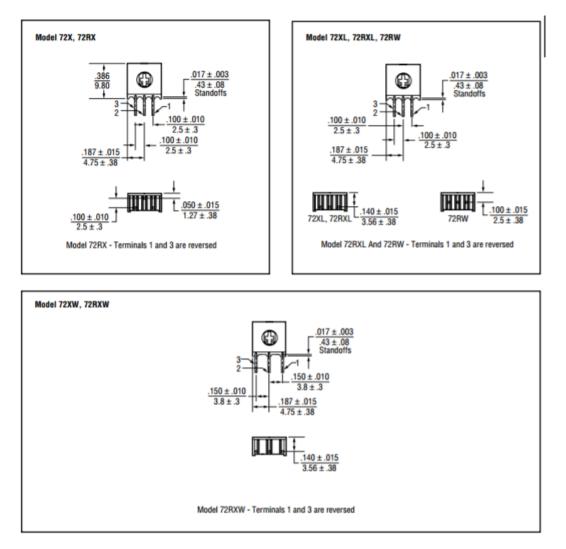
.010

General Note

TT Electronics reserves the right to make changes in product specification without notice or liability. All information is subject to TT Electronics' own data and is considered accurate at time of going to print.

Model 72





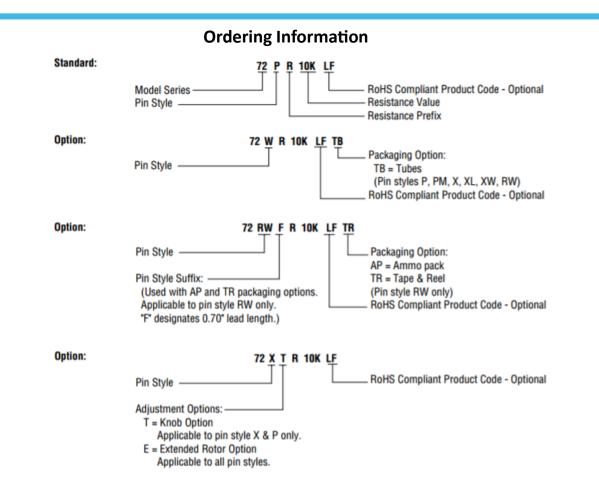
Outline Drawings—Side Adjustment

General Note

TT Electronics reserves the right to make changes in product specification without notice or liability. All information is subject to TT Electronics' own data and is considered accurate at time of going to print.

Model 72

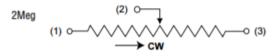





Standard Resistance Values, Ohms

10	100	1K	10K	50K	250K
20	200	2K	20K	100K	500K
50	500	5K	25K	200K	1Meg







General Note

TT Electronics reserves the right to make changes in product specification without notice or liability. All information is subject to TT Electronics' own data and is considered accurate at time of going to print.