

PRODUCT GUIDE AC VOLTAGE CONTROL DEVICES





STACO VT

Staco Energy Products Co. has been a leading manufacturer of variable transformers for over 65 years, building standard and custom-designed products for industrial, commercial and military applications. Variable transformers have many industrial and laboratory applications as basic components to control voltage, current, power, heat, speed, light and electromechanical force.

A basic Staco variable transformer consists of a single layer magnet wire winding on a toroidal core of laminated silicon steel. A carbon brush, connected to an output lead, is rotated over a precision ground, plated commutator track to tap off voltage at any turn from zero to the maximum output voltage of the winding.

Staco research has developed design features and proprietary processes to provide longer lasting, more reliable products. Particularly important is the high-temperature foundation material bonding the coil securely to the core assembly. This material has a high thermal transfer characteristic so that it dissipates heat from the brush contact area, increases the heat distribution of the core itself, and provides the transformer with greater tolerance to transients and short-term overloads. In addition to the basic styles illustrated, Staco Energy can meet your specific requirements with hundreds of additional standard model variations and configurations from 0.8 to 450 amps, 120 to 575 volts, 50 Hz and up. 480 volt units are shown on page 8 and in our Variable Transformer Voltage Control Catalog (VT-5). These models include cased and uncased, single and three phase manual and motor driven models, and complete voltage control systems. Complete information is contained in our Variable Transformer Voltage Control Catalog.

To serve your needs promptly, Staco Energy has a national network of stocking distributors to assure immediate off-the-shelf delivery. Your local Staco distributors and representatives are factory trained, and capable of assisting you in selecting the particular Staco transformer best suited for your application.

Contact our factory or visit the "Where to Buy" section of www.StacoEnergy.com for the name of the distributors or sales representative in your area.

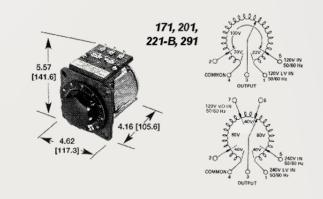
For nonstandard products (to meet your special application needs) our engineering staff will quickly respond with custom solutions to your application requirements. Often a simple revision to a standard component is all that is required, allowing us to keep your costs at a minimum.



PANEL MOUNT, SINGLE PHASE - 120 AND 240 VOLT

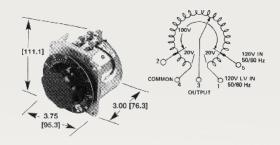
Adjustable Shaft

100 and 200 Series



	Inp	out		(Outpu [.]	t					
Part No.	Volts	Hertz	Volts	Cons Curr Loa	ent	Cons Imped Los	lance	Net Wt. Lbs.			
	VOILS	110112	VOILS	Max Amps.	Max kVA	Max Amps.	Max. kVA				
171	120	50/60	0-120	1.75	0.21	2.2	0.26	2			
171	120	60	0-132	1.75	0.23	-	1	2			
201	120	50/60	0-120	2.0	0.24	2.5	0.30	2			
201	120	60	0-132	2.0	0.26			2			
221-	120	50/60	0-120	2.50	0.30	3.2	0.38	2.5			
В	120	60	0-132	2.50	0.30	-	1	2.5			
291	120	50/60	0-120	3.0	0.36	3.5	0.42	2.5			
291	120	60	0-132	3.0	0.40	-	-	2.5			
252	120	50/60	0-240	0.8	0.19	1.0	0.24	2 5			
252	120	120	120	120	60	0-264	0.8	0.21			2.5

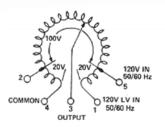
500 Series



	Inp	out			Outpu	t		
Part No.	Volts	Hertz	Volts		stant nt Load	Impe	stant dance ad	Net Wt. Lbs.
	VOILS		VOILS	Max Amps.	Max kVA	Max Amps.	Max. kVA	
F11	120	F0//0	0-120	5.0	0.60	7.0	0.84	F 0F
511	120	50/60	0-140	5.0	0.70			5.25

Adjustable Shaft 501C Series





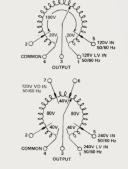
	In	out			Outpu	t		
Part No.	Volts	Hertz	Volts		stant nt Load	Impe	stant dance ad	Net Wt. Lbs.
	VOILS	116112	VOICS	Max Amps.	Max kVA	Max Amps.	Max. kVA	
F04	100	F0//0	0-120	5.0	0.60	7.0	0.84	- 2-
501c	120	50/60	0-140	5.0	0.70			5.25



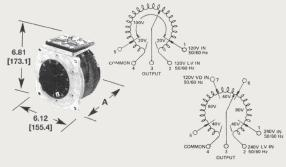
Adjustable Shaft

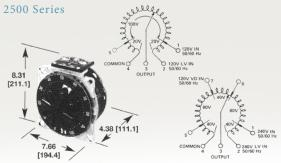
1000 and 2000 Series



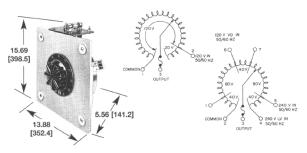


1500 Series





5000 Series



	In	out		(Outpu	t		
Part No.	Volts	Hertz	Volts	Cons Curr Loa	ent	Cons Imped Loa	lance	Net Wt. Lbs.
				Max Amps.	Max kVA	Max Amps.	Max. kVA	
		50/60	0-120	10.00	1.20	13.0	1.56	
1010B	120		0-140	10.00	1.40			10.25
40400	400		0-120	12.0	1.44	15.0	1.80	40.05
1210B	120	60	0-240	3.5	0.84	5.0	1.20	10.25
40000	240	50/60	0-280	3.5	0.98			10.05
1020B	120	50/60	0-280	3.5	0.42			10.25
1220B	240	60	0-240	5.0	1.20	7.0	1.68	10.25

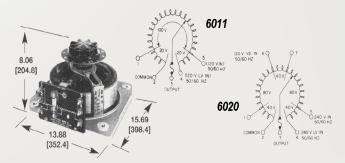
	In	out			Outpu	t		
Part No.	Volts	Hertz	Volts	Cons Curr Loa	ent	Cons Imped Loa	lance	Net Wt. Lbs.
				Max Amps.	Max kVA	Max Amps.	Max. kVA	
1510	120	50/60	0-120	15.0	1.80	20.0	2.40	15.75
1310	120	30/00	0-140	15.0	2.10			13.73
	240	50/60	0-240	9.5	2.28	12.0	2.88	
1520	240	30/00	0-280	9.5	2.66			19.25
	120	50/60	0-280	9.5	1.14			

		In	out			Outpu	t		
P.	art Io.	Volts	Hertz	Volts	Cons Curr Loa	ent	Cons Imped Loa	lance	Net Wt. Lbs.
				Max Amps.	Max kVA	Max Amps.	Max. kVA		
21	510	120	F0//0	0-120	25.0	3.00	30.0	3.60	24
23	510	120	50/60	0-140	25.0	3.50			21
		240	50/60	0-240	10.0	2.40	13.0	3.12	
25	520	240	30/60	0-280	10.0	2.80			21
		120	50/60	0-280	10.0	1.20			

	In	out		Output	:	
Part No.	Valta	Hertz	Volts		stant nt Load	Net Wt. Lbs.
	Volts	пени	VOILS	Max Amps.	Max kVA	
5011	120	50/60	0-140	50.0	7.00	21
	240	50/60	0-240	28.0	6.70	
5021	240	30/00	0-280	28.0	7.80	21
	120	50/60	0-280	28.0	3.40	



6000 Series



*Voltage Doubler operation, refer to Variable Transformer Voltage Control Catalog (VT-5).

	In	out		Output		
Part No.	Volts	Hertz	Volts		stant nt Load	Net Wt. Lbs.
	VOILS	пени	VOILS	Max Amps.	Max kVA	
6011	120	50/60	0-120	60.0	7.20	67
6011	120	50/60	0-140	60.0	8.40	0/
	0.40	50//0	0-240	35.0	8.40	
6020	240	50/60	0-280	35.0	9.80	63
	120	50/60	0-280	35.0	4.20	

Enclosed Cord and Plug Series

The cased plug-in models feature a ventilated steel case, input line cord and plug, NEMA rated output receptacle, and an illuminated on/off switch. They are connected for output voltage increase with a clockwise rotation, and the dials are graduated from 0 - 100 percent of the voltage setting. For application flexibility, two field modification kits have been added to the product line. The 3PN-MK kit allows either the 3PN221B or 3PN501B to be wall, bench top, or machine mounted. The 3PN-SK kit provides an adjustable voltage stop for either the 3PN1000, 3PN1200, or 3PN1500 Series.

Plug and Receptacle Styles







3PN 120 Volt Types

3PN 240 Volt Types



3PN501B

	In	Input		Output							
Part No.	V. b		V. II		stant nt Load	Cons	stant	Height	Width	Depth	Net Wt. Lbs.
	Volts	Hertz	Volts	Max Amps.	Max kVA						
3PN221B		60	0-132	2.50	0.33			5.31	6.06	4.10	3
3PN501B	120	50/60	0-140	5.0*	0.70		-	[134.9]	[154.0]	[104.2]	775



3PN-SK-Kit



	In	put			Outpu	it					
Part No.	Volts	Hertz	Volts	Cons Curr Loa	ent	Con	stant	Height	Width	Depth	Net Wt. Lbs.
	10113	110112	Voics	Max Amps.	Max kVA	Max. Amps	Max. kVA				Lbs.
3PN1010B	120	50/60	0-140	10.0	1.40			5.50 (139.7)	4.62 (117.4)	6.96 (176.8)	10.25
3PN1210B	120	60	0-120	12.0	12.0	15.0	1.80	5.50 (139.7)	4.62 (117.4)	6.96 (176.8)	10.25
3PN1020B	240	50/60	0-280	3.5	3.5			5.50 (139.7)	4.62 (117.4)	6.96 (176.8)	10.25
3PN1220B	240	60	0-240	5.0	5.0	7.0	1.68	5.50 (139.7)	4.62 (117.4)	6.96 (176.8)	10.25



	Input				Output	t					
Part No.	Volts	Hertz	Volts		stant nt Load	Impe	stant dance oad	Height	Width	Depth	Net Wt. Lbs.
				Max Amps.	Max kVA	Max. Amps.	Max. kVA				
3PN1510B	120	50/60	0-140	15.0	2.10			6.00 (152.4)	6.24 (158.4)	9.35 (237.4)	18
3PN1520B	240	50/60	0-280	9.5	2.66			6.00 (152.4)	6.24 (158.4)	9.35 (237.4)	22

2200 and 2500 Series



	Input				Outpu	t			
Part No.	Volts	Hertz	Volts		stant nt Load	Impe	stant dance oad	H x W x D (cm)	Net Wt. Lbs.
				Max Amps.	Max kVA	Max. Amps.	Max. kVA		
3PN1510B	120	50/60	0-140	22.0	3.08			6.31 x 7.95 x 10.85	24.25
3PN1520B	240	50/60	0-280	10.0	2.80			(160.3 x 202.1 x 275.6)	24.25



Metered Models

Cased plug-in models of the 1010B, 1020B, 1510 and 1520 series are also available with a pivot and jewel AC voltmeter or ammeter (+/- 5% full scale accuracy) conveniently located atop the enclosure for easy accurate readout. It is ideal for applications where voltage control isnecessary. The 120 volt types have 0-150V voltmeters and the 240 volt types have 0-300V voltmeters. Units with voltmeters have the suffix "V" at the end of their part number. Units with ammeters have the suffix "A."



	Input		Output		11	
Part No.	Volts	Hertz	Volts	Current	H×W×D (CM)	Net Wt. Lbs.
3PN1010BV	120	50/60	0-140	10.0	5.50 x 4.62 x6.96 (139.7 x 117.4 x 176.8)	10.25
3PN1010BA	120	50/60	0-140	10.0	5.50 x 4.62 x6.96 (139.7 x 117.4 x 176.8)	10.25
3PN1510BV	120	50/60	0-140	15.0	6.00 x 6.24 x9.35 (152.4 x 158.4x 237.4)	18
3PN1510BA	120	50/60	0-140	15.0	6.00 x 6.24 x9.35 (152.4 x 158.4x 237.4)	22
3PN1020BV	240	50/60	0-280	3.5	5.50 x 4.62 x6.96 (139.7 x 117.4 x 176.8)	10.25
3PN1020BA	240	50/60	0-280	3.5	5.50 x 4.62 x6.96 (139.7 x 117.4 x 176.8)	10.25
3PN1520BV	240	50/60	0-280	95	6.00 x 6.24 x9.35 (152.4 x 158.4x 237.4)	22
3PN1520BA	240	50/60	0-280	95	6.00 x 6.24 x9.35 (152.4 x 158.4x 237.4)	22

Isolated Portable Cord and Plug Models



	Part No.	Input		Output		H x W x D	Net
		Volts	Hertz	Volts	Current	(CM)	Wt. Lbs.
	3PNJ201B	120	50/60	0-140	20	5.50 x 4.62 x 6.96 (139.7x117.4x176.8)	9
	3PNJ401B	120	50/60	0-140	40	6.00 x 6.24 x 9.35 (152.4x158.4x237.4)	17



Controller Units

Microprocessor Controller

Advantages:

- Intelligent Microprocessor Based
- Controls variable voltage transformer regulation to within +/-0.5 volts
- Multi-channeled unit enables control of 1, 2 or 3 individual varaiable transformers or each phase of a 3 phase unit
- LCD display of feedback signals and set points
- Available with standard analog control signals for set point and control functions.
- Available with standard bi-directional RS-232, RS-422, IEEE-488 communication ports for set point and control functions.
- Multiple set points, ramping, and dwells are available.
- User programmable to accept peak-to-peak, rms, or average AC feedback signals
- Heavy duty, wall-mountable NEMA 12 style enclosure.
- Control of the unit can be local, at a remote location, or both.
- Battery back-up RAM retains data if power is lost.
- Microterminal available for remote or stand-alone monitoring and control
- Precise control of voltage ramping through the use of state-of-the-art PWM technology
- Expanded memory allows customiztion to specific application requirements.
- Field upgradeable -- options can be installed in the

as your needs change.

- Automatic shut-down or alarm with phase loss detection

FRC-20 Controller

Advantages:

- Regulated Output Voltage
- 0-5 VDC or 4-20 mA Set Point Control
- 1 kohm Potentiometer or Fixed Resistor Network Control
- Full or Limited Range Control
- Compact Size
- Easy to Mount
- Up to 600 VAC Feedback
 Voltage Operation

- Current Regulation



The MP Controller comes in three basic models:

MPA - Single channel feedback and control

MPB - Two independent channels of feedback and control

MPC - Three independent channels of feedback and

control

Available Options:

- Bi-directional RS-232, RS-422, IEEE-488 communication ports
- Single, double, or tiiple channel feedback
- Process control set point
- Optical isolation of control and feedback inputs for reduced noise interference
- Panel mounted microterminal for local control and monitoring
- Phase loss detection

Typical Applications:

- Motor and compressor testing
- Circuit breaker testing
- Plating rectifier systems
- Quality control testing
- Engineering laboratories
- Industrial processes
- Voltage Regulation



Microprocessor Controller with optional microterminal

The FRC-20 Controller is a versatile, field modifyable controller that has a low install cost and low cost of operation. It is designed to position and regulate any Staco Energy motor driven variable transformer, and can be controlled with a 0-5 VDC or 4-20 Ma set point, a 1k ohm potentiometer, or a fixed resistor network. It maintains a full range regulation of 0.5% and a limited range regulation of 0.25%.

The FRC-20 is field configurable for feedback voltage ranges up to 600 volts, for either full range or limited range control. It is small and can be easily mounted on the motor base plate of the variable transformer or inside an enclosure. Current and other feedback alternatives are also available.



Ganged Variable Transformer Assemblies

High Current Models

By ganging the variable transformers with a common rotor shaft, and wiring the outputs in parallel, the output current can be greatly increased. The models listed on this page are capable of output currents up to 540 amps. Other models are available in a variety of ranges. Please refer to our Variable Transformer Voltage Control Catalog (VT-5) for additional information.



Single Phase Models

Part No.	Input	Output	Current (Amps)	kVA
6011-2P	120	0-120 OR 0-140	120.0	16.8
6011-3P			180.0	25.2
6011-4P			240.0	33.6
6011-5P			300.0	42.0
6011-6P			360.0	50.4
6011-7P			420.0	58.8
6011-8P			480.0	67.2
6011-9P			540.0	75.6
6020-2P	240	0-240 OR 0-280	70.0	19.6
6020-3P			105.0	29.4
6020-4P			140.0	39.2
6020-5P			175.0	49.0
6020-6P			210.0	58.8
6020-7P			245.0	68.6
6020-8P			280.0	78.4
6020-9P			315.0	88.2



Three Phase Models

Three Phase Models All models of Staco variable transformers can be ganged with a common rotor shaft and wired for three phase operation in either open Delta or Wye configuration. This table lists a few typical 240 and 480 volt models. Please refer to our Variable Transformer Voltage Control Catalog (VT-5) for additional models.



6011



6020

Part No.	Input	Output	Current (Amps)	kVA
221B-3		0-208/120 OR	2.5	1.0
291-3			3.0	1.25
501C-3			5.0	2.1
1010B-3		0-240	10.0	4.2
1510-3		WITH	15.0	6.2
2510-3		208/120 INPUT	25.0	10.4
6011-3Y			60.0	24.9
6011-6Y	208/120		120.0	49.8
6011-9Y			180.0	747.7
M6011-12Y	OR		240.0	99.6
M6011-15Y	240		300.0	124.5
M6011-18Y			360.0	149.4
M6011-21Y		0-240	420.0	174.3
M6011-24Y		OR	480.0	199.2
M6011-27Y		0-280	540.0	224.1
M6011-30Y		WITH	600.0	249.0
M6011-33Y		240 INPUT	660.0	273.9
M6011-36Y			720.0	298.8
1020B-3			3.5	3.4
1520-3			9.5	9.2
2520-3		0-480/277 OR	10.0	9.7
6020-3Y*			35.0	33.9
60206Y			70.0	67.8
60209Y	480/277 OR 480		105.0	101.7
M6020-12Y			140.0	135.6
M6020-15Y		0-560	175.0	169.5
M6020-18Y		WITH	210.0	203.5
M6020-21Y		480/277	245.0	237.4
M6020-24Y		INPUT	280.0	271.3
M6020-27Y			315.0	305.1
M6020-30Y			350.0	339.1
M6020-33Y			385.0	373.0
M6020-36Y			420.0	406.9

STACO SERVICE

FIELD SERVICE PROGRAM

Staco specializes in providing choice and flexibility by developing tailored solutions for preventive and remedial maintenance services, as well as emergency repairs for all of our products. Staco Service is built upon a nationwide network of highly trained and motivated customer support engineers and technicians who can provide professional services and care throughout the life of your equipment.

- Start-Ups
- Preventive Maintenance
- Spare Parts
- Battery Analysis/Refresh/Replacement
- On-Site Training
- Time & Material Services

WHY STACO ENERGY PRODUCTS?

BECAUSE WE ARE YOUR CUSTOM POWER SOLUTIONS PROVIDER!

Unique application design demands, harsh environment concerns, the need to meet non-standard physical space requirements; providing the "not so usual" is what we do best. From leading edge uninterruptible power supplies, power conditioners, power factor and harmonic correction equipment, to the world's most stable voltage control systems, we have the technology you need to protect and manage your business, and the knowledge to make it work for you.

Since 1937, customers worldwide have relied on Staco Energy as their custom solutions provider, to solve a wide range of electrical power problems. Headquartered in Miamisburg, Ohio, Staco Energy Products is a wholly owned subsidiary of Components Corporation of America, located in Dallas, Texas.





Contact Us:

US Toll Free: 866-261-1191 Phone: 937-253-1191

E-mail: sales@stacoenergy.com