# IEC Appliance Inlet C8, insert Mounting, Solder, PCB or Quick-connect Terminal



С8



70° C

See below:

**Approvals and Compliances** 

### **Description**

Drop-in type

- Appliance Inlet, Pin temperature 70 °C, Protection class II
- Solder / Quick Connect / PCB Terminal

### Characteristics

- Contact pins are turned from solid material

### References

We recommend for new applications the type 0720-FP

#### Weblinks

pdf data sheet, html datasheet, General Product Information, Approvals, Distributor-Stock-Check, Accessories, Detailed request for product

Technical Data	
Ratings IEC	2.5 A / 250 VAC; 50 Hz
Ratings UL/CSA	7 A / 125 VAC; 60 Hz
Dielectric Strength	> 4 kVAC between L-N
	> 2 kVAC between L/N-PE
	(1 min/50 Hz)
Allowable Operation Tempe-	-25 °C to 70 °C
rature	
IP-Protection	front side IP20 acc. to IEC 60529
Protection against electric	Suitable for appliances with protection
shock	class II acc. to IEC 61140
Terminal	Solder / Quick Connect / PCB Terminal
	straight
Material: Housing	PA6, black / grey / white, UL 94V-0

Appliance inlet/-outlet	C8 acc. to IEC/EN 60320-1
	UL 60320-1, CSA C22.2 no. 60320-1
	(for cold conditions) pin-temperature 70
	°C, 2.5 A, Protection Class II

# **Approvals and Compliances**

Detailed information on product approvals, code requirements, usage instructions and detailed test conditions can be looked up in Details about Approvals

SCHURTER products are designed for use in industrial environments. They have approvals from independent testing bodies according to national and international standards. Products with specific characteristics and requirements such as required in the automotive sector according to IATF 16949, medical technology according to ISO 13485 or in the aerospace industry can be offered exclusively with customer-specific, individual agreements by SCHURTER.

## **Approvals**

The approval mark is used by the testing authorities to certify compliance with the safety requirements placed on electronic products. Approval Reference Type: 2572

Approval Logo	Certificates	Certification Body	Description
© <sup>V</sup> E	VDE Approvals	VDE	VDE Certificate Number: 40034368
<b>71</b> °	UL Approvals	UL	UR File Number: E96454
c∰ <sub>us</sub>	CSA Approvals	CSA	CSA Certification Record: 27324
(W)	CCC Approvals	CCC	CCC Certificate Number:

# **Product standards**

Product standards that are referenced

Organization	Design	Standard	Description
<u>IEC</u> .	Designed according to	IEC/EN 60320-1	Appliance couplers for household and similar general purposes
(UL)	Designed according to	UL 60320-1	Standard for Attachment Plugs and Receptacles
GF Group	Designed according to	CSA C22.2 no. 60320-1	General Use Receptacles, Attachment Plugs, and Similar Wiring Devices

# **Application standards**

Application standards where the product can be used

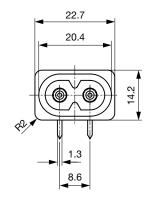
Organization	Design	Standard	Description
<u>IEC</u>	Designed for applications acc.	IEC/UL 62368-1	Audio/video, information and communication technology equipment - Part 1: Safety requirements

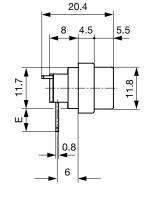
# Compliances

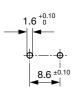
The product complies with following Guide Lines

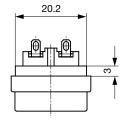
	· ·		
Identification	Details	Initiator	Description
C€	CE declaration of conformity	SCHURTER AG	The CE marking declares that the product complies with the applicable requirements laid down in the harmonisation of Community legislation on its affixing in accordance with EU Regulation 765/2008.
UK CA	UKCA declaration of conformity	SCHURTER AG	The UKCA marking declares that the product complies with the applicable requirements laid down in the British Amendment of Regulation (EC) 765/2008.
RoHS	RoHS	SCHURTER AG	Directive RoHS 2011/65/EU, Amendment (EU) 2015/863
<b>5</b> 0	China RoHS	SCHURTER AG	The law SJ / T 11363-2006 (China RoHS) has been in force since 1 March 2007. It is similar to the EU directive RoHS.
REACH	REACH	SCHURTER AG	On 1 June 2007, Regulation (EC) No 1907/2006 on the Registration, Evaluation, Authorization and Restriction of Chemicals 1 (abbreviated as "REACH") entered into force.

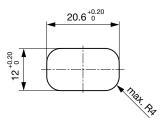
# Dimensions [mm]











 $\mathsf{E} = \mathsf{PCB}$  terminal standard (additional solder): 6.8 mm

E = PCB terminal short (additional solder): 0.6 mm

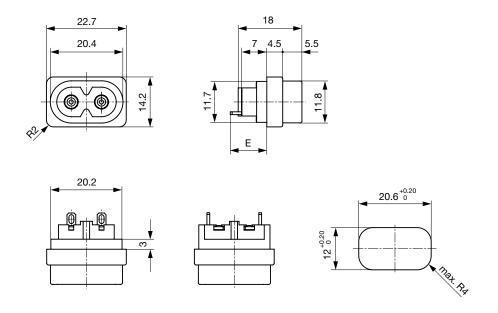
E = PCB terminal long (additional solder): 15.8 mm

E = PCB terminal standard: 6.5 mm

 $\mathsf{E} = \mathsf{PCB}$  terminal short: 5.0 mm

E = PCB terminal long: 7.6 mm

Quick connect or solder terminal in orientation A (horizontal) or B (vertical)



- E = Solder terminal short: 10.5 mm
- E = Solder terminal long: 14.2 mm E = Quick-connect terminal 2.8x0.8 mm: 16.5 mm
- E = Quick-connect terminal 4.8x0.8 mm: 15.0 mm (only orientation B)

# Config. Code

# 2572 - H - A B C 0- D - E G F

The characters are placeholders for the correspondingly keys of selections from the key tables.

2572 - <b>H</b> - A B C 0- D - E G F <b>= Type</b>	
Туре	Configuration key
protection class II	X
2572 - H - <b>A</b> B C 0- D - E G F = <b>Terminals</b> Terminal L	Configuration key
short solder terminal (L = 4.8 mm)	2
long solder terminal (L = 8.5 mm)	3
PCB-terminal standard (additional solder terminal)	4
PCB-terminal short (additional solder terminal)	5
PCB-terminal long (additional solder terminal)	6

Terminal L		Configuration key
Blade terminal (2.8 x 0.8 mm)		7
Blade terminal (4.8 x 0.8 mm)	0	8
PCB-terminal (standard)		А
PCB-terminal (short)		В
PCB-terminal (long)		С
2572 - H - A <b>B</b> C O- D - E G F <b>= Terminals</b>		
Terminal N		Configuration key
short solder terminal (L = 4.8 mm)		2
long solder terminal (L $= 8.5 \text{ mm}$ )		3
PCB-terminal standard (additional solder terminal)		4

Terminal N	Configuration key	Color	Configuration key
PCB-terminal short (additional solder terminal)	5	Grey	В
PCB-terminal long (additional solder terminal)	6	White	D
Blade terminal (2.8 x 0.8 mm)	7		
Blade terminal (4.8 x 0.8 mm)	8	2572 - H - A B C 0- D - <b>E</b> G F <b>= Style</b>	
PCB-terminal (standard)	Α	2572 - H - A B C U- D - <b>E</b> G F <b>= Style</b>	
PCB-terminal (short)	В	Style	Configuration
PCB-terminal (long)	С		key
Symbols similar as in table A		insert type	5
2572 - H - A B <b>C</b> 0- D - E G F <b>= Terminals</b>		2572 - H - A B C 0- D - E <b>G</b> F <b>= Dimensio</b>	n S
Terminal Ground	Configuration key	Dimension "S"	Configuration key
without terminal	0	00	
Symbols similar as in table A		The dimension "S" is displayed in (1/10 mm). This inform order code	nation is also valid for the
2572 - H - A B C 0- <b>D</b> - E G F <b>= Color</b>		2572 - H - A B C 0 - D - E G <b>F</b> = <b>Orientatio</b>	on of Terminals
Color	Configuration	Orientation of Terminals	Configuration
	key	Chemital of terminals	key
Black	key A	horizontal	

# **All Variants**

Terminals L / N	Orientation of Ter- minals	Color	Style	Config. Code	Order Number	
short solder terminal (L = 4.8 mm)	horizontal	Black	insert type	2572-X-2200-A-500A	6160.0008	
PCB-terminal short (additional solder terminal)	horizontal	Black	insert type	2572-X-5500-A-500A	6160.0009	
PCB-terminal long (additional solder terminal)	horizontal	Black	insert type	2572-X-6600-A-500A	6160.0010	
Blade terminal (4.8 x 0.8 mm)	vertical	Black	insert type	2572-X-8800-A-500B	6160.0026	
PCB-terminal (long)	horizontal	Black	insert type	2572-X-CC00-A-500A	6160.0030	
PCB-terminal (short)	horizontal	Black	insert type	2572-X-BB00-A-500A	6160.0044	

The listed variants should be available from stock. Other versions on request <a href="www.schurter.com/contact">www.schurter.com/contact</a>

Most Popular.

Availability for all products can be searched real-time:https://www.schurter.com/en/Stock-Check/Stock-Check-SCHURTER

Packaging unit 100 Pcs

# **Accessories**

Description



## **Mating Outlets/Connectors**

### Category / Description



# Power Cord Overview complete

Cord Sets 2.5 A, IEC Connector, Black, 2.0 m, H03VVH2-F 2x0,75mm2, Connector IEC C7, H03VVH2-F2G0.75, black 6013.0474 Cord Sets 2.5 A, IEC Connector, Black, 4.0 m, H03VVH2-F 2x0,75mm2, Connector IEC C7, H05VVH2-F2G0.75, black 6013.0478



## Power Supply Cord Overview complete

Cord Sets 2.5 A, North America, Black, 2.0 m, SVT 2x18AWG, Connector IEC C7, NISPT-2, black	6010.5274
Cord Sets 2.5 A, North America, Black, 4.0 m, SVT 2x18AWG, Connector IEC C7, NISPT-2, black	6010.5278