Circuit Breaker for Equipment thermal, Snap-in type, Reset type, Quick connect terminals



See below:

Approvals and Compliances

Description

- Snap-in version
- Thermal circuit breaker
- 1-pole
- Reset type
- Quick connect terminals 6.3 x 0.8 mm

Unique Selling Proposition

- Compact design
- Positively trip-free release
- Available with cover
- Different mounting possibilities

Applications

- Power tools
- Household Equipment
- Power supplies and chargers
- Industrial appliances

Weblinks

pdf data sheet, html datasheet, General Product Information, Distributor-Stock-Check, Detailed request for product, Product News

Technical Data

Rated Voltage AC	AC 240 VAC
Rated Voltage DC	48 VDC
Rated current range AC	0.05 - 16 A
Conditional short circuit capacity Inc	IEC 60934: PC1, AC 240 V: 2 kA
Short circuit capacity Icn	IEC 60934: at ln < 6.5 A/240 VAC : 8 x ln
	IEC 60934: at ln ≥ 6.5 A/240 VAC : 96 A
Degree of Protection	front side IP40 acc. to IEC 60529
Dielectric Strength	50 Hz: > 1.5 kV
	Impulse 1.2/50 µs: > 2.5 kV
Insulation Resistance	$500 \text{VDC} > 100 \text{M}\Omega$
Endurance typical	2 x Ir: 500 switching cycles
Endurance minimum	Reset type AC: $2 \times Ir$, $\cos \varphi$ 0.6: DC: $2 \times Ir$, $L/R = 2 - 3 \text{ ms}$: 50 switching cycles

Overload	IEC: min. 40 trips
	@ 6 x lr, cos φ 0.6
	UL / CSA: min. 50 trips
	@ 1.5 x lr, cos φ 0.75
Allowable Operation Temp.	-5 °C to 60 °C
Vibration Resistance	± 1.5 mm @ 10 - 60 Hz
	acc. to IEC 60068-2-6, test Fc
	5 G @ 60 - 500 Hz
	acc. to IEC 60068-2-6, test Fc
Shock Resistance	100 G / 6ms
	acc. to IEC 60068-2-27, test Ea
Tripping Type	Thermal
Actuation Type	Reset type
Weight	ca. 10 g

Approvals and Compliances

Detailed information on product approvals, code requirements, usage instructions and detailed test conditions can be looked up in Details about Approvals

SCHURTER products are designed for use in industrial environments. They have approvals from independent testing bodies according to national and international standards. Products with specific characteristics and requirements such as required in the automotive sector according to IATF 16949, medical technology according to ISO 13485 or in the aerospace industry can be offered exclusively with customer-specific, individual agreements by SCHURTER.

Approvals

The approval mark is used by the testing authorities to certify compliance with the safety requirements placed on electronic products. Approval Reference Type: T11

Approval Logo	Certificates	Certification Body	Description
₽ E	VDE Approvals	VDE	VDE Certificate Number: 99759
c Al °us	UL Approvals	UL	UR File Number: E71572
(W)	CCC Approvals	ccc	CCC Certificate Number: 2020970307003506

Product standards

Product standards that are referenced

Organization	Design	Standard	Description
<u>IEC</u>	Designed according to	IEC 60934	Circuit-breakers for equipment (CBE)
(UL)	Designed according to	UL 1077	Standard for Supplementary Protectors for Use in Electrical Equipment
GROUP CSA	Designed according to	CSA C22.2 No. 235	Supplementary Protectors
(W)	Designed according to	GB 17701	Circuit-breaker for equipment

Application standards

Application standards where the product can be used

Organization	Design	Standard	Description
<u>IEC</u>	Suitable for applications acc.	IEC/UL 62368-1	Audio/video, information and communication technology equipment - Part 1: Safety requirements

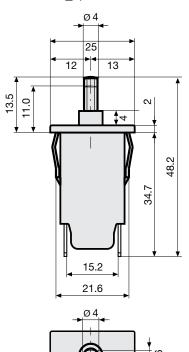
Compliances

The product complies with following Guide Lines

Identification	Details	Initiator	Description
C€	CE declaration of conformity	SCHURTER AG	The CE marking declares that the product complies with the applicable requirements laid down in the harmonisation of Community legislation on its affixing in accordance with EU Regulation 765/2008.
UK CA	UKCA declaration of conformity	SCHURTER AG	The UKCA marking declares that the product complies with the applicable requirements laid down in the British Amendment of Regulation (EC) 765/2008.
RoHS	RoHS	SCHURTER AG	Directive RoHS 2011/65/EU, Amendment (EU) 2015/863
5	China RoHS	SCHURTER AG	The law SJ / T 11363-2006 (China RoHS) has been in force since 1 March 2007. It is similar to the EU directive RoHS.
REACH	REACH	SCHURTER AG	On 1 June 2007, Regulation (EC) No 1907/2006 on the Registration, Evaluation, Authorization and Restriction of Chemicals 1 (abbreviated as "REACH") entered into force.

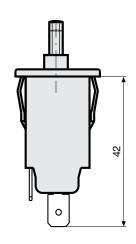
Dimension [mm]



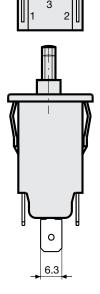


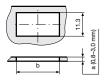
14 3.6

T11-611 >7,5A



T11-611N

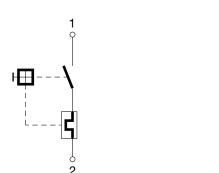




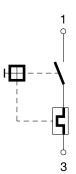
b
21,9
22,0
22,1
22,3
22,6

Diagrams

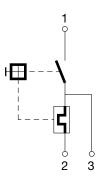
Rated current ≤7,5 A



Rated current >7,5 A



Shunt terminal T11-...N ≤6,5 A



Typical internal resistance per pole

Rated Current [A]	Internal Resistance [Ω]
0.05	380.000
0.50	5.200
1.00	1.350
2.00	0.300
3.00	0.130
4.00	0.080
5.00	0.040
6.00	0.040
7.00	0.020
8.00	0.012
9.00	0.012
10.00	0.011
11.00	0.0095
12.00	0.0095
13.00	0.0085
14.00	0.0085
15.00	0.0075
16.00	0.0075

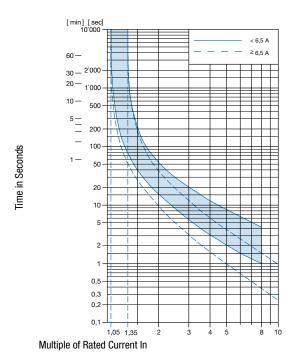
Effect of ambient temperature

The units are calibrated for an ambient temperature of $\pm 23^{\circ}$ C. To determine the rated current for a lower or higher ambient temperature, use a correction factor (typical value) from the table below:

Ambient Temperature [°C]	Correction factor
-5	0.87
0	0.90
+10	0.95
+23	1.00
+30	1.04
+40	1.10
+50	1.15
+60	1.20

Example: Rated current = 5 A, Environmental temperature = $40 \,^{\circ}\text{C}$, --> Correction factor = 1.1, Resulting current = $5.5 \,^{\circ}\text{A}$ --> Round to next higher rated current: $6 \,^{\circ}\text{A}$

Time-Current-Curves

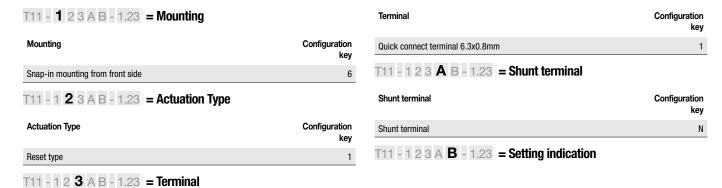


Config. Code

T11 - 1 2 3 A B - 1.23

Ambient temperature +23°

The characters are placeholders for the correspondingly keys of selections from the key tables.



Setting indication	Configuration key	Rated current	Configuration key
Setting indication	R	2.1 A	2.1
T11 - 1 2 3 A B - 1.23 = Rated current		2.3 A	2.3
- 123 AB - 1.25 = nateu current		2.5 A	2.5
Rated current	Configuration	2.8 A	2.8
	key	3.0 A	3
0.05 A	0.05	3.3 A	3.3
0.1 A	0.1	3.5 A	3.5
0.15 A	0.15	4.0 A	4
0.2 A	0.2	4.5 A	4.5
0.3 A	0.3	5.0 A	5
0.4 A	0.4	5.5 A	5.5
0.5 A	0.5	6.0	6
0.6 A	0.6	6.5 A	6.5
0.7 A	0.7	7.0 A	7
0.8 A	0.8	7.5 A	7.5
0.9 A	0.9	8.0 A	8
1.0	1	8.5 A	8.5
1.1 A	1.1	9.0 A	9
1.2 A	1.2	9.5 A	9.5
1.3 A	1.3	10.0 A	10
1.4 A	1.4	11.0 A	11
1.5 A	1.5	12.0 A	12
1.6 A	1.6	13.0 A	13
1.7 A	1.7	14.0 A	14
1.8 A	1.8	15.0 A	15
1.9 A	1.9	16.0 A	16
2.0 A	2	Other rated currents on request	

Variants

Other rated currents on request

Rated current	Construction variants		Config. Code	Order Number	
	Shunt terminal	Setting indication			
2.0 A			T11-611-2	4400.0002	
10.0 A			T11-611-10	4400.0030	
16.0 A			T11-611-16	4400.0034	
3.5 A			T11-611-3.5	4400.0200	

Most Popular.

Availability for all products can be searched real-time:https://www.schurter.com/en/Stock-Check/ Stock-Check-SCHURTER

Packaging Unit 100 Pcs