

S500

5 mm x 20 mm Fast-acting glass tube fuses









Product features

- · Fast-acting, low breaking capacity
- Optional axial leads available
- 5 mm x 20 mm physical size
- Glass tube with silver-plated (32-125 mA) and nickelplated (160 mA-10 A) endcaps
- Designed to IEC 60127-2/2 (160 mA-10 A)

2001g/10d to 120 00127 2/2 (100 11// 107)							
Electrical c haracteristics							
	1.5 ln	2.1 ln	2.7	5 In	4	10 ln	
l _n	min	max	min	max	min	max	max
32 mA-125 mA	60 min	30 min	10 ms	500 ms	3 ms	100 ms	20 ms
160 1601	co	20:	ΓΛ	2	10 222	200	20 200
160 mA-6.3 A	60 min	30 min	50 ms	2 sec	10 ms	300 ms	20 ms

8 A-10 A | 30 min | 30 min | 50 ms | 2 sec | 10 ms | 400 ms | 40 ms

Agency information

• cURus: File E19180, Guide JDYX2, JDYX8 • CSA Component Acceptance: File1803366

• SEMKO Approval: File 414552 • VDE Approval: File 40014109 BSI Approval: File KM55676 • IMQ Approval: File CA03.00097 CCC Approval: File 2005010207155694

Ordering information

· Specify product code

- Insert packaging code prefix before part number. E.g.. BK-S500-32-R
- Ratings above 6.3 A have a 0.8 mm diameter lead (axial lead)
- · Specify option code if desired
- · For axial leads, insert "V" between part number family and amp rating. E.g. S500-V-100-R

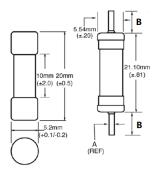
	Specifications											
	Voltage	Interrupting rating	Typical DC	Typical	Maximum							
Part n umber	rating	(A) at rated voltage	c old r esistance	m elting I ² t	v oltage	Agency a pprovals						
	Vac	(50 Hz) Vac	(Ω)*	AC†	drop (mV)‡	cURus	CSA	CCC	BSI	VDE	SEMKO	IMQ
S500-32-R	250	35	290	0.00002	13000							
S500-40-R	250	35	210	0.00006	11500							
S500-50-R	250	35	150	0.00010	10500							
S500-63-R	250	35	113	0.00020	9800							
S500-80-R	250	35	22	0.0008	3000							
S500-100-R	250	35	18	0.0013	2800							
S500-125-R	250	35	11	0.0034	2200							
S500-160-R	250	35	9.1	0.008	2000	Х	Х	Х	Х	Х	Х	Х
S500-200-R	250	35	6.8	0.016	1700	Х	Х	Х	Х	Х	Х	Х
S500-250-R	250	35	4.3	0.28	1400	Х	Х	Х	Х	Х	Х	Х
S500-315-R	250	35	3.1	0.58	1300	Х	Х	Х	Х	Х	Х	Х
S500-400-R	250	35	2.0	0.18	1100	Х	Х	Х	Х	Х	Х	X
S500-500-R	250	35	0.26	0.18	220	Х	Х	Х	Х	Х	Х	X
S500-630-R	250	35	0.20	0.35	220	Х	Х	Х	Х	Х	Х	X
S500-800-R	250	35	0.14	0.67	190	Х	Χ	Χ	Х	Χ	Х	X
S500-1-R	250	35	0.125	0.60	200	Х	Χ	Χ	Χ	Χ	Х	X
S500-1.25-R	250	35	0.096	0.84	200	Х	Χ	Χ	Χ	Χ	Х	X
S500-1.6-R	250	35	0.066	1.6	190	X	Χ	Х	Х	Χ	X	X
S500-2-R	250	35	0.043	4.2	150	X	Χ	Х	Х	Χ	X	X
S500-2.5-R	250	35	0.034	6.1	150	X	Χ	Х	Х	Χ	X	X
S500-3.15-R	250	35	0.025	13	130	X	Χ	Х	Х	Χ	X	X
S500-4-R	250	40	0.021	22	130	X	Χ	Х	Х	Χ	X	X
S500-5-R	250	50	0.014	42	120	X	Χ	Х	Х	Χ	X	Х
S500-6.3-R	250	63	0.010	69	120	Х	Х	Х	Х	Χ	Х	Х
S500-8-R	250	80	0.010	N/A	120	X	Х		Х	Х	X	
S500-10-R	250	100	0.008	N/A	120	X	Х		Х	Χ	Х	

DC cold resistance (Measured at <10% of rated current)
Typical melting I°t (I°t was measured at listed interrupting rating and rated voltage)
Maximum voltage drop (Voltage drop was measured at +20 °C ambient temperature at rated current)
perating temperature: -40 °C to +125 °C with proper derating factor

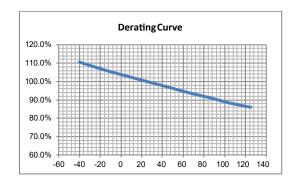


Dimensions - mm

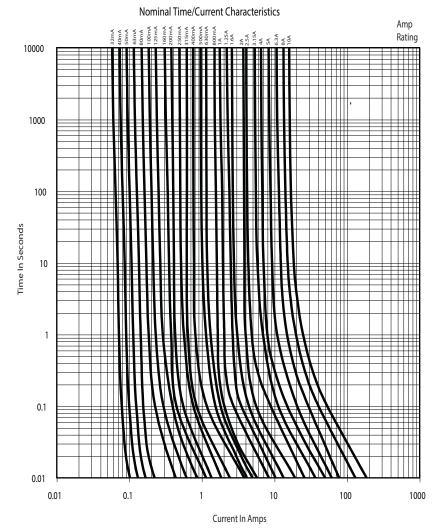
Drawing Not to Scale



Dimension A (REF): 0.65 mm (0.5 A-6.3 A), 0.80 mm(8 A-10 A) Dimension B: For BK/packaging, 38.1 ± 0.38 mm For TR2/ packaging, 15.8 ± 2 mm



Time-current Curve



Packaging c ode				
Packaging p re fix	Description			
BK	100 fuses packed into a cardboard carton			
BK1	1,000 fuses packed in a poly bag (cartridge only)			
TR2	1,500 fuses packed in a tape and reel (axial lead only)			
Blank	5 fuses packed in a tin (cartridge only)			

Option c ode					
Option c ode	Description				
V	Axial leads				

Life Support Policy: Eaton does not authorize the use of any of its products for use in life support devices or systems without the express written approval of an officer of the Company. Life support systems are devices which support or sustain life, and whose failure to perform, when properly used in accordance with instructions for use provided in the labeling, can be reasonably expected to result in significant injury to the user.

Eaton reserves the right, without notice, to change design or construction of any products and to discontinue or limit distribution of any products. Eaton also reserves the right to change or update, without notice, any technical information contained in this bulletin.

Eaton

Electronics Division

1000 Eaton Boulevard Cleveland, OH 44122 United States eaton.com/electronics

© 2021 Eaton All Rights Reserved Printed in USA Publication No. 2052 PCN21015 October 2021

Eaton is a registered trademark.

All other trademarks are property of their respective owners.

