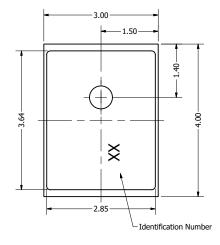


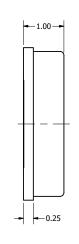
|  |                  |               | 1        |           |  |
|--|------------------|---------------|----------|-----------|--|
|  | Part Number:     |               | DRAWN    | 4/25/2046 |  |
|  | N 4 N 4 O 4      | 2602 5        | CJ       | 4/25/2016 |  |
|  | MM0 <del>4</del> | 2602-5        | CHECKED  | 4/25/2016 |  |
|  |                  |               | P.D      |           |  |
|  | Description:     | 1S Microphone | APPROVED | 4/25/2016 |  |
|  | Digital MEN      |               | J.S      | 7/23/2010 |  |

This document contains data proprietary to DB Unlimited. Any use or reproduction, in any form, without prior written permission of DB Unlimited is prohibited. All terms and conditions can be found at www.dbunlimitedco.com

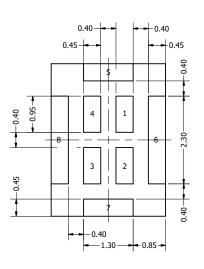
## Top View



## Side View



## **Bottom View**



| PIN 1 | PIN 2  | PIN 3 | PIN 4  | PIN 5 | PIN 6 | PIN 7 | PIN 8 |
|-------|--------|-------|--------|-------|-------|-------|-------|
| CLOCK | OUTPUT | VDD   | LR SEL | GND   | GND   | GND   | GND   |

| Items                           | Specifications     | Conditions |  |   |            |          |  |
|---------------------------------|--------------------|------------|--|---|------------|----------|--|
| Directivity                     | Omnidirectional    |            |  |   |            |          |  |
| Sensitivity                     | -26                | dB         | REVISION HISTORY                                       |   |            |          |  |
| Frequency Range                 | 100 ~ 7,000        | Hz         | REV  | DESCRIPTION   | DATE       | APPROVED |  |
| Rated Voltage                   | 2.1                | V          |  | Released from Engineering                           | 4/25/2016  | J.S.     |  |
| Voltage Range                   | 1.64 ~ 3.6         | V          | 1  | Updated max rated current, SLEEP current, dimension | 12/21/2017 | C.E.     |  |
| Max. Rated Current              | 800                | μА         |  | callout, PIN table                                  |            | C.E.     |  |
| Storage Temperature             | -40 ~ +125         | °C         | NOTES  |   |            |          |  |
| Operating Temperature           | -40 ~ +100         | °C         | All dimensions are in mm unless otherwise noted        |   |            |          |  |
| Signal to Noise Ratio           | 58                 | dBA        | 2) All tolerances are ± 0.15 mm unless otherwise noted |   |            |          |  |
| Max. Rated Current (SLEEP mode) | 50                 | μА         | 3) All parts meet RoHS                                 |   |            |          |  |
| Mount Type                      | Surface Mount      |            | 4) Subject to change or redrawn without notice         |   |            |          |  |
| Connection Method               | Surface Mount Pads |            |  |   |            |          |  |
|                                 |                    | 2          | A .  | 2   |            | 1        |  |