

### Helping Customers Innovate, Improve & Grow

Table 1. Electrical Performance								
Parameter	Symbol	Min.	Тур	Max	Units			
Nominal Frequency	F <sub>NOM</sub>	8.000		60.000	MHz			
Mode		Fundan	Fundamental or 3rd Overtone					
Operating Temperature Range	T <sub>OP</sub>	0/70, -	°C					
Stability Over T <sub>OP</sub> <sup>1</sup>	F <sub>STAB</sub>	±10		±100	ppm			
Frequency Tolerance <sup>2</sup>	F <sub>TOL</sub>		±10	±20	ppm			
Load Capacitance	C <sub>L</sub>	6		32	pF			
Shunt Capacitance	C <sub>o</sub>			5	pF			
Drive Level			10	100	uW			
Aging / 1st year (at 25 °C)	F <sub>AGE</sub>			±5	ppm			
Insulation Resistance		500			MOhm			
Storage Temperature	T <sub>sto</sub>	-40		90	°C			
Equivalent Series Resistance								
Crystal Frequency 8.000MHz-12.000MHz 12.001MHz-16.000MHz 16.001MHz-20.000MHz 20.001MHz-60.000MHz	ESR			100 80 70 50	Ohm			

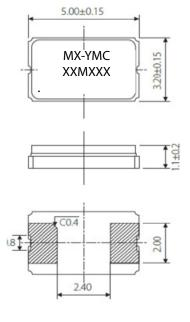
#### Notes:

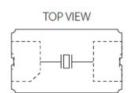
- 1. Referenced to the Frequency at 25 °C.
- 2. Frequency measured at 25 °C  $\pm$  3 °C.

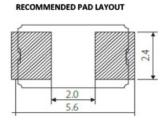
Product is compliant to RoHS directive and fully compatible with lead free assembly.



# **Package Drawing**







#### All Dimensions in mm

#### **Part Marking:**

MX = VXM1 Product Family

Y = Year

M = Month

A = January

B = February

C = March

D = April

E = May

F = June

G = July

H = August I = September

J = October

K = November

L = December

C = Manufacuting Location

XXMXXX = frequency

Table 2. Environmental Compliance							
Parameter	Conditions						
Mechanical Shock	MIL-STD-883, Method 2002, Condition B						
Mechanical Vibration	MIL-STD-883, Method 2007, Condition A						
Temperature Cycle	MIL-STD-883, Method 1010, Condition B						
Solderability	MIL-STD-202-210, Condition B						
Gross and Fine Leak	MIL-STD-883, Method 1014						
Altitude	MIL-STD-883, Method 1001, Condition B						
Moisture Sensitivity Level	MSL 1						
Contact Pads	Gold (0.3 um min) over Nickel						
Weight	38 mg						

# Reliability & IR Compliance

# Solderprofile:

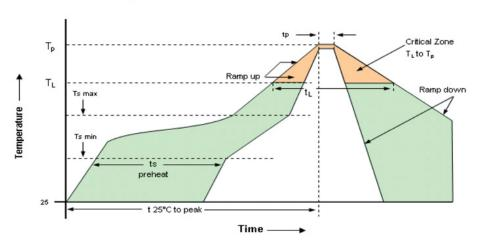
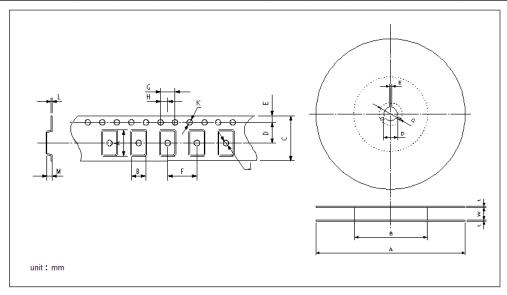


Table 2: Reflow Profile							
Parameter	Symbol	Value					
PreHeat Time Ts-min Ts-max	t <sub>s</sub>	60 sec Min, 260 sec Max 150°C 200°C					
Ramp Up	$R_{UP}$	3 °C/sec Max					
Time Above 217 °C	t <sub>L</sub>	60 sec Min, 150 sec Max					
Time To Peak Temperature	$T_{AMB-P}$	480 sec Max					
Time at 260 °C	t <sub>p</sub>	30 sec Max					
Ramp Down	R <sub>DN</sub>	6 °C/sec Max					

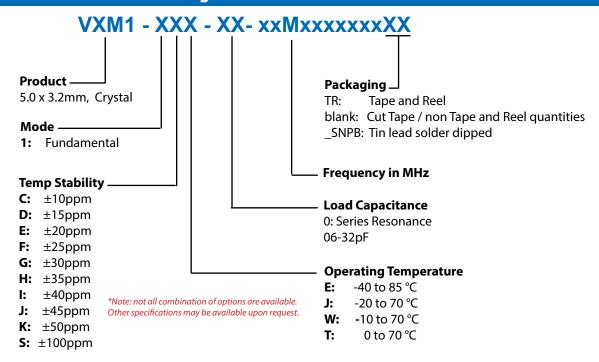
Pads are Au over Ni and compatible with either SnPb or Pb free attachment. MSL: 1

### **Tape & Reel**

Table	Table 7. Tape and Reel Dimensions (mm)																	
Tape Reel																		
Α	В	С	D	Е	F	G	Н	J	К	L	М	Α	В	С	D	Е	W	Т
5.25	3.45	12.0	5.5	1.75	8.0	4.0	2.0	1.5	1.5	0.3	1.1	178	180	21.0	13.0	2.0	12.4	2.0



# **Ordering Information**



### **Example:**

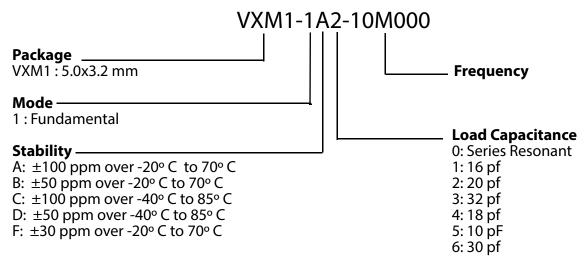
VXM1-1EE-12-25M0000000TR Tape and Reel VXM1-1EE-12-25M0000000 Cut Tape

VXM1-1EE-12-25M0000000\_SNPB Tin lead solder dipped

### **Revision History**

Revision Date	Approved	Description
August 29, 2016	RC	Initial datasheet for factory approval and release to customer.
August 10, 2018	FB	Update logo and contact infromation, add "SNPBDIP" ordering option
June 07, 2019	FB	Update logo and contact information, add Table 2 Environmental compliance, change "SNPBDIP" to "SNPB"
April 30, 2020	FB	Add tape and reel ordering option

## Previous Ordering Information for Reference Only Do Not Use to Build a New Part Number



The ordering codes for the VXM1 were changed in 2016. If you had ordered a specific code based off this ordering method, it is still available for purchase under the old code however no new part numbers will be created using this system.

Due to the change in the 8th character from numeric to alphabetic, there is no opportunity for overlap between the two ordering methods.

### **Contact Information**

#### USA:

100 Watts Street Mt Holly Springs, PA 17065 Tel: 1.717.486.3411

Fax: 1.717.486.5920

### Europe:

Landstrasse 74924 Neckarbischofsheim Germany Tel: +49 (0) 7268.801.0

Tel: +49 (0) 7268.801.0 Fax: +49 (0) 7268.801.281



Information contained in this publication regarding device applications and the like is provided only for your convenience and may be superseded by updates. It is your reasonability to ensure that your application meets with your specifications. MICROCHIP MAKES NO REPRESENTATION OR WARRANTIES OF ANY KIND WHETHER EXPRESS OR IMPLIED, WRITTEN OR ORAL, STATUTORY OR OTHERWISE, RELATED TO THE INFORMATION INCLUDING, BUT NOT LIMITED TO ITS CONDITION, QUALITY, PERFORMANCE, MERCHANTABILITY OR FITNESS FOR PURPOSE. Microchip disclaims all liability arising from this information and its use. Use of Microchip devices in life support and/or safety applications is entirely at the buyer's risk, and the buyer agrees to defend, indemnify and hold harmless Microchip from any and all damages, claims, suits, or expenses resulting from such use. No licenses are conveyed, implicitly, or otherwise, under any Microchip intellectual property rights unless otherwise stated.

#### Trademarks

The Microchip and Vectron names and logos are registered trademarks of Microchip Technology Incorporated in the U.S.A. and other countries.