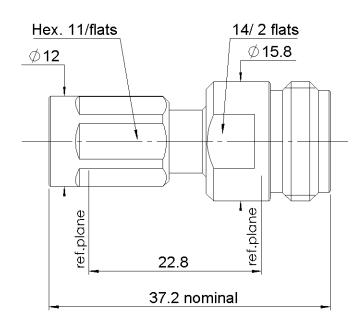
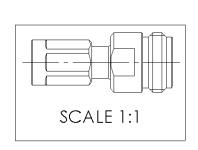


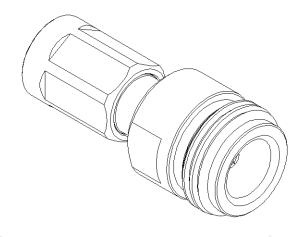
NEX10 MALE - N FEMALE ADAPTER



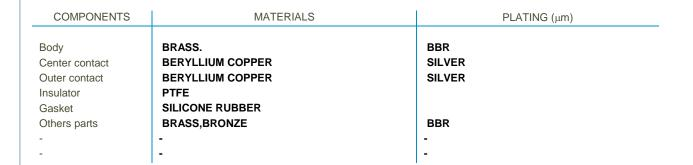
PAGE 1/2 ISSUE 30-01-18B SERIES ADAPTER PART NUMBER R191630007







All dimensions are in mm. Tolerances according ISO 2768 m-H





# **Technical Data Sheet**

NEX10 MALE - N FEMALE ADAPTER

PAGE <b>2/2</b>	ISSUE <b>30-01-18B</b>	SERIES ADAPTER	PART NUMBER <b>R191630007</b>
-----------------	------------------------	-------------------	-------------------------------

#### **PACKAGING**

1	Contact us	Contact us
Standard	Unit	Other

### **ELECTRICAL CHARACTERISTICS**

Impedance 50 Ω Frequency 0-11 GHz VSWR 1.02 0.0150

x F(GHz) Maxi + √F(GHz) dB Maxi Insertion loss 0.05 RF leakage - ( NA - F(GHz)) dB Maxi Voltage rating Dielectric withstanding voltage Veff Maxi 500

Veff mini 1500 Insulation resistance 5000  $M\Omega$  mini

### **MECHANICAL CHARACTERISTICS**

Center contact retention

Axial force - Mating End N mini 27 Axial force - Opposite end 27 N mini Torque NΑ N.cm mini

Recommended torque

NEX<sub>10</sub> 150 Mating N.cm 0 N.cm 0 N.cm Panel nut NA N.cm

Mating life 100 Cycles mini 27.9650 Weight

### **ENVIRONMENTAL**

Operating -55~+125 °C Hermetic seal Panel leakage NA Atm.cm3/s NA

## **SPECIFICATION**

**OTHER CHARACTERISTICS** PIM<=-123dBm, 2 carriers of +43dBm