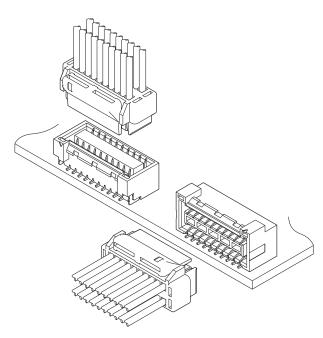


GHD CONNECTOR/GOLD-PLATED PRODUCT



1.25mm pitch/Disconnectable Crimp style connectors



To meet the requirement of the high density mounting on PC board of flat panel TV, AV equipments etc., this connector is designed to the double-row type of 1.25 mm pitch.

Its operability is very well, in spite of the small size.

- Secure lock device
- · Low insertion force
- · Prevention of contact deformation
- · Suction area for picking up

Specifications -

- · Current rating: 1.0 A AC, DC (AWG #26)
- · Voltage rating: 50 V AC, DC
- · Temperature range: -25°C to +85°C

(including temperature rise in applying

electrical current)

· Contact resistance:

Initial value/ Top entry type: $30 \text{ m}\Omega$ max.

Side entry type: $50 \text{ m} \Omega$ max

After environmental tests/ Top entry type: $50 \text{ m}\,\Omega$ max.

Side entry type: $70 \text{ m} \Omega$ max

- Insulation resistance: 100 M Ω min.
- Withstanding voltage: 500 VAC/minute
 Applicable wire: Conductor size/ AWG #32 to #26

Insulation O.D./ 0.4 to 1.0 mm

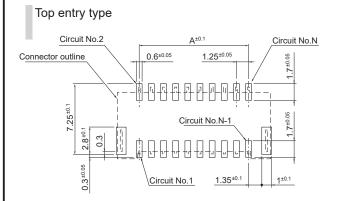
*In using the products,refer to "Handling Precaution for Terminal and Connector" described on our website (Technical documents of Product information page)

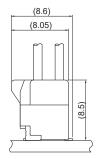
- * Contact JST for details.
- * RoHS2 compliance.

Standards -

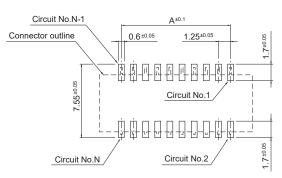
Recognized E60389

PC board layout and Assembly layout

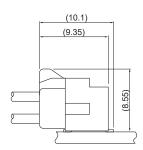




Side entry type



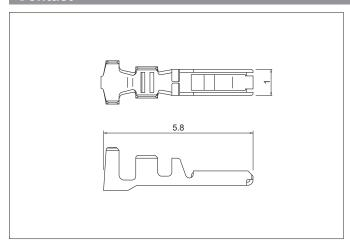
(Mating side faces to this side)



- Note: 1. The above figure is the figure viewed from the connector mounting side
 - Tolerance for the centers of pattern on PCB is ±0.05, and shall be not cumulative more than ±0.1.
 The dimensions above should serve as a guideline. Contact JST for details.

GHD CONNECTOR/GOLD-PLATED PRODUCT

Contact



Model No.	Applicable wire		Insulation O.D.	O'ty/rool	
	mm²	AWG#	(mm)	Q'ty/reel	
SGHD-002GA-P0.2	0.05 ~ 0.13	30~26	0.76~1.0	20,000	
SGHD-003GA-P0.2	0.032~0.08	32~28	0.4 ~0.8	28,000	

Material and Finish

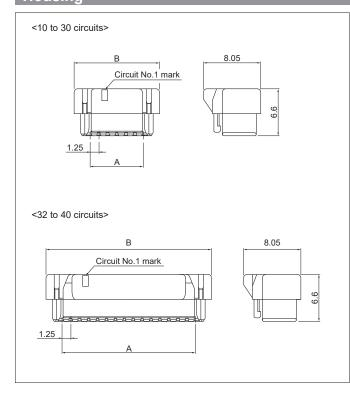
Phosphor bronze, nickel-undercoated, selective gold-plated

RoHS2 compliance

	Crimping		Applicator	
Contact	machine	Crimp applicator	Dies	Crimp applicator with dies
SGHD-002GA-P0.2	AP-K2N	MKS-L-10-3	MK/SSHL-002-02	APLMK SSHL002-02
		_	_	_
SGHD-003GA-P0.2		MKS-L-10-3	MK/SGHD-003-02	APLMK SGHD003-02
		_	_	_

Note: Contact JST for fully automatic crimping applicator.

Housing



No. of	Madal Na	Dimensions (mm)		Q'ty/
circuits	Model No.	Α	В	bag
10	GHDR-10V-S-1 (F)	5.00	9.50	1,000
12	GHDR-12V-S-1 (F)	6.25	10.75	1,000
14	GHDR-14V-S-1 (F)	7.50	12.00	1,000
16	GHDR-16V-S-1 (F)	8.75	13.25	1,000
18	GHDR-18V-S-1 (F)	10.00	14.50	1,000
20	GHDR-20V-S-1 (F)	11.25	15.75	1,000
22	GHDR-22V-S-1 (F)	12.50	17.00	1,000
24	GHDR-24V-S-1 (F)	13.75	18.25	1,000
26	GHDR-26V-S-1 (F)	15.00	19.50	1,000
28	GHDR-28V-S-1 (F)	16.25	20.75	1,000
30	GHDR-30V-S-1 (F)	17.50	22.00	1,000
32	GHDR-32V-S-1 (F)	18.75	23.25	1,000
36	GHDR-36V-S-1 (F)	21.25	25.75	1,000
38	GHDR-38V-S-1 (F)	22.50	27.00	1,000
40	GHDR-40V-S-1 (F)	23.75	28.25	1,000

Material

PBT, UL94V-0, natural (white)

RoHS2 compliance

<For reference> As the color identification,

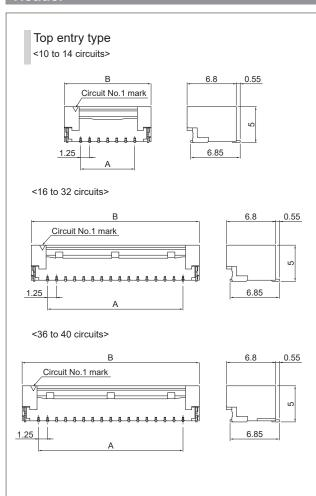
the following alphabet shall be put in the underlined part. For availability, delivery and minimum order quantity, contact JST.

ex. GHDR-20V-<u>S</u>-1(F)

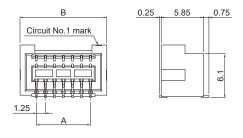
S...natural (white) LE...light blue MG...moss green DPK...dark pink

GHD CONNECTOR/GOLD-PLATED PRODUCT

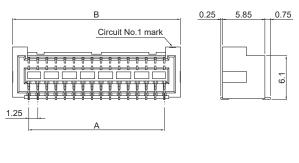
Header







<16 to 40 circuits>



No. of	Model No.	Dimensions (mm)		Q'ty/
circuits		Α	В	reel
10	BM10B-GHDS-G-TF	5.00	9.50	1,250
12	BM12B-GHDS-G-TF	6.25	10.75	1,250
14	BM14B-GHDS-G-TF	7.50	12.00	1,250
16	BM16B-GHDS-G-TF	8.75	13.25	1,250
18	BM18B-GHDS-G-TF	10.00	14.50	1,250
20	BM20B-GHDS-G-TF	11.25	15.75	1,250
22	BM22B-GHDS-G-TF	12.50	17.00	1,250
24	BM24B-GHDS-G-TF	13.75	18.25	1,250
26	BM26B-GHDS-G-TF	15.00	19.50	1,250
28	BM28B-GHDS-G-TF	16.25	20.75	1,250
30	BM30B-GHDS-G-TF	17.50	22.00	1,250
32	BM32B-GHDS-G-TF	18.75	23.25	1,250
36	BM36B-GHDS-G-TF	21.25	25.75	1,250
38	BM38B-GHDS-G-TF	22.50	27.00	1,250
40	BM40B-GHDS-G-TF	23.75	28.25	1,250

Material and Finish

Contact: Phosphor bronze, nickel-undercoated, gold-plated

Housing: PA 9T, UL94V-0, natural (ivory)
Reinforcement: Brass, copper-undercoated, tin-plated (reflow treatment)

RoHS2 compliance This product displays (LF)(SN) on a label.

As the color identification, <For reference> the following alphabet shall be put in the underlined part. For availability, delivery and minimum order quantity, contact JST.

BM20B-GHDS-G-TF

S...natural (white) LE...light blue MG...moss green DPK...dark pink

PA 9T type

No. of	Model No.	Dimensions (mm)		Q'ty/
circuits		Α	В	reel
10	SM10B-GHDS-A-GAN-TF	5.00	9.50	900
12	SM12B-GHDS-A-GAN-TF	6.25	10.75	900
14	SM14B-GHDS-A-GAN-TF	7.50	12.00	900
16	SM16B-GHDS-A-GAN-TF	8.75	13.25	900
18	SM18B-GHDS-A-GAN-TF	10.00	14.50	900
20	SM20B-GHDS-A-GAN-TF	11.25	15.75	900
22	SM22B-GHDS-A-GAN-TF	12.50	17.00	900
24	SM24B-GHDS-A-GAN-TF	13.75	18.25	900
26	SM26B-GHDS-A-GAN-TF	15.00	19.50	900
28	SM28B-GHDS-A-GAN-TF	16.25	20.75	900
30	SM30B-GHDS-A-GAN-TF	17.50	22.00	900
36	SM36B-GHDS-A-GAN-TF	21.25	25.75	900
38	SM38B-GHDS-A-GAN-TF	22.50	27.00	900
40	SM40B-GHDS-A-GAN-TF	23.75	28.25	900

Material and Finish

Contact: Phosphor bronze, nickel-undercoated, selective gold-plated Housing: PA 9T, UL94V-0, natural (ivory)

RoHS2 compliance

LCP type

No. of	IVIOGEI NO.	Dimensions (mm)		Q'ty/
circuits		Α	В	reel
12	SM12B-GHDS-GAN-TF	6.25	10.75	900
20	SM20B-GHDS-GAN-TF	11.25	15.75	900
22	SM22B-GHDS-GAN-TF	12.50	17.00	900
30	SM30B-GHDS-GAN-TF	17.50	22.00	900

Material and Finish

Contact: Phosphor bronze, nickel-undercoated, selective gold-plated Housing: LCP, UL94V-0, natural (ivory)