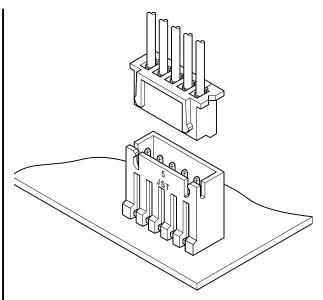


XH CONNECTOR (High box type)

2.5 mm pitch/Disconnectable Crimp style connectors



XH connector high box type, with 17.0 mm mounting height and with 5.8 mm thickness.

- Header for 2.5 mm pitch XH connector for use specifically with resin coated ("potted") PC boards
- Interchangeability

Specifications -

• Current rating: 3 A AC/DC (AWG #22)

• Voltage rating: 250 V AC/DC

Temperature range: -25°C to +85°C

(including temperature rise in applying

electrical current)

• Contact resistance: Initial value/ $10 \text{ m}\Omega$ max.

After environmental tests/ 20 m Ω max.

• Insulation resistance: 1,000 M Ω min.

• Withstanding voltage: 1,000 VAC/minute

• Applicable wire: AWG #30 to #22

• Applicable PC board thickness: 1.6 mm

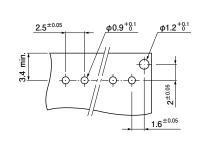
- * In using the products, refer to "Handling Precautions for Terminals and Connectors" described on our website (Technical documents of Product information page).
- * RoHS2 compliance
- * Dimensional unit: mm
- * Contact JST for details.

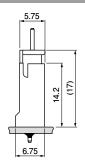
Standards -

Recognized E60389

⊕ Certified LR20812

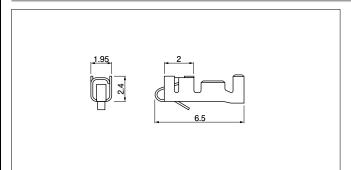
PC board layout and Assembly layout





- Note: 1. The above figure is the figure viewed from the connector mounting side.
 - 2. Tolerances are non-cumulative: ± 0.05 mm for all centers.
 - 3. Hole dimensions differ according to the type of PC board and piercing method. If PC boards made of hard material are used, the hole dimensions should be larger. The dimensions above should serve as a guideline. Contact JST for details.

Contact



	Model No.	Applicable wire		Insulation O.D. (mm)	Q'ty/	
		mm ²	AWG#	Ilisulation O.D. (IIIII)	reel	
	SXH-001T-P0.6	0.08 to 0.33	28 to 22	0.9 to 1.9	8.000	
-	SXH-002T-P0.6	0.05 to 0.13	30 to 26	0.9 to 1.3	0,000	

Material and Finish

Phosphor bronze, tin-plated (reflow treatment)

RoHS2 compliance

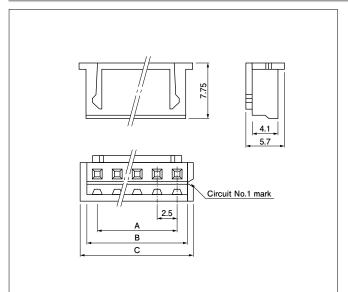
- Note: 1. Contact JST if you requier gold-plated contacts or contacts made of brass.
 - Contact JST also if you require shielded wires, thin wires or other special wires.

	Crimping	Applicator			
Contact	machine	Crimp applicator	Dies	Crimp applicator with dies	
SXH-001T-P0.6	AP-K2N	MKS-L	MK/SXH-001-06	APLMK SXH001-06	
SXH-002T-P0.6	AF-NZIN		MK/SXH-002-06	APLMK SXH002-06	
				l .	

Note: Contact JST for fully automatic crimping applicator.

XH CONNECTOR (High box type)

Housing



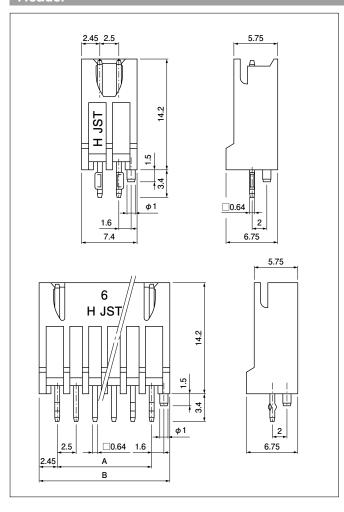
No. of	Model No.	D	Q'ty/		
circuits		Α	В	С	bag
2	XHP-2	2.5	5.7	7.3	1,000
3	XHP-3	5.0	8.2	9.8	1,000
4	XHP-4	7.5	10.7	12.3	1,000
5	XHP-5	10.0	13.2	14.8	1,000
6	XHP-6	12.5	15.7	17.3	1,000
7	XHP-7	15.0	18.2	19.8	1,000
8	XHP-8	17.5	20.7	22.3	1,000
9	XHP-9	20.0	23.2	24.8	1,000
10	XHP-10	22.5	25.7	27.3	1,000

Material and Finish

PA 6, UL94V-0, natural (white)

RoHS2 compliance

Header



No. of	Model No.	Dimensions (mm)		O'ty/boy	
circuits		Α	В	Q'ty/box	
2	BH2B-XH-2	2.5	7.4	700	
3	BH3B-XH-2	5.0	9.9	500	
4	BH4B-XH-2	7.5	12.4	300	
5	BH5B-XH-2	10.0	14.9	300	
6	BH6B-XH-2	12.5	17.4	250	
7	BH7B-XH-2	15.0	19.9	200	
8	BH8B-XH-2	17.5	22.4	150	
9	BH9B-XH-2	20.0	24.9	150	
10	BH10B-XH-2	22.5	27.4	150	

Material and Finish

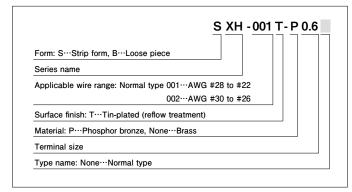
Post: Copper alloy, copper-undercoated, tin-plated (reflow treatment) Wafer: Glass-filled PA 66, UL94V-0, natural (ivory)

RoHS2 compliance This product displays (LF)(SN) on a label.


XH CONNECTOR (High box type)

Model number allocation

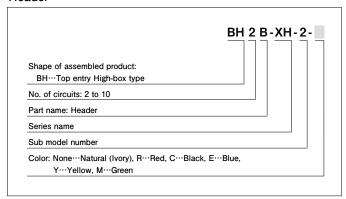
Contact



Housing



Header



Note: Depending on the colors, it may take some time for delivery.