


Datasheet standexelectronics.com

MFM7-DHS1-5KCD4

Dual Output Hall Switch Sensor

- > Dual output hall switch
- > 55 gauss operate (1 output for N pole, 1 output for S pole)
- > NPN output with 5k pull up resistor
- > Plastic .7" flange mount 1.5" long housing
- > Deutsch DT04 4 pin with 5" 20 AWG XLPE



CUSTOMER FOCUSED ENGINEERING + MODULAR DESIGN

Part Description: MFM7 - DHS1 - 5KCD4

Housing	Sensor Type & Function	Electrical Option	Connection Type	
Glass Filled Nylon <u>F</u> lange <u>M</u> ount Ø <u>.7</u> " x 1.5"	<u>D</u> ual Output <u>H</u> all <u>S</u> witch Sensor	NPN, <u>5k</u> Pull Up Resistor	<u>D</u> eutsch DT <u>4</u> pin w/5" 20AWG XLPE	

Modify, update, or enhance any sensor with our modular features and functionality.

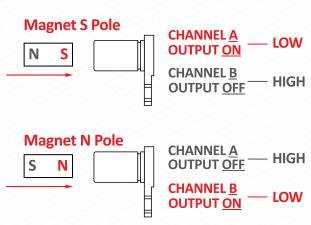
HOUSING -Aluminum, stainless steel, plastic, threaded, flange mount, customer specific

ELECTRICAL - Every sensor function available in various electrical options (NPN, PNP, TTL, etc.)

CONNECTION - Deutsch, Amphenol, many other brands, free end wires, piqtails, any length

Need a Custom Sensor Solution?... Send us your application specific requirements at <u>sensorso.com</u>

'Dual Output' Hall Switch Sensor



Type - DHS

DESCRIPTION

- Sensor produces dual pulsing outputs, 1 South Pole and 1 North Pole.
- Functions as directional limit switch when magnets are mounted at each end of range of motion.
- No orientation required. Use lock nuts to set air gap within range of target magnets.
- South Pole element is located closer to sensor face and will detect at a slightly greater operate gap.
- Note: Operate and release gaps are dependent on the size, material, grade, and temperature of the target magnet.

FEATURES

- True Zero Speed
- Greater Detection Gap Than Standard DHS Sensor
- Rugged, Sealed Housing
- Solid State (Nothing to wear out!)



Rev BBD Page 1



Datasheet standexelectronics.com

MFM7-DHS1-5KCD4 Dual Output Hall Switch Sensor

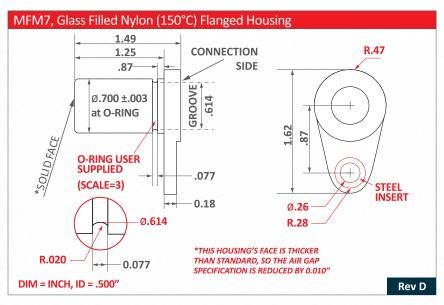
Note: Check our website or contact us to see all of our Options, including more and less sensitive choices.

Electrical Specifications	Conditions	Min	Max	Unit
Temperature Range*	Operating	-40	+110*	Deg C
Supply Voltage, Vcc	Over temperature	+4.5	+28	Volts DC
Supply Current, Output Off	Into Vcc	+4	+14	mA
Frequency Range		0	20	kHz
Internal Pull Up Resistor	Vcc to Vout	4.9	5.1	kOhms
Saturation Voltage Low 100% tested at 20°C before shipping	Vcc=12V, Rload >100k	0	.4	Volts
Saturation Voltage High 100% tested at 20°C before shipping	Vcc=12V, Rload >100k	11.5	12	Volts
Output Rise Time 10-90%	C < 100pF	-	8.0	μS
Output Fall Time 90-10%	C < 100pF	-	2.0	μS
ESD **	Nondestructive	-	8000	Volts
EMI **	20k to 1 G Hz	-	100	V/M

^{*} T max = 150°C is available, contact factory.

** Specifications not available at release.

Rev B



Absolute Max Limits	Min	Max	Unit
Supply Voltage, Vcc	-15	+28	Volts DC
Voltage Applied to Output	-0.3	+28	Volts
Current Into Output	-	25	mA
Current Out of Output	-	Vcc/5k	mA
Load Dump, 40 mS Rs = 20	-	60	Volts

Environmental Specifications			
Corrosion Resistance	500 hours salt spray ASTM B-117		
Installation Torque	15 Foot-Pounds Maximum		
Enclosure	Nema 1,3,4,6,13 & IEC IP67		
Vibration	10 G's 10 to 2000 Hz Sinusodal		
Mechanical Shock	50 G's, 11 mS Half-Sine		

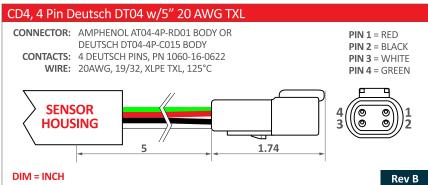
Magnetic Characteristics	Min	Тур	Max
Operate Point Over Temp 100% tested at 20°C before shipping	15 G	55 G	76 G
Release Point Over Temp	5 G	35 G	57 G
Hysteresis Over Temp	5 G	20 G	28 G
Inside Depth to N pole Element	-	.060"	-
Inside Depth to S pole Element	-	.090"	-



Datasheet standexelectronics.com

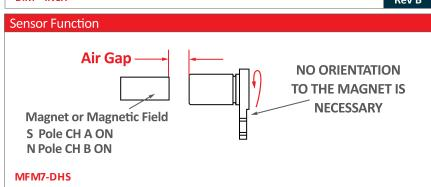
MFM7-DHS1-5KCD4

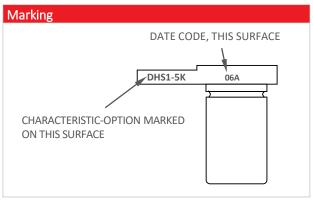
Dual Output Hall Switch Sensor

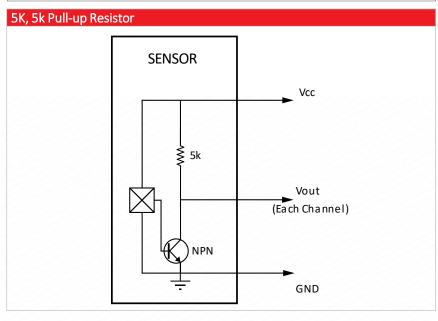


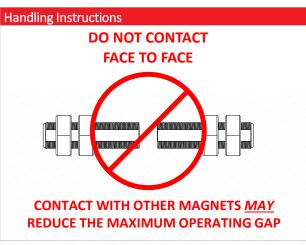


Date Code 'Y	YM' YY	YY = YEAR, M = MONTH		
A JAN	D APR	H JUL	L OCT	
B FEB	E MAY	J AUG	M NOV	
C MAR	G JUN	K SEP	N DEC	









Please note: All technical specifications on this series datasheet refer to the standard product range. Modifications in the sense of technical progress are reserved. For general information only. For more specific information, please consult the product datasheet, available upon request.

This series datasheet could contain technical inaccuracies or typographical errors. Changes are periodically made to the information herein. These change will be incorporated in future revisions.

 $For deviating \ values, most \ current \ specifications \ and \ products \ please \ contact \ your \ nearest \ sales \ office.$

Rev BBD Page 3