

MP3505W THRU MP3510W

# SINGLE-PHASE GLASS PASSIVATED SILICON BRIDGE RECTIFIER

VOLTAGE RANGE 50 to 1000 Volts CURRENT 35 Amperes

### **FEATURES**

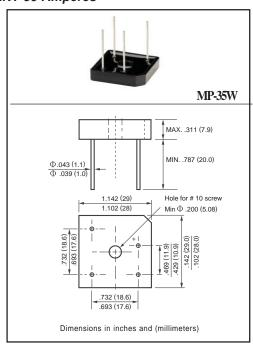
- \* Superior thermal desing
- \* 300 amperes surge rating
- \* 1/4" universal faston terminal
- \* Hole thru for # 10 screw

### **MECHANICAL DATA**

- \* UL listed the recognized component directory, file #E94233
- \* Epoxy: Device has UL flammability classification 94V-O

### MAXIMUM RATINGS AND ELECTRICAL CHARACTERISTICS

Ratings at  $25\,^{\circ}\text{C}$  ambient temperature unless otherwise specified. Single phase, half wave, 60 Hz, resistive or inductive load. For capacitive load, derate current by 20%.



#### MAXIMUM RATINGS (At TA = 25°C unless otherwise noted)

RATINGS	SYMBOL	MP3505W	MP351W	MP352W	MP354W	MP356W	MP358W	MP3510W	UNITS
Maximum Recurrent Peak Reverse Voltage		50	100	200	400	600	800	1000	Volts
Maximum RMS Bridge Input Voltage	VRMS	35	70	140	280	420	560	700	Volts
Maximum DC Blocking Voltage	VDC	50	100	200	400	600	800	1000	Volts
Maximum Average Forward Rectified Output Current at Tc = 55°C	lo	35.0						Amps	
Peak Forward Surge Current 8.3 ms single half sine-wave superimposed on rated load (JEDEC method)	IFSM	400						Amps	
Typical Current Squarad Time	l <sup>2</sup> t	664					A <sup>2</sup> /Sec		
Operating and Storage Temperature Range	TJ,TSTG	-55 to + 175						٥C	

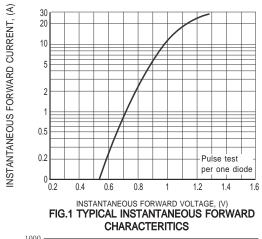
### **ELECTRICAL CHARACTERISTICS** (At TA = 25°C unless otherwise noted)

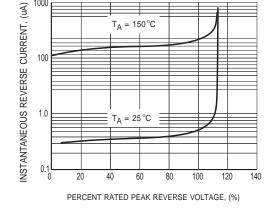
CHARACTERISTICS	SYMBOL	MP3505W	MP351W	MP352W	MP354W	MP356W	MP358W	MP3510W	UNITS	
Maximum Forward Voltage Drop per element at	VF	1.05							Volts	
Maximum Reverse Current at Rated	@Ta = 25°C	lo.		0.5						uAmps
DC Blocking Voltage per element	@Ta = 150°C	- IR	500							uAmps

NOTE: Suffix "W" for wire type

2019-06
REV: D

### RATING AND CHARACTERISTICS CURVES (MP3505W THRU MP3510W)





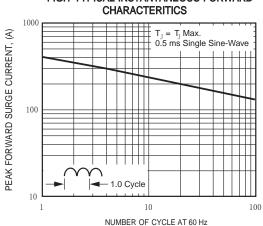


FIG.2 MAXIMUM REVERSE CHARACTERISTICS

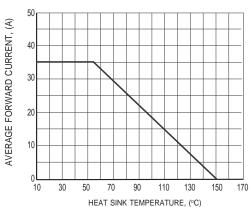
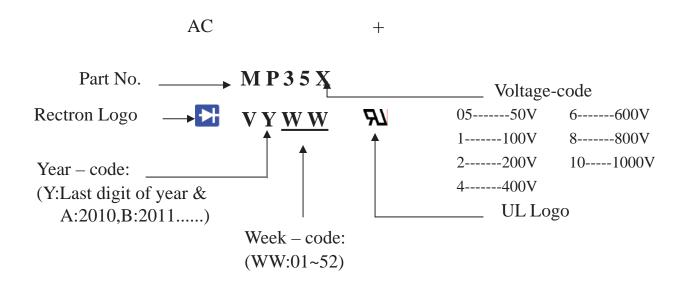


FIG.3 SURGE FORWARD CURRENT CAPABILITY

FIG.4 TYPICAL FORWARD CURRENT DERATING CURVE



## **Marking Description**



# PACKAGING OF DIODE AND BRIDGE RECTIFIERS

### BULK PACK

PACKAGE	PACKING CODE	EA PER BOX	INNER BOX SIZE (mm)	CARTON SIZE (mm)	EA PER CARTON	GROSS WEIGHT(Kg)
MP-15/-25/-35W	-B	50	206*208*57	450*220*255	400	8.26

eg(TYPE):MP3510W-B



### **DISCLAIMER NOTICE**

Rectron Inc reserves the right to make changes without notice to any product specification herein, to make corrections, modifications, enhancements or other changes. Rectron Inc or anyone on its behalf assumes no responsibility or liability for any errors or inaccuracies. Data sheet specifications and its information contained are intended to provide a product description only. "Typical" parameters which may be included on RECTRON data sheets and/ or specifications can and do vary in different applications and actual performance may vary over time. Rectron Inc does not assume any liability arising out of the application or use of any product or circuit.

Rectron products are not designed, intended or authorized for use in medical, life-saving implant or other applications intended for life-sustaining or other related applications where a failure or malfunction of component or circuitry may directly or indirectly cause injury or threaten a life without expressed written approval of Rectron Inc. Customers using or selling Rectron components for use in such applications do so at their own risk and shall agree to fully indemnify Rectron Inc and its subsidiaries harmless against all claims, damages and expenditures.

