soberton inc. **SP DYNAMIC SPEAKER UNIT**

Acoustic Product Specification

Product Number: SP-2804L



Release | Revision: C/2018

CONTENTS

This document contains the technical specifications for the dynamic speaker unit.

Page 1 Speaker Electroacoustic Characteristics

General Specifications

Page 2 **Reliability Tests**

Page 3 Measuring Method (Speaker Mode)

Standard Test Condition of Speakers

Dynamic Speaker Electroacoustic Characteristics

Sound Pressure Level

92±3dB SPL @0.6, 0.8,1.0 and 1.2KHz in average (0dB SPL=20µPa) Measuring Condition: 0.1W (Sine wave) 10cm measured with baffler shown in Fig.1

Frequency Response Curve

As shown in Figure 2

Response Frequency

450±20%Hz @ 1V. (Without Baffler)

Input Power (Nominal and Maximum)

Rated Noise Power: 1.5W

Short Term Max Power: 2.0W must be normal at a white noise (F0 ~ 20KHz) for 96 hours

Operation Test

Must be free audible noise (buzzes and rattles)

(F0 ~ 8KHz frequency range, input level up to 2.83 Vrms)

Distortion

Less than 10% @1KHz, 0.1M, 1.0W, frequency range, input level up to 2.0W

General Specifications

Operating Temperature Range

-20°C~+70°C

Storage Temperature Range

-40°C~+85°C

Standard Test Conditions

Temperature 17°C~25°C

Relative Humidity 45%~80%(RH)

AC Impedance

Page 4 **Frequency Response Curve**

Page 5 Dimensions

Page 6 Packing 4±15%Ω (@2KHz 1V) without baffler

Dimension

Ø28.0 x4.4mm Wire (65mm)

IP Level

No rating

www.soberton.com



1

soberton inc. **SP DYNAMIC SPEAKER UNIT**

Acoustic Product Specification

Product Number: SP-2804L



Release | Revision: C/2018

CONTENTS

This document contains the technical specifications for the dynamic speaker unit.

Page 1 Speaker Electroacoustic Characteristics

General Specifications

Page 2 **Reliability Tests**

Page 3 Measuring Method (Speaker Mode)

Standard Test Condition of Speakers

Reliability Tests

The sound pressure as specified will neither deviate more than ±3dB from the initial value, nor have any significant damage after any of following testing.

High Temperature Test

High Temperature +70±2°C

Duration 96 hours

Low Temperature Test

Low Temperature -20±2°C

Duration 96 hours

Heat Shock Test

High Temperature +70±2°C

Low Temperature -20±2°C

Changeover Time < 30 seconds

Duration 1 hour

Cycle 100

Humidity Test

Temperature + 40±2°C

Relative Humidity 90%~95%

Duration 96 hours

Temperature Cycle Test

Temperature -20°C +70°C

Duration 45 minutes 45 minutes

Temperature gradient 1~3°C/min

Cycle 25

Drop Test

Mounted with dummy set mass 100 g

Height 1.5 m

Cycle 6 (1 each plain) onto the concrete board

Page 4 **Frequency Response Curve**

Page 5 Dimensions

Page 6 Packing

Load Test

Speaker mode: White noise (EIA filter) for 96 hours @ 1.5W input power.

www.soberton.com



m soberton inc. **SP DYNAMIC SPEAKER UNIT**

Acoustic Product Specification

Product Number: SP-2804L



Release | Revision: C/2018

Measuring Method (Speaker Mode)

Standard Test Condition

Temperature 15 ~ 35°C

Relative humidity 45% ~ 85%

Atmospheric pressure 860mbar to 1060mbar

Standard Test Fixture

Input Power 0.1W

Zero Level -dB

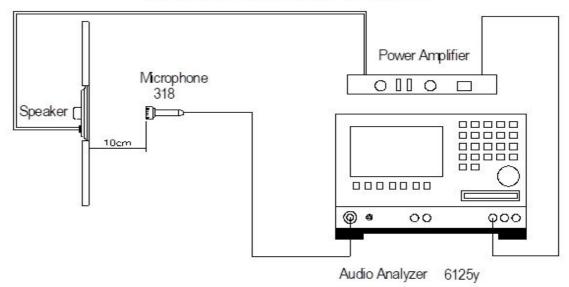
Mode TSR

Potentiometer Range 50dB

Sweep Time 0.5sec

Standard Test Condition of Speaker

Standard test condition of speaker



CONTENTS

This document contains the technical specifications for the dynamic speaker unit.

Page 1

Speaker Electroacoustic Characteristics

General Specifications

Page 2 **Reliability Tests**

Page 3 Measuring Method (Speaker Mode)

Standard Test Condition of Speakers

Page 4 Frequency Response Curve

Page 5 Dimensions

Page 6 Packing

www.soberton.com



-ul (Insoberton inc. **SP DYNAMIC SPEAKER UNIT**

Acoustic Product Specification

Product Number: SP-2804L



Release | Revision: C/2018

CONTENTS

This document contains the technical specifications for the dynamic speaker unit.

Page 1

Speaker Electroacoustic Characteristics

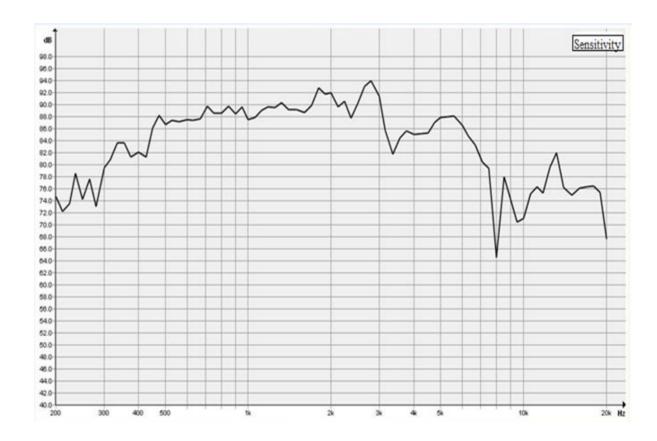
General Specifications

Page 2 **Reliability Tests**

Page 3 Measuring Method (Speaker Mode)

Standard Test Condition of Speakers

Frequency Response Curve (Fig. 2)



Page 4 Frequency Response Curve

Page 5 Dimensions

Page 6 Packing

www.soberton.com



4

III soberton inc. **SP DYNAMIC SPEAKER UNIT**

Acoustic Product Specification

Product Number: SP-2804L



Release | Revision: C/2018

CONTENTS

This document contains the technical specifications for the dynamic speaker unit.

Page 1

Speaker Electroacoustic Characteristics

General Specifications

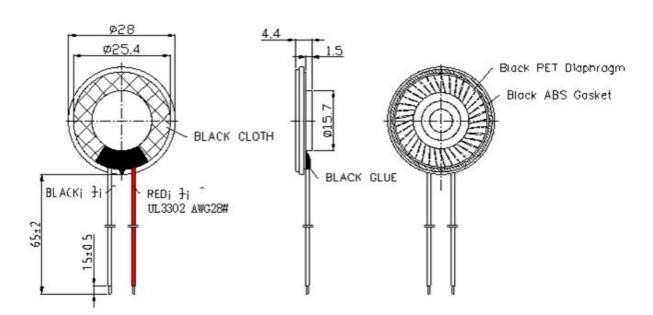
Page 2 **Reliability Tests**

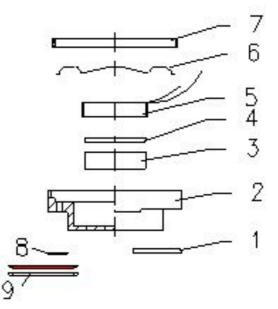
Page 3 Measuring Method (Speaker Mode)

Standard Test Condition of Speakers

Dimensions

Tolerance: ±0.5 (unit: mm)





No.	Part Name	Material	Quantity
1	PCB	FR-4	1
2	Frame	SPCC	1
3	Main Magnet	Nd Fe B	1
4	Plate 1	SPCC	1

Page 4 Frequency Response Curve

Page 5 Dimensions

Page 6 Packing

5	Voice Coil	Polyurethane Enamelled Wire	1
6	Diaphragm	PET	1
7	Gasket	Black ABS	1
8	Silk Screen	Black Cloth	1
9	Wire	UL3302/AWG28#	2

www.soberton.com



111 soberton inc. **SP DYNAMIC SPEAKER UNIT**

Acoustic Product Specification

Product Number: SP-2804L



Release | Revision: C/2018



This document contains the technical specifications for the dynamic speaker unit.

Page 1

Speaker Electroacoustic Characteristics

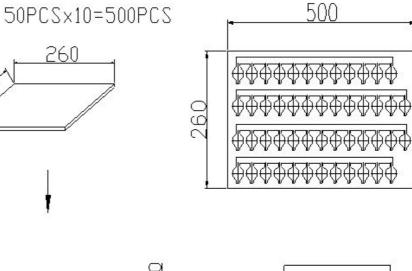
General Specifications

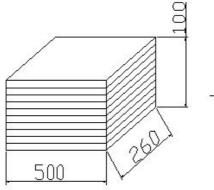
Page 2 **Reliability Tests**

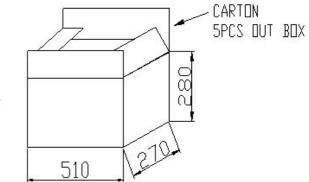
Page 3 Measuring Method (Speaker Mode)

Standard Test Condition of Speakers

Packing TRAY 50PCS







TRAY	500X260X10mm	1X50PCS=50PCS
CARTON BOX	510X270X280mm	20X50PCS=1000PCS

Page 4 Frequency Response Curve

Page 5 Dimensions

Page 6 Packing

www.soberton.com



6