**Acoustic Product Specification** 

#### **Product Number: SP-3606**



#### Release | Revision: C/2018

#### **CONTENTS**

This document contains the technical specifications for the dynamic speaker unit.

#### Page 1

Speaker Electroacoustic Characteristics

**General Specifications** 

Page 2 **Reliability Tests** 

Page 3 Measuring Method (Speaker Mode)

Standard Test Condition of Speakers

#### **Dynamic Speaker Electroacoustic Characteristics**

#### **Sound Pressure Level**

87±3dB SPL @0.8, 1.0, 1.2 and 1.5KHz in average Measuring Condition: 0.1W (Sine wave) 10cm measured with baffler

#### **Frequency Response Curve**

As shown in Figure 2

#### **Response Frequency**

550±20%Hz @ 1V (Without Baffler)

#### Input Power (Nominal and Maximum)

Rated Noise Power 0.5W Short Term Max Power: 0.8W must be normal at a white noise (1.0W, F0 ~ 20KHz) for one minute

#### **Operation Test**

Must be free audible noise (buzzes and rattles) (300 ~ 9KHz frequency range, input level up to 2.0Vrms)

#### Distortion

Less than 5% @1KHz, 0.1M, 0.1W

#### **General Specifications**

#### **Operating Temperature Range**

-20°C ~ +60°C

#### **Storage Temperature Range**

-30°C ~ +70°C

#### **Standard Test Conditions**

**Temperature** 17°C ~ 25°C Relative Humidity 45% ~ 80% (RH)

#### **AC Impedance**

 $8\pm15\%\Omega$  (@2KHz 1V without baffler.

#### **DC** Resistance

7.4±15%Ω

Page 4 Frequency Response Curve

Page 5 Dimensions

Page 6 Packing

#### Dimension

ø36.0 x H5.5mm

**IP** Level

No rating

www.soberton.com



1

**Acoustic Product Specification** 

#### **Product Number: SP-3606**



#### Release | Revision: C/2018

#### **CONTENTS**

This document contains the technical specifications for the dynamic speaker unit.

Page 1 Speaker Electroacoustic Characteristics

**General Specifications** 

Page 2 **Reliability Tests** 

Page 3 Measuring Method (Speaker Mode)

Standard Test Condition of Speakers

#### **Reliability Tests**

The sound pressure as specified will neither deviate more than ±3dB from the initial value, nor have any significant damage after any of following testing.

#### **High Temperature Test**

High Temperature +70±2°C

**Duration** 96 hours

#### Low Temperature Test

Low Temperature -30±2°C

**Duration** 96 hours

#### **Heat Shock Test**

High Temperature +70±2°C

Low Temperature -30±2°C

Changeover time <30 seconds

**Duration** 1 hour

**Cycle** 100

#### **Humidity Test**

**Temperature** +40±2°C

**Relative Humidity** 90%~95%

**Duration** 96 hours

#### **Temperature Cycle Test**

**Temperature** -30°C +70°C

**Duration** 45 minutes 45 minutes

**Temperature gradient** 1 ~ 3°C/min

Cycle 25

#### **Drop Test**

Mounted with dummy set mass: 100 g

Height 1.5 m

Page 4 **Frequency Response Curve** 

Page 5 Dimensions

Page 6 Packing Cycle 6 (1 each plain) Onto the concrete board

#### Load Test

Speaker mode: White noise (EIA filter) for 96 hours @ 0.5W input power

www.soberton.com



**Acoustic Product Specification** 

#### **Product Number: SP-3606**



#### Release | Revision: C/2018

#### **CONTENTS**

This document contains the technical specifications for the dynamic speaker unit.

#### Page 1

Speaker Electroacoustic Characteristics

**General Specifications** 

Page 2 **Reliability Tests** 

Page 3 Measuring Method (Speaker Mode)

Standard Test Condition of Speakers

#### Measuring Method (Speaker Mode)

#### **Standard Test Condition**

**Temperature** 15 ~ 35°C

**Relative humidity** 45% ~ 85%

Atmospheric pressure 860mbar to 1060mbar.

#### **Standard Test Fixture**

Input Power 0.1W

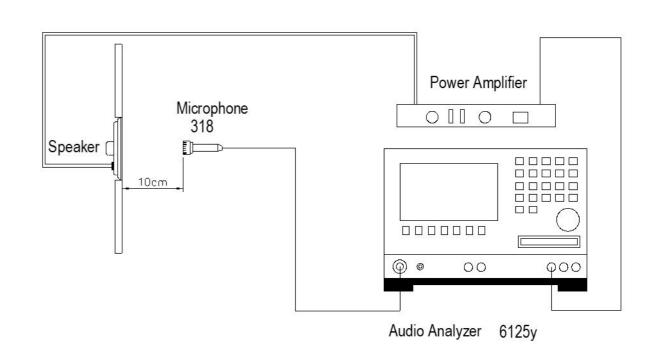
Zero Level -dB

Mode TSR

Potentiometer Range 50dB

Sweep Time 0.5sec

#### Standard Test Condition of Speaker (Fig. 1)



Page 4 Frequency Response Curve

Page 5 Dimensions

Page 6 Packing

www.soberton.com

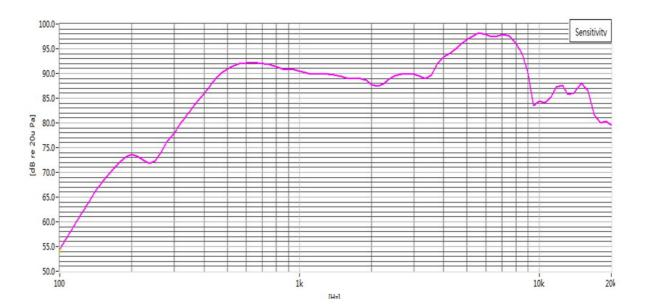


Acoustic Product Specification

**Product Number: SP-3606** 



0.1W/10cm, in free air





#### Release | Revision: C/2018

#### **CONTENTS**

This document contains the technical specifications for the dynamic speaker unit.

#### Page 1

Speaker Electroacoustic Characteristics

**General Specifications** 

Page 2 **Reliability Tests** 

Page 3 Measuring Method (Speaker Mode)

Standard Test Condition of Speakers

Page 4 Frequency Response Curve

Page 5 Dimensions

Page 6 Packing

www.soberton.com



4

# soberton inc.

Acoustic Product Specification

#### Product Number: SP-3606



#### Release | Revision: C/2018

#### CONTENTS

This document contains the technical specifications for the dynamic speaker unit.

#### Page 1

Speaker Electroacoustic Characteristics

**General Specifications** 

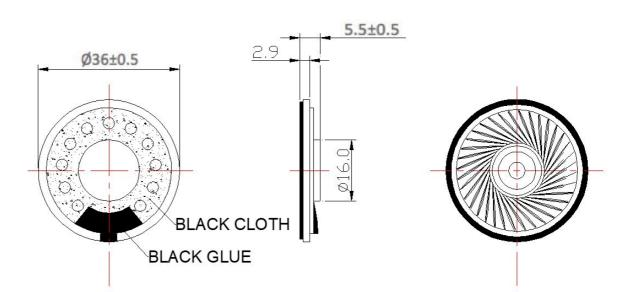
Page 2 Reliability Tests

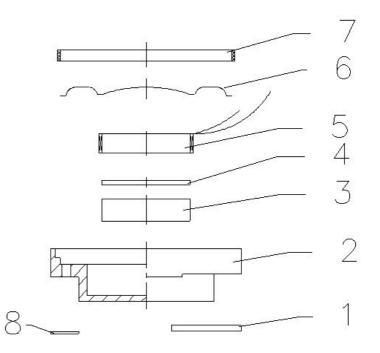
Page 3 Measuring Method (Speaker Mode)

Standard Test Condition of Speakers

#### Dimensions

Tolerance: ±0.5 (unit: mm)





No.	Part Name	Material	Quantity
1	РСВ	FR-4	1
2	Frame	SPCC	1
3	Magnet	Nd Fe B	1
4	Plate	SPCC	1
5	Voice Coil	Cu	1

- 1				

Page 4 Frequency Response Curve

Page 5 Dimensions

Page 6 Packing

	6	Diaphragm	PET	1
oonse Curve	7	Gasket	Paper	1
	8	Silk Screen	Adhesive	1

www.soberton.com



**Acoustic Product Specification** 

#### **Product Number: SP-3606**



#### Release | Revision: C/2018

#### **CONTENTS**

This document contains the technical specifications for the dynamic speaker unit.

Page 1 Speaker Electroacoustic Characteristics

**General Specifications** 

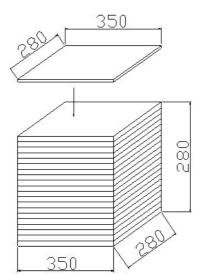
Page 2 **Reliability Tests** 

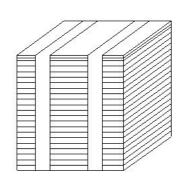
Page 3 Measuring Method (Speaker Mode)

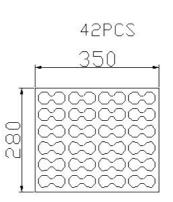
Standard Test Condition of Speakers

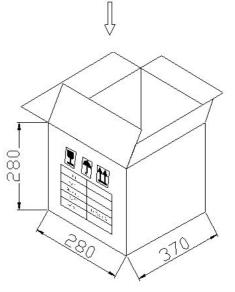
#### Packing

42PCS×24-8=1000PCS









Page 4 Frequency Response Curve

Page 5 Dimensions

Page 6 Packing

www.soberton.com



6