

# EM ELECTRET CONDENSER MICROPHONE

**Acoustic Product Specification** 

**Product Number: EM-6027N** 



Release | Revision: B/2018

#### **TYPE:**

#### **Noise Cancelling**

#### CONTENTS

This document contains the technical specifications for the noise cancelling back electret condenser microphone.

#### Page 1

**Electrical Characteristics** 

#### Page 2

Typical Frequency Response Curve Measurement Circuit

#### Page 3

Exploded Drawing Material Table

#### Page 4

Measurement Setup Drawing Product External and Dimensions

#### Page 5

**Temperature Conditions** 

Reliability Test

#### Page 6

Soldering Condition Heat Sink

#### Page 7

Packing

#### **Electrical Characteristics**

#### **Sensitivity**

**Symbol:** S **Unit:** dB

Condition: 0dB=1V/Pa, at 1kHz

**Limits:** Min: -45 **Center: -42** Max: -39

#### **Output impedance**

**Symbol:** Z out **Unit:**  $K\Omega$ 

Condition: f=1kHz

Limits: Max: 2.2

#### **Current Consumption**

**Symbol:** IDSS **Unit:** μA

Condition: Vcc = 2.0V, RL=2.2K $\Omega$ 

Limits: Max: 500

#### **Signal to Noise Ratio**

Symbol: S/N Unit: dB

Condition: at 1kHz S.P.L=1Pa (A-Weighted Curve)

Limits: Min: 50

#### **Decreasing Voltage**

**Symbol:** ΔS-VS **Unit:** dB

Condition: VCC=2.0V to 1.5V

Limits: Max: -3

#### **Operating Voltage**

Unit: V

Limits: Min: 1.0 Max: 10

#### Maximum input S.P.L

Unit: dB

Condition: THD<3% at 1kHz

Limits: Max: 110

#### **Testing condition**

Temperature: 20±2°C

Humidity: 65±5%

Air Pressure: 86~106KPa

#### Dimension

Ø6.0 x 2.7mm

#### IP Level

IP50



# EM ELECTRET CONDENSER MICROPHONE

**Acoustic Product Specification** 

**Product Number: EM-6027N** 



#### Release | Revision: B/2018

#### **TYPE:**

#### **Noise Cancelling**

#### CONTENTS

This document contains the technical specifications for the noise cancelling back electret condenser microphone.

#### Page 1

**Electrical Characteristics** 

#### Page 2

Typical Frequency Response Curve Measurement Circuit

#### Page 3

Exploded Drawing Material Table

#### Page 4

Measurement Setup Drawing Product External and Dimensions

#### Page 5

Temperature Conditions

Reliability Test

#### Page 6

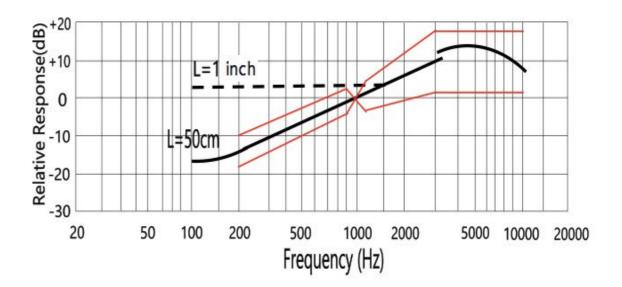
Soldering Condition Heat Sink

#### Page 7

Packing

#### **Typical Frequency Response Curve**

#### **Frequency Response**

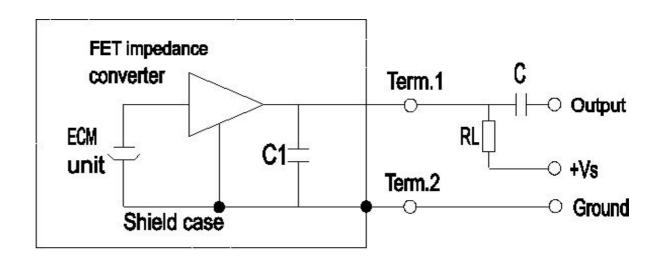


#### **Standard Test Fixture**

Frequency(Hz)	Lower Limit(dB)	Upper Limit(dB)
200	-18	-10
800	-6	+2
1000	0	0
1200	-4	+4
3000	+2	+18
5000	+2	+18
10000	+2	+18

#### **Measurement Circuit**

 $RL = 2.2K\Omega$  VS = 2.0V C1 = 33pF  $C = 1\mu F$ 






# EM ELECTRET CONDENSER MICROPHONE

**Acoustic Product Specification** 

**Product Number: EM-6027N** 



Release | Revision: B/2018

#### **TYPE:**

#### **Noise Cancelling**

#### CONTENTS

This document contains the technical specifications for the noise cancelling back electret condenser microphone.

#### Page 1

**Electrical Characteristics** 

#### Page 2

Typical Frequency Response Curve Measurement Circuit

#### Page 3

Exploded Drawing Material Table

#### Page 4

Measurement Setup Drawing Product External and Dimensions

#### Page 5

Temperature Conditions

Reliability Test

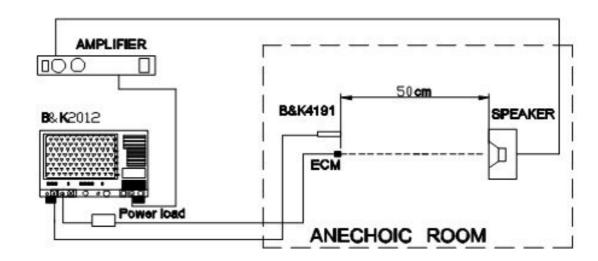
#### Page 6

Soldering Condition Heat Sink

#### Page 7


Packing


#### **Measurement Setup Drawing**

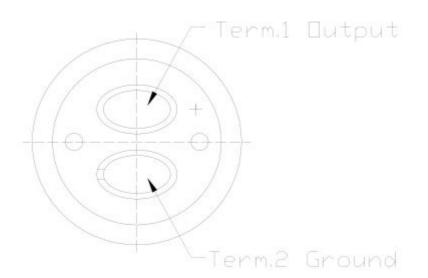


#### **Product External and Dimension**

Unit: mm












# EM ELECTRET CONDENSER MICROPHONE

**Acoustic Product Specification** 

**Product Number: EM-6027N** 



Release | Revision: B/2018

#### TYPE:

#### **Noise Cancelling**

#### CONTENTS

This document contains the technical specifications for the noise cancelling back electret condenser microphone.

#### Page 1

**Electrical Characteristics** 

#### Page 2

Typical Frequency Response Curve Measurement Circuit

#### Page 3

Exploded Drawing Material Table

#### Page 4

Measurement Setup Drawing Product External and Dimensions

#### Page 5

Temperature Conditions

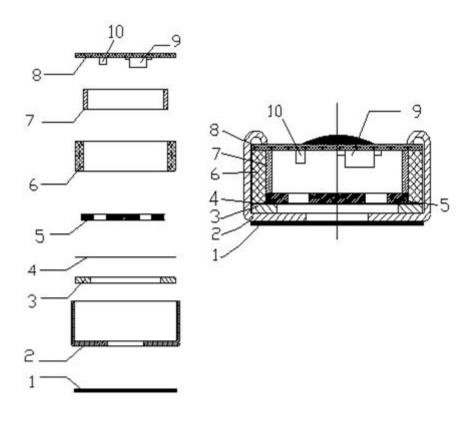
Reliability Test

#### Page 6

Soldering Condition Heat Sink

#### Page 7

**Packing** 



No.	Part Name	Material	Quantity	Remark
1	Dustproof Gauze		1	
2	Case	Al & Mg Alloy	1	
3	Diaphragm		1	
4	Spacer		1	
5	Electret plate		1	
6	Housing Chamber		1	
7	Copper Ring		1	
8	PCB		1	
9	FET		1	
10	Capacitor		1	33pF



# EM ELECTRET CONDENSER MICROPHONE

**Acoustic Product Specification** 

**Product Number: EM-6027N** 



Release | Revision: B/2018

#### **TYPE:**

#### **Noise Cancelling**

#### CONTENTS

This document contains the technical specifications for the noise cancelling back electret condenser microphone.

#### Page 1

**Electrical Characteristics** 

#### Page 2

Typical Frequency Response Curve Measurement Circuit

#### Page 3

Exploded Drawing Material Table

#### Page 4

Measurement Setup Drawing Product External and Dimensions

#### Page 5

Temperature Conditions

Reliability Test

#### Page 6

Soldering Condition Heat Sink

#### Page 7

Packing

#### **Temperature Conditions**

#### **Operating Temperature Range**

-40°C~+85°C

#### **Storage Temperature Range**

-40°C~+85°C

#### **Reliability Test**

After each of the following tests, the sensitivity of the microphone should be within ±3dB of initial sensitivity after 3 hours of conditioning at 20°C.

#### **Vibration Test**

Frequency: 10Hz~55Hz

Amplitude: 1.52mm

Change of Frequency: 1 octave/min

2 hours in each of axis

#### **High Temperature Test**

+85°C for 240 hours.

#### **Low Temperature Test**

-40°C for 240 hours.

#### **Humidity Test**

90%~95%RH,+60°C for 240 hours.

#### **Thermal Shock Test**

-40°C, 30 minutes  $\leftrightarrow$  +80°C, 30 minutes, repeated 32 cycles  $\rightarrow$  room temperature, 3 hours.

#### **Temperature Cycles**

 $-40^{\circ}\text{C} \longleftrightarrow +20^{\circ}\text{C} \longleftrightarrow +85^{\circ}\text{C} \longleftrightarrow +20^{\circ}\text{C} \longleftrightarrow -40^{\circ}\text{C}$  (2h) (0.5h) (2h) (0.5h) (2h) (0.5h) (2h) for 10 cycles.

#### **Packing Drop Test**

Height: 1.5m

**Procedure:** 5 times from each of axis

#### **Electrostatic discharge**

Tested to IEC61000-4-2 level 3:

a) Contact Discharge: The microphone shall operate normally after 10 discharges to is 6KV DC and the discharge network is 150pF and 330 $\Omega$ .


b) Air Discharge: The microphone shall operate normally after 10 discharges to is 8KV DC and the discharge network is 150pF and  $330\Omega$ 



### EM ELECTRET CONDENSER MICROPHONE

**Acoustic Product Specification** 

**Product Number: EM-6027N** 



Release | Revision: B/2018

#### **TYPE:**

#### **Noise Cancelling**

#### CONTENTS

This document contains the technical specifications for the noise cancelling back electret condenser microphone.

#### Page 1

**Electrical Characteristics** 

#### Page 2

Typical Frequency Response Curve Measurement Circuit

#### Page 3

Exploded Drawing Material Table

#### Page 4

Measurement Setup Drawing Product External and Dimensions

#### Page 5

Temperature Conditions

Reliability Test

#### Page 6

Soldering Condition Heat Sink

#### Page 7

Packing

#### **Soldering Condition**

We suggest using anti-static welding machine which can control soldering temperature automatically.

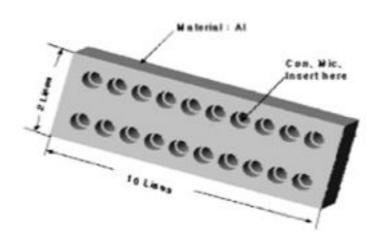
Soldering temperature should be controlled under  $320^{\circ}$ C and soldering time for each terminal should be  $1\sim2$  seconds.

Microphone should be fixed on the metal block (heat sink), which has high radiation effects, and heat sink shall contact with MIC tightly.

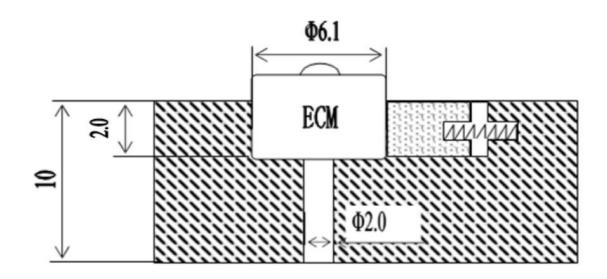
Microphone may easily be destroyed by the static electricity. The countermeasure for eliminating the static electricity shall be by grounding the worktable and operator.

#### **Heat Sink**

Shape of heat sink



Shape of hole at fixed part






# EM ELECTRET CONDENSER MICROPHONE

**Acoustic Product Specification** 

**Product Number: EM-6027N** 



Release | Revision: B/2018

#### **TYPE:**

#### **Noise Cancelling**

#### CONTENTS

This document contains the technical specifications for the noise cancelling back electret condenser microphone.

#### Page 1

**Electrical Characteristics** 

#### Page 2

Typical Frequency Response Curve Measurement Circuit

#### Page 3

Exploded Drawing Material Table

#### Page 4

Measurement Setup Drawing Product External and Dimensions

#### Page 5

**Temperature Conditions** 


Reliability Test

#### Page 6

Soldering Condition Heat Sink

#### Page 7

Packing



#### **Details**

#### **Dimension:** (length x width x height) unit:mm

Anti-Static Bag: 100 x 100 x 2mm Small Packet: 100 x 100 x 10mm Middle Box: 205 x 105 x 50mm Carton Size: 550 x 230 x 235mm

#### **Quantity and Weight**

Small Box: 100 pcs MIddle Box: 1,000 pcs Carton: 20,000 pcs

**1PC:** 0.2g

Net Weight: 4.0kg Gross Weight: 8.0kg