Datasheet



SiC Schottky Barrier Diode

V_R	650V
I _F	4A
Q_C	11nC


● Features

- 1) Low forward voltage
- 2) Negligible recovery time/current
- 3) Temperature independent switching behavior
- 4) High surge current capability
- 5) Low leakage current

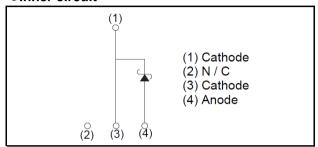
Applications

- ·Switch Mode Power Supply
- Uninterruptible Power Supply
- ·Solar Inverter
- Motor Drive
- Air Conditioner
- •EV Charger

Outline



●Inner circuit



Packaging specifications

	ging opcomoducino	
	Packaging	Embossed tape
	Reel size (mm)	330
Type	Tape width (mm)	24
Туре	Basic ordering unit (pcs)	1.000
	Packing code	TLL
	Marking	SCS304AJ

● **Absolute maximum ratings** (T_{vi}=25°C unless otherwise specified)

Parameter		Symbol Value		Unit	
Reverse voltage	(repetitive peak)	V_{RM}	650	V	
Reverse voltage	(DC)	V_R	650	V	
Continuous forwa	ard current $(T_c= 145^{\circ}C)^{*1}$	I _F	4	А	
Surge non-	PW=10ms sinusoidal, T _{vj} =25°C		27	А	
repetitive	PW=10ms sinusoidal, T _{vj} =150°C	I _{FSM}	22	А	
forward current	PW=10μs square, T _{vj} =25°C		100	А	
Repetitive peak forward current		I _{FRM}	21 *2	А	
i ² t value $ \frac{1 \le PW \le 10ms, T_{vj} = 25^{\circ}C}{1 \le PW \le 10ms, T_{vj} = 150^{\circ}C} $		∫ i²dt	3	A ² s	
		J I-at	2	A ² s	
Total power disspation		P_{D}	37 ^{*3}	W	
Virtual junction temperature		T _{vj}	175	°C	
Range of storage temperature		T_{stg}	-55 to +175	°C	

^{*1} Limited by maximum T_{vj} and for Max. R_{thJC} . *2 T_c =100°C, T_{vj} =150°C, Duty cycle=10% *3 T_c =25°C

●Electrical characteristics (T_{vj}=25°C unless otherwise specified)

Parameter	Symbol	Conditions	Values			l lmit
			Min.	Тур.	Max.	Unit
DC blocking voltage	V_{DC}	I _R =20μA	650	-	-	V
	V _F	I _F =4A,T _{vj} =25°C	-	1.35	1.50	V
Forward voltage		I _F =4A,T _{vj} =150°C	-	1.44	1.71	V
		I _F =4A,T _{vj} =175°C	-	1.50	-	V
	I _R	V _R =650V,T _{vj} =25°C	-	0.012	20	μΑ
Reverse current		V _R =650V,T _{vj} =150°C	-	0.8	80	μΑ
		V _R =650V,T _{vj} =175°C	-	2.4	-	μΑ
Total capacitance	С	V _R =1V,f=1MHz	-	200	-	pF
		V _R =650V,f=1MHz	-	18	-	pF
Total capacitive charge	Q_{C}	V _R =400V,di/dt=350A/μs	-	11	-	nC
Switching time	t _C	V _R =400V,di/dt=350A/μs	-	14	-	ns
Non-repetetive Avaranche Energy	E _{ava}	L=1mH	-	48	-	mJ

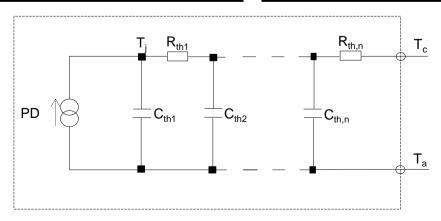
●Thermal characteristics

Parameter	Symbol	Conditions	Values			Unit
Parameter	Syllibol		Min.	Тур.	Max.	UIIIL
Thermal resistance	R_{thJC}	-	-	2.8	4.0	K/W

● Typical Transient Thermal Characteristics

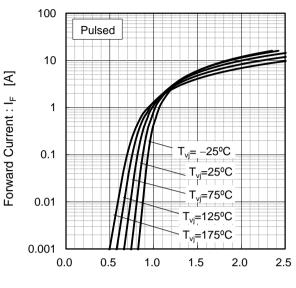
Symbol	Value	Unit
R _{th1}	4.18E-01	
R _{th2}	2.37E+00	K/W
R _{th3}	1.02E-02	

Symbol	Value	Unit
C _{th1}	8.87E-05	
C _{th2}	1.19E-03	Ws/K
C_{th3}	2.99E-01	



•Electrical characteristic curves

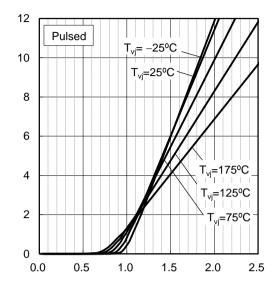
Fig.1 V_F - I_F Characteristics



Forward Voltage : V_F [V]

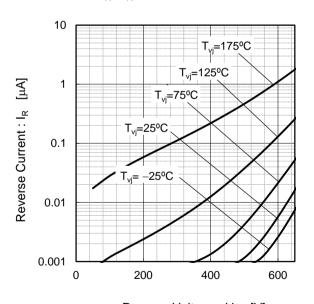
Fig.2 V_F - I_F Characteristics

Forward Current : I_F [A]



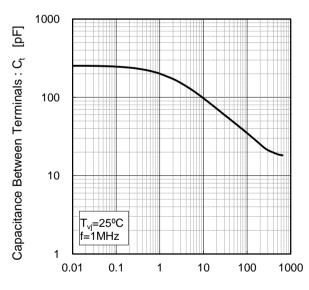
Forward Voltage : V_F [V]

Fig.3 V_R - I_R Characteristics



Reverse Voltage : V_R [V]

Fig.4 V_R-C_t Characteristics



Reverse Voltage : V_R [V]

0.01

Electrical characteristic curves

vs. Pulse Width Transient Thermal Resistance: R_{thJC} [K/W] 10 T₀=25°C Single Pulse 1 0.1

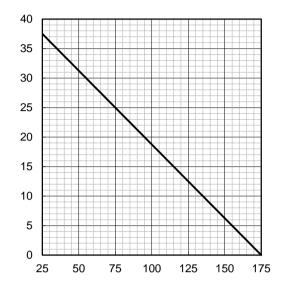
Fig.5 Typical Transient Thermal Resistance

Pulse Width: PW [s]

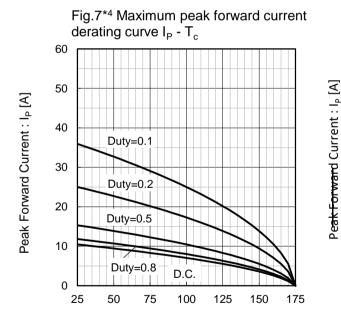
1.E-6 1.E-5 1.E-4 1.E-3 1.E-2 1.E-1 1.E+0 1.E+1

Fig.6 Power Dissipation

Power Dissipation [W]



Case Temperature : T_c [°C]



Case Temperature : T_c [°C] *4 Based on max Vf, max $R_{\rm thJC}$ Valid for switching of above 10kHz, excluding D.C. curve.

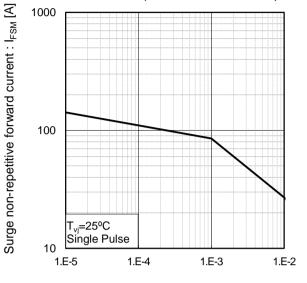
derating curve I_P - T_c (Not guaranteed) 60 Duty=0.1 50 40 Duty=0.2 30 Duty=0.5 20 10 Duty=0.8 D.C. 0 25 50 75 100 125 150 175

Fig.8*5 Typical peak forward current

Case Temperature : T_c [°C] *5 Based on typ Vf, typ R_{th,IC} Typical value, not guaranteed Valid for switching of above 10kHz, excluding D.C. curve

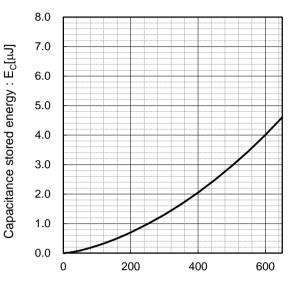
•Electrical characteristic curves

Fig.9 Surge non-repetitive forward current vs. Pulse width (Sinusoidal waveform)



Pulse Width: PW [s]

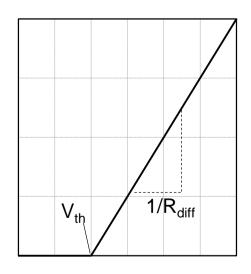
Fig.10 Typical capacitance store energy



Reverse Voltage : V_R [V]

Symplified forward characteristic model

Fig.11 Equivalent forward current curve



Forward Voltage: V_F

$$V_F = V_{th} + R_{diff} I_F$$

$$V_{th} (T_{vj}) = a_0 + a_1 T_{vj}$$

 $R_{diff} (T_{vj}) = b_0 + b_1 T_{vj} + b_2 T_{vj}^2$

Symbol	Typical Value	Unit
a ₀	9.66E-01	V
a ₁	-1.10E-03	V/°C
b ₀	8.80E-02	Ω
b ₁	1.87E-04	Ω/°C
b ₂	1.92E-06	Ω /°C ²

 T_{vj} in °C; -55 °C < T_{vj} < 175°C; I_F < 8 A

Forward Current: IF

Notes

- 1) The information contained herein is subject to change without notice.
- Before you use our Products, please contact our sales representative and verify the latest specifications.
- 3) Although ROHM is continuously working to improve product reliability and quality, semiconductors can break down and malfunction due to various factors.

 Therefore, in order to prevent personal injury or fire arising from failure, please take safety measures such as complying with the derating characteristics, implementing redundant and fire prevention designs, and utilizing backups and fail-safe procedures. ROHM shall have no responsibility for any damages arising out of the use of our Poducts beyond the rating specified by ROHM.
- 4) Examples of application circuits, circuit constants and any other information contained herein are provided only to illustrate the standard usage and operations of the Products. The peripheral conditions must be taken into account when designing circuits for mass production.
- 5) The technical information specified herein is intended only to show the typical functions of and examples of application circuits for the Products. ROHM does not grant you, explicitly or implicitly, any license to use or exercise intellectual property or other rights held by ROHM or any other parties. ROHM shall have no responsibility whatsoever for any dispute arising out of the use of such technical information.
- 6) The Products specified in this document are not designed to be radiation tolerant.
- 7) For use of our Products in applications requiring a high degree of reliability (as exemplified below), please contact and consult with a ROHM representative: transportation equipment (i.e. cars, ships, trains), primary communication equipment, traffic lights, fire/crime prevention, safety equipment, medical systems, and power transmission systems.
- 8) Do not use our Products in applications requiring extremely high reliability, such as aerospace equipment, nuclear power control systems, and submarine repeaters.
- 9) ROHM shall have no responsibility for any damages or injury arising from non-compliance with the recommended usage conditions and specifications contained herein.
- 10) ROHM has used reasonable care to ensure the accuracy of the information contained in this document. However, ROHM does not warrants that such information is error-free, and ROHM shall have no responsibility for any damages arising from any inaccuracy or misprint of such information.
- 11) Please use the Products in accordance with any applicable environmental laws and regulations, such as the RoHS Directive. For more details, including RoHS compatibility, please contact a ROHM sales office. ROHM shall have no responsibility for any damages or losses resulting non-compliance with any applicable laws or regulations.
- 12) When providing our Products and technologies contained in this document to other countries, you must abide by the procedures and provisions stipulated in all applicable export laws and regulations, including without limitation the US Export Administration Regulations and the Foreign Exchange and Foreign Trade Act.
- 13) This document, in part or in whole, may not be reprinted or reproduced without prior consent of ROHM.



Thank you for your accessing to ROHM product informations. More detail product informations and catalogs are available, please contact us.

ROHM Customer Support System

http://www.rohm.com/contact/

General Precaution

- 1. Before you use our Products, you are requested to carefully read this document and fully understand its contents. ROHM shall not be in any way responsible or liable for failure, malfunction or accident arising from the use of any ROHM's Products against warning, caution or note contained in this document.
- 2. All information contained in this document is current as of the issuing date and subject to change without any prior notice. Before purchasing or using ROHM's Products, please confirm the latest information with a ROHM sales representative.
- 3. The information contained in this document is provided on an "as is" basis and ROHM does not warrant that all information contained in this document is accurate and/or error-free. ROHM shall not be in any way responsible or liable for any damages, expenses or losses incurred by you or third parties resulting from inaccuracy or errors of or concerning such information.

Notice – WE Rev.001