









059

MRI ROOM AND SHIELDED ENCLOSURE FILTERS

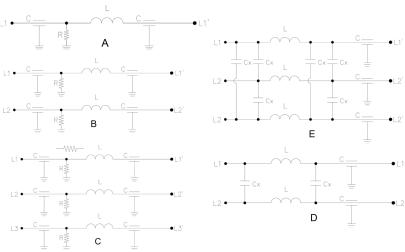
FEATURES

- » Rated currents up to 50 A @ 60°C
- » Sealed construction with removable shielded
- » Threaded conduit pipe for output connections
- User manual and full hardware kit for easy
- » Plated steel case





ELECTRICAL SCHEMATIC



SPECIFICATIONS

OPERATING FREQUENCY 50/60Hz 120/277 VAC LINE TO GROUND MAX. OPERATING VOLTAGE **OPERATING TEMPERATURE** FROM -40 TO 85°C CLIMATIC CATEGORY 25/100/21 TERMINALS (-T) SCREW (M5) ATTENUATION (COMMON MODE) >100 DB(5 MHZ TO 10 GHZ)

TYP. WEIGHT, LBS (KG) *CONTACT FACTORY

TYPICAL LEAKAGE CURRENT

@277 VAC/60 HZ (SCHEMATIC A.B.C) <50 mA @277 VAC/60 HZ (SCHEMATIC D.E) <5 mA


HIPOT RATINGS

LINE TO GROUND PER UL 1283

TYPICAL APPLICATIONS

- Shielded rooms and facilities
- Shielded enclosures
- Secured communication areas
- EMC test laboratories
- Anechoic chambers
- MRI screened facilities

HOW TO ORDER



NOTE: USE ANY COMBINATION OF -X (AMPS) WITH ANY -Y RATINGS

E.G. **059.00101.00-A**(1AMPS)

For **X** options see product specification table.











059

MRI ROOM AND SHIELDED ENCLOSURE FILTERS

MODEL NO.	RATED CURRENT, A @ 40° C	TERMINAL OPTIONS			MAX. DIMENSIONS" (MM)		
		INPUT	ОИТРИТ	WIDTH	(LENGTH)	HEIGHT	
059.00101.00-A	1	Knock-Out Shielded Screw Type-M5	NPT Threaded Pipe- wire exit	4.33" (110)	20.87" (530)	3.94" (100)	
059.00102.00	1	Knock-Out Shielded Screw Type-M5	NPT Threaded Pipe- wire exit	4.33" (110)	20.87" (530)	3.94" (100)	
059.00102.00-B	1	Knock-Out Shielded Screw Type-M5	NPT Threaded Pipe- wire exit	4.33" (110)	20.87" (530)	3.94" (100)	
059.00103.00-C	1	Knock-Out Shielded Screw Type-M5	NPT Threaded Pipe- wire exit	4.33" (110)	20.87" (530)	3.94" (100)	
059.00501.00-A	5	Knock-Out Shielded Screw Type-M5	NPT Threaded Pipe- wire exit	4.33"(110)	18.11"(460)	3.94" (100)	
059.00502.00-B	5	Knock-Out Shielded Screw Type-M5	NPT Threaded Pipe- wire exit	4.33"(110)	18.11"(460)	3.94" (100)	
059.00503.00-C	5	Knock-Out Shielded Screw Type-M5	NPT Threaded Pipe- wire exit	4.33"(110)	18.11"(460)	3.94" (100)	
059.01001.00-A	10	Knock-Out Shielded Screw Type-M5	NPT Threaded Pipe- wire exit	4.33"(110)	18.11"(460)	3.94" (100)	
059.01002.00	10	Knock-Out Shielded Screw Type-M5	NPT Threaded Pipe- wire exit	4.72" (120)	22.84" (580)	5.12" (130)	
059.01002.00-B	10	Knock-Out Shielded Screw Type-M5	NPT Threaded Pipe- wire exit	4.72" (120)	22.84" (580)	5.12" (130)	
059.01003.00-C	10	Knock-Out Shielded Screw Type-M5	NPT Threaded Pipe- wire exit	4.72" (120)	22.84" (580)	5.12" (130)	
059.01501.00-A	15	Knock-Out Shielded Screw Type-M5	NPT Threaded Pipe- wire exit	4.72" (120)	22.84" (580)	5.12"(130)	
059.01502.00-B	15	Knock-Out Shielded Screw Type-M5	NPT Threaded Pipe- wire exit	4.72" (120)	19.69" (500)	5.12" (130)	
059.01503.00-C	15	Knock-Out Shielded Screw Type-M5	NPT Threaded Pipe- wire exit	4.72" (120)	19.69" (500)	5.12" (130)	
059.03001.00-A	30	Knock-Out Shielded Screw Type-M5	NPT Threaded Pipe- wire exit	4.72" (120)	19.69" (500)	5.12" (130)	
059.03002.00-B	30	Knock-Out Shielded Screw Type-M5	NPT Threaded Pipe- wire exit	4.72" (120)	19.69" (500)	5.12" (130)	
059.03003.00-C	30	Knock-Out Shielded Screw Type-M5	NPT Threaded Pipe- wire exit	5.51" (140)	27.16" (690)	5.12" (130)	
059.05001.00-A	50	Knock-Out Shielded Screw Type-M5	NPT Threaded Pipe- wire exit	5.51"(140)	27.16" (690)	5.12" (130)	
059.05002.00-B	50	Knock-Out Shielded Screw Type-M5	NPT Threaded Pipe- wire exit	5.51" (140)	27.16" (690)	5.12" (130)	
059.05003.00-C	50	Knock-Out Shielded Screw Type-M5	NPT Threaded Pipe- wire exit	5.51" (140)	27.16" (690)	5.12" (130)	

*CONTACT FACTORY FOR TYPICAL INSERTION LOSS, dB



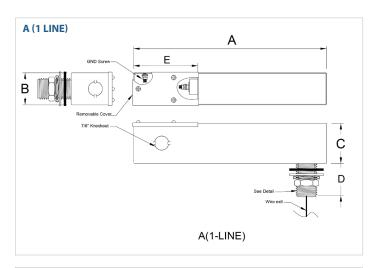


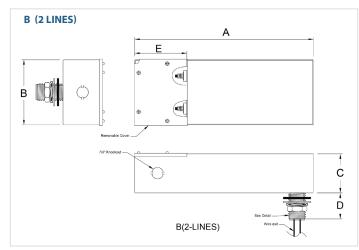


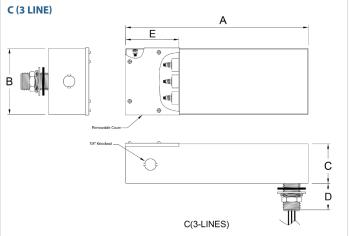


MRI ROOM AND SHIELDED ENCLOSURE FILTERS

059 MECHANICAL OUTLINES" (MM)







SERIES	(A)	В	С	D	E
A(1 LINE) (1/5/10/15A)	12.01"(305)	1.97"(50)	2.52''(64)	2.00"(51)	4.00"(102)
A(1 LINE) (30A)	12.01"(305)	1.97"(50)	2.52''(64)	2.00"(51)	4.00"(102)
A(1 LINE) (50A)	12.01"(305)	1.97"(50)	2.52"(64)	2.00"(51)	4.00"(102)
B(2 LINE) (1/5/10/15A)	12.01"(305)	3.50"(89)	2.52''(64)	2.00"(51)	4.00"(102)
B(2 LINE) (30A)	13.78"(350)	4.02"(102)	2.99"(76)	2.00"(51)	4.00"(102)
B(21 LINE) (50A)	13.78"(350)	5.00"(127)	2.99"(76)	2.00"(51)	4.00"(102)
C(3 LINE) (1/5/10A)	12.01"(305)	5.00"(127)	2.52''(64)	2.00"(51)	4.00"(102)
C(3 LINE) (15A)	13.78"(350)	5.00"(127)	2.99"(76)	2.00"(51)	4.00"(102)
C(3 LINE) (30A)	13.78"(350)	5.98"(152)	2.99"(76)	2.00"(51)	4.00"(102)
C(31 LINE) (50A)	13.78"(350)	6.77"(172)	2.99"(76)	2.00"(51)	4.00"(102)

TYPICAL TOLERANCE: +/- 0.02" (0.50MM)