Mounting Option

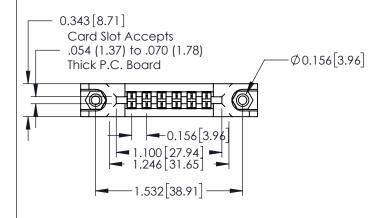
178-In-Line Card Guides

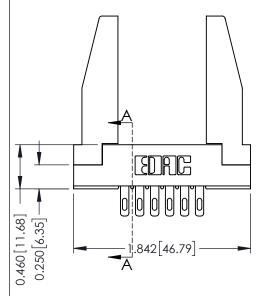
Contact Detail

500-Wire Hole .087x.015(2.21x0.38) - Tail LG.=.282(7.16) .156 [3.96] Contact Spacing with Single Centreline Row

THIS IS A C.A.D. GENERATED DRAWING


ORIGINAL





See Accompanying Pages for:

- Mounting Options
- Features and Specifications



Part Number: 306-006-500-178					
		DRAWN:	J.LEE	DATE: SEPT. 14/09	
		CHECKED:		DATE:	
	THESE DRAWINGS AND SPECIFICATIONS ARE THE PROPERTY OF EDAC INC.,AND SHALL NOT BE REPRODUCED,OR COPIED OR USED AS THE BASIS FOR THE MANUFACTURE OR SALE OF APPARATUS WITHOUT WRITTEN PERMISSION.	SCALE:	NTS	SHEET	1 OF 2
>		DRAWING	NUMBER		ISSUE
		3	06 Assembly		1
·					

