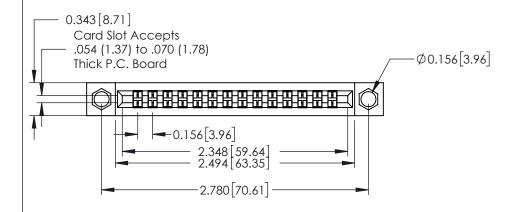
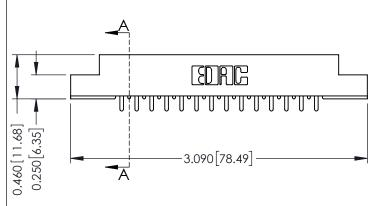
Mounting Option

104-.156 (3.96) Dia. Mounting Holes

Contact Detail

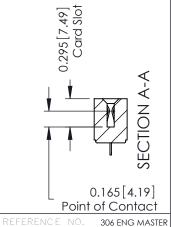
521-P.C. Tail .037x.015(0.94x0.38) - Tail LG.=.125(3.18) .156 [3.96] Contact Spacing with Single Centreline Row





See Accompanying Pages for:

- **Mounting Options**
- **Features and Specifications**



306 / 316 / 356 Card Edge Connector Part Number: 306-014-521-104

YOUR CONNECTION TO QUALITY & SERVICE

DATE: SEPT. 14/09 J.LEE SHEET 1 OF 2 NTS

306 Assembly

