## **Mounting Option**

108-#4-40 Unified Threaded Inserts

## **Contact Detail**

521-P.C. Tail .037x.015(0.94x0.38) - Tail LG.=.125(3.18) .156 [3.96] Contact Spacing with Single Centreline Row

THIS IS A C.A.D. GENERATED DRAWING

ORIGINAL

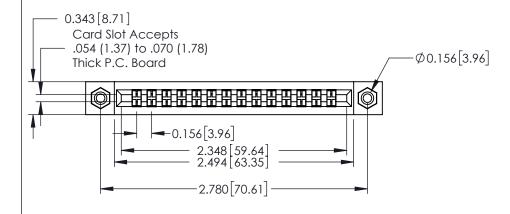
DATE: SEPT. 14/09

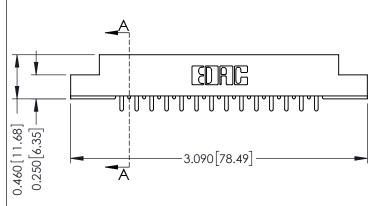
SHEET 1 OF 2

J.LEE

306 Assembly


NTS





## **See Accompanying Pages for:**

- Mounting Options
- Features and Specifications



306 / 316 / 356 Card Edge Connector Part Number: 306-014-521-108			AC.
			DRA
			СН
	EDAC INC	THESE DRAWINGS AND SPECIFICATIONS	SC
	ORONTO, ONTARIO	ARE THE PROPERTY OF EDAC INC.,AND SHALL NOT BE REPRODUCED,OR COPIED	DRA
	CANADA	OR USED AS THE BASIS FOR THE MANUFACTURE OR SALE OF APPARATUS	
YOUR CONNECTION TO Q	UALITY & SERVICE	WITHOUT WRITTEN PERMISSION.	

