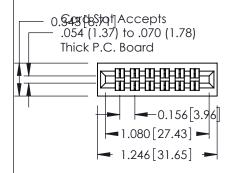
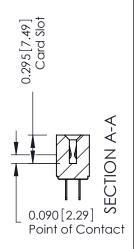
## **Mounting Option**

01-No Mounting Lugs

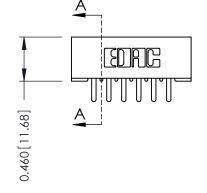
**Contact Detail** 

520-P.C. Tail .046x.013(1.17x0.33) - Tail LG.=.213(5.41) .156 [3.96] Contact Spacing x .140 [3.56] Row Spacing





305 ENG MASTER



**See Accompanying Page for: Mounting Options** 

305 / 315 / 355 Card Edge Connector Part Number: 315-012-520-201

YOUR CONNECTION TO QUALITY & SERVICE

J.LEE DATE: SEPT. 21/09 SHEET 1 OF 2 NTS 305 Assembly

