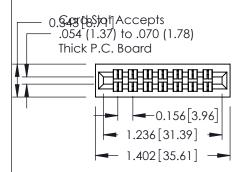
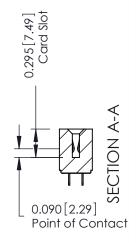
Mounting Option 01-No Mounting Lugs

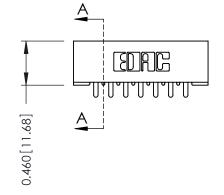
Contact Detail

521-P.C. Tail .037x.013(0.94x0.33) - Tail LG.=.125(3.18) .156 [3.96] Contact Spacing x .140 [3.56] Row Spacing





305 ENG MASTER



See Accompanying Page for: Mounting Options

305 / 315 / 355 Card Edge Connector Part Number: 315-014-521-201

YOUR CONNECTION TO QUALITY & SERVICE

J.LEE DATE: SEPT. 21/09 NTS SHEET 1 OF 2

305 Assembly

