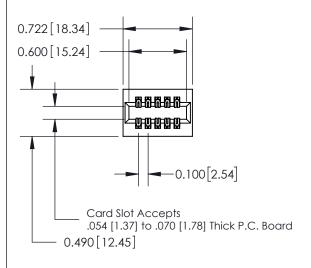
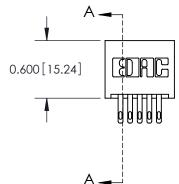
Mounting Option 01-No Mounting Lugs **Contact Detail**

500-Wire Hole .050x.025(1.27x0.64) - Tail LG=.260(6.60) .100 [2.54] Contact Spacing x .300 [7.62] Row Spacing

0.600[15.24]





See Accompanying Page for: Mounting Options

325 Card Edge Connector
Part Number: 325-010-500-20

YOUR CONNECTION TO QUALITY & SERVICE

CANADA

WITHOUT WRITTEN PERMISSION.

	ACAD REFERENCE NO	. 325 ENG MASTER			
	DRAWN: J.LEE	DATE: OCT. 06/09			
	CHECKED:	DATE:			
	SCALE: NTS	SHEET 1 OF 2			
0	DRAWING NUMBER	ISSUE			
	325 Assembly	1			

SECTION A-A

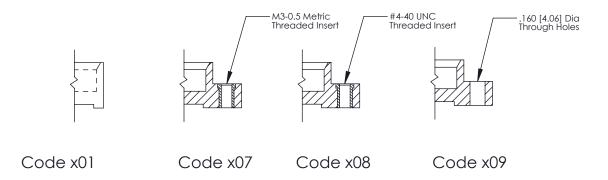
THIS IS A C.A.D. GENERATED DRAWING
DO NOT MAKE MANUAL REVISIONS TO MASTER.



SSUE NUMBER

DRIGINAL

1



325 Card Edge Connector				ACAD REFERENCE NO. 325 ENG MASTER			
Mounting Options		DRAWN:	J.LEE	DATE: O	CT. 06/09		
			CHECKED:		DATE:		
	TORONTO, ONTARIO CANADA	OR USED AS THE BASIS FOR THE MANUFACTURE OR SALE OF APPARATUS	SCALE:	NTS	SHEET 2	2 OF 2	
			DRAWING	NUMBER		ISSUE	
			3	25 Assembly		1	