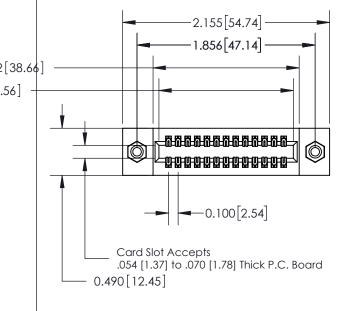
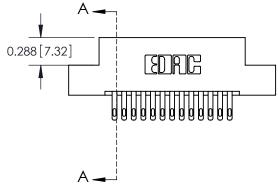
Mounting Option 08-#4-40 Unified Threaded Inserts

.56]

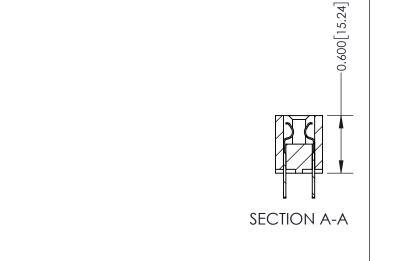
Contact Detail

500-Wire Hole .050x.025(1.27x0.64) - Tail LG=.260(6.60) .100 [2.54] Contact Spacing x .300 [7.62] Row Spacing





See Accompanying Page for: Mounting Options



325 Card Edge Connector			ACAD REFERENCE NO. 325 ENG MASTER				
Part Number: 325-026-500-208		DRAWN:	J.LEE	DATE: O	CT. 06/09		
		CHECKED:		DATE:			
EDAC INC	THESE DRAWINGS AND SPECIFICATIONS	SCALE:	NTS	SHEET	1 OF 2		
TORONTO, ONTARIO	ARE THE PROPERTY OF EDAC INC.AND SHALL NOT BE REPRODUCED, OR COPIED OR USED AS THE BASIS FOR THE MANUFACTURE OR SALE OF APPARATUS WITHOUT WRITTEN PERMISSION.	DRAWING	NUMBER		ISSUE		
YOUR CONNECTION TO QUALITY & SERVICE		(325 Assembly		1		

THIS IS A C.A.D. GENERATED DRAWING
DO NOT MAKE MANUAL REVISIONS TO MASTER.



SSUE NUMBER

DRIGINAL

1



325 Card Edge Connector			ACAD REFERENCE NO. 325 ENG MASTER				
Mounting Options		DRAWN:	J.LEE	DATE: O	CT. 06/09		
		CHECKED:		DATE:			
	EDAC INC TORONTO, ONTARIO	THESE DRAWINGS AND SPECIFICATIONS ARE THE PROPERTY OF EDAC INC.,AND SHALL NOT BE REPRODUCED,OR COPIED OR USED AS THE BASIS FOR THE	SCALE:	NTS	SHEET 2	2 OF 2	
			DRAWING	NUMBER		ISSUE	
YOUR CONNECTION TO QUALITY	CANADA	MANUFACTURE OR SALE OF APPARATUS	3	25 Assembly		1	