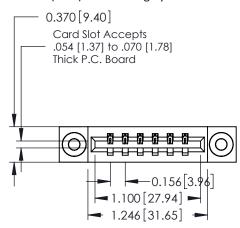
**Mounting Option** 

03-.116 (2.95) I.D. Floating Eyelets



**Contact Detail** 

521-P.C. Tail .025 Sq.(0.64 Sq.) - Tail LG=.150(3.81) .156 [3.96] Contact Spacing x .200 [5.08] Row Spacing

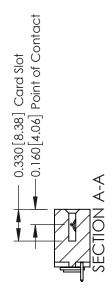
THIS IS A C.A.D. GENERATED DRAWING DO NOT MAKE MANUAL REVISIONS TO MASTER.

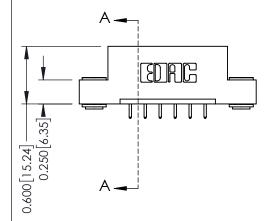


ISSUE NUMBER

ORIGINAL

1





**See Accompanying Pages for:** 

- **Contact Bend Details**
- **Mounting Options**

337 / 387 Series Card Edge Connector	ſ
Part Number: 337-006-521-103	



**EDAC INC** TORONTO, ONTARIO CANADA

THESE DRAWINGS AND SPECIFICATIONS ARE THE PROPERTY OF EDAC INC.,AND SHALL NOT BE REPRODUCED,OR COPIED OR USED AS THE BASIS FOR THE MANUFACTURE OR SALE OF APPARATUS WITHOUT WRITTEN PERMISSION.

ACAD REFERENCE NO. 337 ENG MAS			
DRAWN: J.LEE	DATE: OCT. 06/09		
CHECKED:	DATE:		
SCALE: NTS	SHEET 1 OF 3		
DRAWING NUMBER	ISSUE		
337 Assembly	1		



ISSUE NUMBER

ORIGINAL

1



337 / 387 Series Card Edge	7 / 387 Series Card Edge Connector		337 ENG	G MASTER	
Contact Bend Detail		DRAWN: J.LEE	NN: J.LEE DATE: OCT. 06/09		
Corridor Beria Delaii	Confact Bend Defail		DATE:		
EDAC INC TORONTO, ONTARIO CANADA YOUR CONNECTION TO QUALITY & SERVICE  THESE DRAWINGS AND SPECIFICATIONS ARE THE PROPERTY OF EDAC INC., AND SHALL NOT BE REPRODUCED, OR COPIED OR USED AS THE BASIS FOR THE MANUFACTURE OR SALE OF APPARATUS WITHOUT WRITTEN PERMISSION.		SCALE: NTS	SHEET	2 <b>OF</b> 3	
	SHALL NOT BE REPRODUCED,OR COPIED	DRAWING NUMBER		ISSUE	
	337 Assembly		1		

