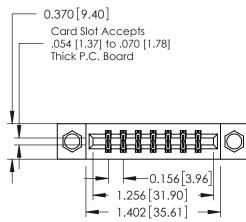
Mounting Option

0.600 [15.24] -0.420 [10.67] -0.170 [4.32] -

08-#4-40 Unified Threaded Inserts



Contact Detail

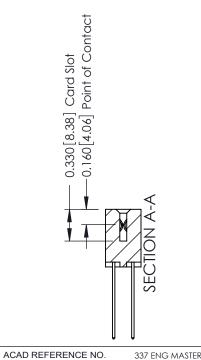
THIS IS A C.A.D. GENERATED DRAWING 544-Wire Wrap .050x.025(1.27x0.64) - Tail LG=.750(19.05)po NOT MAKE MANUAL REVISIONS TO MASTER. .156 [3.96] Contact Spacing x .200 [5.08] Row Spacing

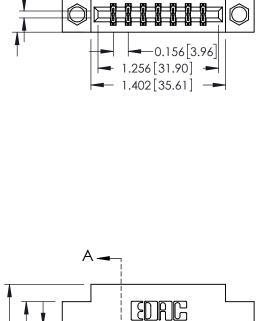


ISSUE NUMBER

ORIGINAL

1





See Accompanying Pages for:

Mounting Options

Contact Bend Details

337 / 387 Series Card Edge Connector Part Number: 337-014-544-808

EDAC INC TORONTO, ONTARIO CANADA

THESE DRAWINGS AND SPECIFICATIONS ARE THE PROPERTY OF EDAC INC.,AND SHALL NOT BE REPRODUCED, OR COPIED OR USED AS THE BASIS FOR THE

DRAWN: DATE: OCT. 06/09 J.LEE CHECKED: DATE: OF 3 SCALE: NTS SHEET DRAWING NUMBER **ISSUE** 337 Assembly

MANUFACTURE OR SALE OF APPARATUS YOUR CONNECTION TO QUALITY & SERVICE WITHOUT WRITTEN PERMISSION.



ISSUE NUMBER

ORIGINAL

1



337 / 387 Series Card Edge Connector Contact Bend Detail		ACAD REFERENCE NO. 337 E		G MASTER
		DRAWN: J.LEE	DATE: OCT. 06/09	
		CHECKED: DATE:		
EDAC INC TORONTO, ONTARIO CANADA YOUR CONNECTION TO QUALITY & SERVICE	THESE DRAWINGS AND SPECIFICATIONS ARE THE PROPERTY OF EDAC INC.,AND SHALL NOT BE REPRODUCED, OR COPIED OR USED AS THE BASIS FOR THE MANUFACTURE OR SALE OF APPARATUS WITHOUT WRITTEN PERMISSION.	SCALE: NTS	SHEET	2 OF 3
		DRAWING NUMBER		ISSUE
		337 Assembly		1

