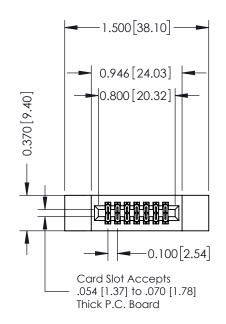
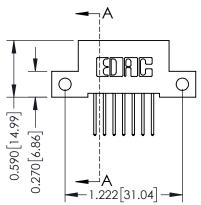
## **Mounting Option**

12-.128 (3.25) Dia. Side Mounting Holes





## **See Accompanying Pages for:**

- Contact Bend Details
- Mounting Options

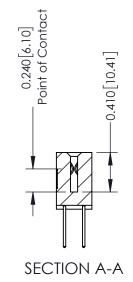
## **Contact Detail**

523-P.C. Tail .025 Sq.(0.64 Sq.) - Tail LG=.400(10.16) .100 [2.54] Contact Spacing x .200 [5.08] Row Spacing THIS IS A C.A.D. GENERATED DRAWING



ISSUE NUMBER

ORIGINAL



| 342 / 392 Card Edge Connector   | ACAD REFERENCE NO. 342 ENG MASTER |         |           |  |
|---|-----------------------------------|---------|-----------|--|
| Part Number: 342-014-523-212  | DRAWN: J.LEE                      | DATE: O | CT. 06/09 |  |
| Pari Number: 342-014-323-212  | CHECKED:                          | DATE:   |           |  |
| EDAC INC THESE DRAWINGS AND SPECIFICATIONS  | SCALE: NTS                        | SHEET   | 1 OF 3    |  |
| TORONTO, ONTARIO  ARE THE PROPERTY OF EDAC INCAND SHALL NOT BE REPRODUCED, OR COPIED OR USED AS THE RASIS FOR THE | DRAWING NUMBER                    |         | ISSUE     |  |
| YOUR CONNECTION TO QUALITY & SERVICE WITHOUT WRITTEN PERMISSION.  | 342 Assembly                      |         | 1         |  |

THIS IS A C.A.D. GENERATED DRAWING DO NOT MAKE MANUAL REVISIONS TO MASTER. ISSUE NUMBER

ORIGINAL

1



| 342 / 392 Series Card Edge Connector<br>Contact Bend Detail |  | ACAD REFERENCE NO. 342 ENG MASTER |             |                         |       |
|---|--|-----------------------------------|-------------|-------------------------|-------|
|   |  | DRAWN:                            | J.LEE       | DATE: <b>OCT. 06/09</b> |       |
|   |  | CHECKED:                          |             | DATE:                   |       |
| EDAC INC THESE DRAWINGS AND SPECIFICATION                   | SCALE:   | NTS                               | SHEET :     | 2 OF 3                  |       |
| TORONTO, ONTARIO  | OR USED AS THE BASIS FOR THE<br>MANUFACTURE OR SALE OF APPARATUS | DRAWING                           | NUMBER      |                         | ISSUE |
| YOUR CONNECTION TO QUALITY & SERVICE                        |  | 3                                 | 42 Assembly |                         | 1     |

THIS IS A C.A.D. GENERATED DRAWING DO NOT MAKE MANUAL REVISIONS TO MASTER



ISSUE NUMBER

ORIGINAL

1



| 342 / 392 Card Edge Connector<br>Mounting Options |  | ACAD REFERENCE NO. 342 ENG MASTER |                         |        |  |  |
|---|--|-----------------------------------|-------------------------|--------|--|--|
|   |  | DRAWN: J.LEE                      | DATE: <b>OCT. 06/09</b> |        |  |  |
|   |  | CHECKED:                          | DATE:                   |        |  |  |
|   | THESE DRAWINGS AND SPECIFICATIONS  | SCALE: NTS                        | SHEET :                 | 3 OF 3 |  |  |
| TORONTO, ONTARIO                                  | ARE THE PROPERTY OF EDAC INC.,AND SHALL NOT BE REPRODUCED,OR COPIED OR USED AS THE BASIS FOR THE | DRAWING NUMBER                    | •                       | ISSUE  |  |  |
| YOUR CONNECTION TO QUALITY & SERVICE              | MANUFACTURE OR SALE OF APPARATUS   | 342 Assembly                      |                         | 1      |  |  |