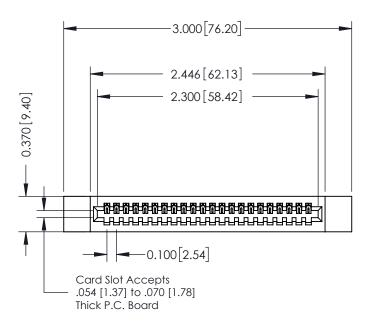
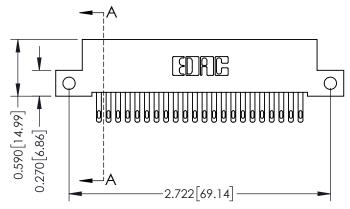
Mounting Option

12-.128 (3.25) Dia. Side Mounting Holes

Contact Detail

500-Wire Hole .050x.025(1.27x0.64) - Tail LG=.270(6.86) .100 [2.54] Contact Spacing x .200 [5.08] Row Spacing





342 / 392 Card Edge Connector Part Number: 342-022-500-112

YOUR CONNECTION TO QUALITY & SERVICE

	Did titte	27.11.2. 00.1.00,07		
	CHECKED:	DATE:		
	SCALE: NTS	SHEET	1 OF 3	
D	DRAWING NUMBER		ISSUE	
	342 Assembly		1	

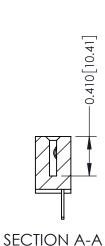
DRAWN:

342 ENG MASTER

DATE: OCT. 06/09

See Accompanying Pages for:

- **Contact Bend Details**
- **Mounting Options**



THIS IS A C.A.D. GENERATED DRAWING DO NOT MAKE MANUAL REVISIONS TO MASTER. ISSUE NUMBER

ORIGINAL

1



342 / 392 Series Card Edge Connector Contact Bend Detail			ACAD REFERENCE NO. 342 ENG MASTER			
			J.LEE	DATE: OCT. 06/09		
Corridor bendi Dendii		CHECKED:		DATE:		
	THESE DRAWINGS AND SPECIFICATIONS ARE THE PROPERTY OF EDAC INCAND	SCALE:	NTS	SHEET :	2 OF 3	
TORONTO, ONTARIO	TORONTO, ONTARIO CANADA QUALITY & SERVICE CANADA QUALITY & SERVICE CANADA QUALITY & SERVICE CANADA WITHOUT WRITTEN PERMISSION.	DRAWING	NUMBER		ISSUE	
		3	42 Assembly		1	

THIS IS A C.A.D. GENERATED DRAWING DO NOT MAKE MANUAL REVISIONS TO MASTER



ISSUE NUMBER

ORIGINAL

1



342 / 392 Card Edge Conne	ACAD REFERENCE NO. 342 ENG MASTER				
Mounting Options	DRAWN: J.LEE	DATE: OCT. 06/09			
Modrilling Options		CHECKED:	DATE:		
EDAC INC		SCALE: NTS	SHEET :	3 OF 3	
TORONTO, ONTARIO	ARE THE PROPERTY OF EDAC INC.,AND SHALL NOT BE REPRODUCED,OR COPIED OR USED AS THE BASIS FOR THE	DRAWING NUMBER	•	ISSUE	
YOUR CONNECTION TO QUALITY & SERVICE	MANUFACTURE OR SALE OF APPARATUS	342 Assembly		1	