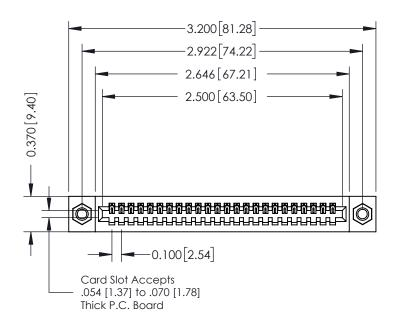
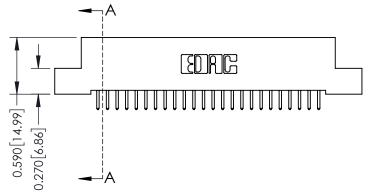
Mounting Option

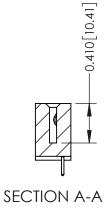
07-M3-0.5 Metric Threaded Inserts

Contact Detail

521-P.C. Tail .025 Sq.(0.64 Sq.) - Tail LG=.160(4.06) .100 [2.54] Contact Spacing x .200 [5.08] Row Spacing







See Accompanying Pages for:

- **Contact Bend Details**
- **Mounting Options**

| 342 / 392 Card Edge Connector |
|-------------------------------|
| Part Number: 342-024-521-107 |



| | ACAD REFERENCE NO | 342 ENG MASTER |
|---|-------------------|------------------|
| | DRAWN: J.LEE | DATE: OCT. 06/09 |
| | CHECKED: | DATE: |
| | SCALE: NTS | SHEET 1 OF 3 |
|) | DRAWING NUMBER | ISSUE |

342 Assembly

THIS IS A C.A.D. GENERATED DRAWING DO NOT MAKE MANUAL REVISIONS TO MASTER. ISSUE NUMBER

ORIGINAL

1



| 342 / 392 Series Card Edge Connector Contact Bend Detail | | | ACAD REFERENCE NO. 342 ENG MASTER | | | |
|---|---|----------|-----------------------------------|------------------|--------|--|
| | | | J.LEE | DATE: OCT. 06/09 | | |
| Confider bend beldii | | CHECKED: | | DATE: | | |
| EDAC INC TORONTO, ONTARIO | THESE DRAWINGS AND SPECIFICATIONS ARE THE PROPERTY OF EDAC INC.,AND SHALL NOT BE REPRODUCED,OR COPIED OR USED AS THE BASIS FOR THE MANUFACTURE OR SALE OF APPARATUS WITHOUT WRITTEN PERMISSION. | SCALE: | NTS | SHEET : | 2 OF 3 | |
| | | DRAWING | NUMBER | | ISSUE | |
| YOUR CONNECTION TO QUALITY & SERVICE | | 3 | 42 Assembly | | 1 | |

THIS IS A C.A.D. GENERATED DRAWING DO NOT MAKE MANUAL REVISIONS TO MASTER



ISSUE NUMBER

ORIGINAL

1



| 342 / 392 Card Edge Conne | ACAD REFERENCE NO. 342 ENG MASTER | | | |
|--------------------------------------|---|----------------|-----------|--------|
| Mounting Options | DRAWN: J.LEE | DATE: O | CT. 06/09 | |
| Moorning Ophons | | CHECKED: | DATE: | |
| EDAC INC | OR USED AS THE BASIS FOR THE MANUFACTURE OR SALE OF APPARATUS | SCALE: NTS | SHEET : | 3 OF 3 |
| TORONTO, ONTARIO | | DRAWING NUMBER | • | ISSUE |
| YOUR CONNECTION TO QUALITY & SERVICE | | 342 Assembly | | 1 |