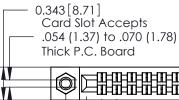
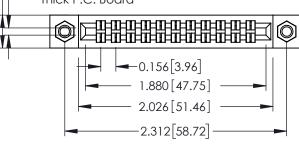
**Mounting Option** 

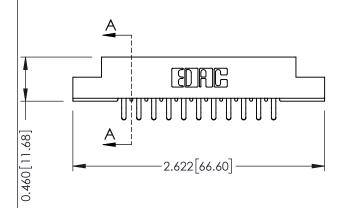
**Contact Detail** 

07-M3-0.5 Metric Threaded Inserts

556-Extender Board Bend (Code 520 Contacts) .156 [3.96] Contact Spacing x .140 [3.56] Row Spacing







**See Accompanying Page for: Mounting Options** 

J.LEE

305 / 315 / 355 Card Edge Connector Part Number: 355-022-556-507

YOUR CONNECTION TO QUALITY & SERVICE

NTS SHEET 1 OF 2 305 Assembly

0.125[3.18]

Point of Contact 305 ENG MASTER

DATE: SEPT. 21/09

0.330 [8.38] Card Slot

