Mounting Option
.156 (3.96) Dia. Mounting Holes

**Contact Detail** 

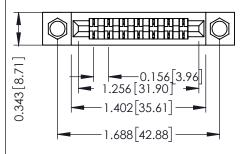
PC Tail .046x.014(1.17x0.36) - Tail LG=.213(5.41) .156 [3.96] Contact Spacing x .200 [5.08] Row Spacing THIS IS A C.A.D. GENERATED DRAWING

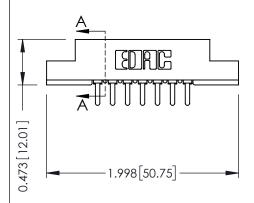
ER.

1220E NOMBER

ORIGINAL

1





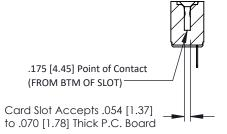
## **See Accompanying Pages for:**

- Contact Bend Details
- Mounting Options



307 ENG MASTER
DATE: AUG. 11/09

SHEET 1 OF 3



J.LEE

307 Assembly

NTS

307 / 357 Card Edge Connector	
Part Number: 357-007-521-104	
Pari Number: 357-007-521-104	
	DRAWINGS AND SPECIFICATIONS SCALE:
>	THE PROPERTY OF EDAC INC., AND NOT BE REPRODUCED, OR COPIED DRAWING SED AS THE BASIS FOR THE FACTURE OR SALE OF APPARATUS
YOUR CONNECTION TO QUALITY & SERVICE WITHOUT	OUT WRITTEN PERMISSION.



