Mounting Option
In-Line Card Guides

Contact Detail

PC Tail .046x.013(1.17x0.33) - Tail LG=.358(9.09) .156 [3.96] Contact Spacing x .200 [5.08] Row Spacing THIS IS A C.A.D. GENERATED DRAWING
DO NOT MAKE MANUAL REVISIONS TO MAS

ER.

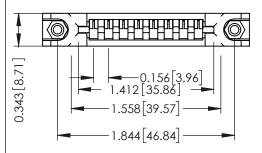
ISSUE NUMBER

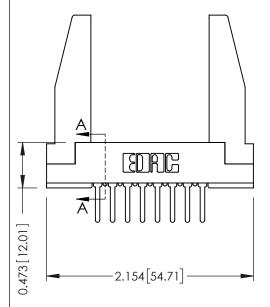
ORIGINAL

307 ENG MASTER

DATE: AUG. 11/09

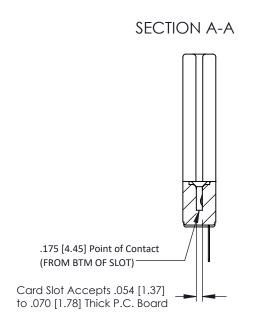
SHEET 1 OF 3





See Accompanying Pages for:

- Contact Bend Details
- Mounting Options



J.LEE

307 Assembly

NTS





