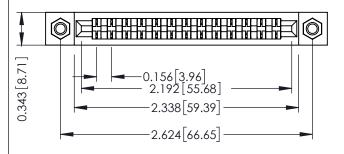
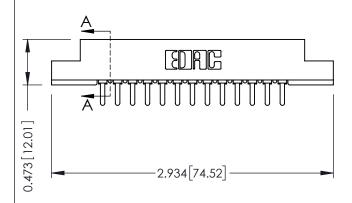
Mounting Option
M3-0.5 Metric Threaded Inserts

**Contact Detail** 

PC Tail .046x.014(1.17x0.36) - Tail LG=.213(5.41) .156 [3.96] Contact Spacing x .200 [5.08] Row Spacing THIS IS A C.A.D. GENERATED DRAWING DO NOT MAKE MANUAL REVISIONS TO MAS

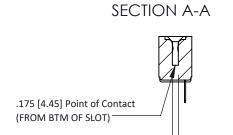
ORIGINAL





## **See Accompanying Pages for:**

- Contact Bend Details
- Mounting Options



Card Slot Accepts .054 [1.37] to .070 [1.78] Thick P.C. Board

307 / 357 Card Edge Connector Part Number: 357-013-521-107		
	EDAC INC	THESE DRAWINGS

TORONTO, ONTARIO
CANADA
YOUR CONNECTION TO QUALITY & SERVICE

THESE DRAWINGS AND SPECIFICATIONS
ARE THE PROPERTY OF EDAC INC.,AN
SHALL NOT BE REPRODUCED,OR COPI
OR USED AS THE BASIS FOR THE
MANUFACTURE OR SALE OF APPARATU

DRAWN: J.LEE DATE: AUG. 11/09
CHECKED: DATE:
SCALE: NTS SHEET 1 OF 3
DRAWING NUMBER ISSUE
307 Assembly 1

307 ENG MASTER



