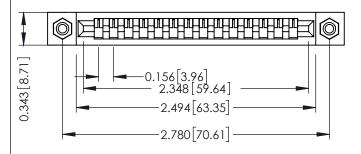
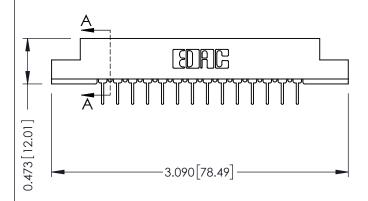
Mounting Option #4-40 Unified Threaded Inserts **Contact Detail**

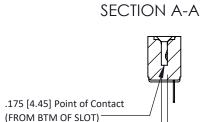
PC Tail .023x.013(0.58x0.33) - Tail LG=.213(5.41) .156 [3.96] Contact Spacing x .200 [5.08] Row Spacing





See Accompanying Pages for:

- **Contact Bend Details**
- **Mounting Options**



Card Slot Accepts .054 [1.37]

to .070 [1.78] Thick P.C. Board

ACAD REFERENCE NO.

307 / 357 Card Edge Connector Part Number: 357-014-531-108	
	AC INC THESE DRAWINGS AND SPECIFICATIONS ARE THE PROPERTY OF EDAC INC., AND

YOUR CONNECTION TO QUALITY & SERVICE

SHALL NOT BE REPRODUCED, OR COPIED DRAWING NUMBER

DATE: AUG. 11/09 J.LEE NTS SHEET 1 OF 3 307 Assembly

307 ENG MASTER



