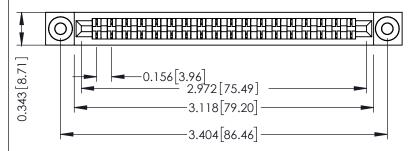
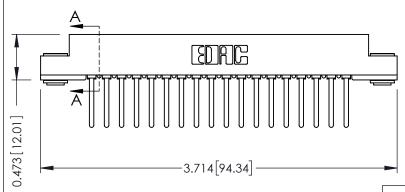
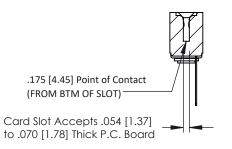
Mounting Option .116 (2.95) I.D. Floating Eyelets **Contact Detail**

Wire Wrap .046x.014(1.17x0.36) - Tail LG=.495(12.57) .156 [3.96] Contact Spacing x .200 [5.08] Row Spacing





SECTION A-A



J.LEE

307 / 357 Card Edge Connector Part Number: 357-018-541-103

YOUR CONNECTION TO QUALITY & SERVICE

NTS SHEET 1 OF 3 307 Assembly

307 ENG MASTER

DATE: AUG. 11/09

See Accompanying Pages for:

- **Contact Bend Details**
- **Mounting Options**



