Mounting Option
In-Line Card Guides

Contact Detail

Extender Board Bend (Code 522 Contacts)
.156 [3.96] Contact Spacing x .200 [5.08] Row Spacing

THIS IS A C.A.D. GENERATED DRAWING DO NOT MAKE MANUAL REVISIONS TO MAS

ER.

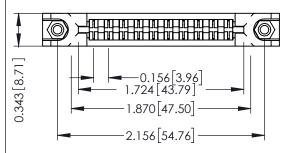
ISSUE NUMBER

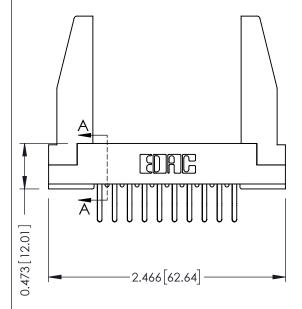
ORIGINAL

307 ENG MASTER

DATE: AUG. 11/09

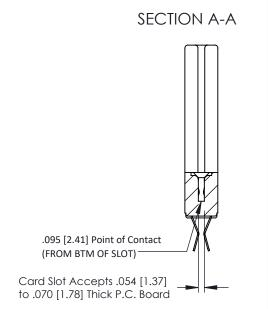
SHEET 1 OF 3





See Accompanying Pages for:

- Contact Bend Details
- Mounting Options



J.LEE

307 Assembly

NTS





