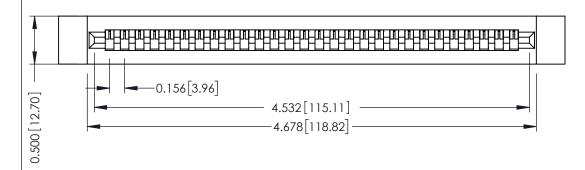
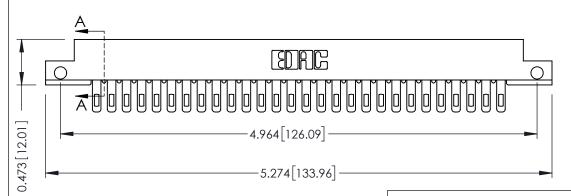
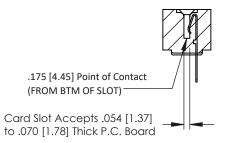
Mounting Option Contact Detail

.128 (3.25) Dia. Side Mounting Holes Wire Hole .087x.013(2.21x0.33) - Tail LG=.282(7.16) .156 [3.96] Contact Spacing x .200 [5.08] Row Spacing





SECTION A-A



307 / 357 Card Edge Connector Part Number: 357-028-505-112

YOUR CONNECTION TO QUALITY & SERVICE

J.LEE DATE: AUG. 11/09 SHEET 1 OF 3 307 Assembly

307 ENG MASTER

See Accompanying Pages for:

- **Contact Bend Details**
- **Mounting Options**



