
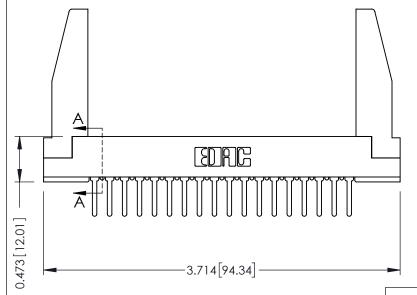
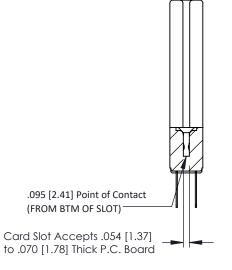
**Mounting Option** In-Line Card Guides **Contact Detail** 

PC Tail .046x.013(1.17x0.33) - Tail LG=.358(9.09) .156 [3.96] Contact Spacing x .200 [5.08] Row Spacing





## **SECTION A-A**



307 / 357 Card Edge Connector Part Number: 357-036-522-278

YOUR CONNECTION TO QUALITY & SERVICE

J.LEE DATE: AUG. 11/09 NTS SHEET 1 OF 3

307 Assembly

307 ENG MASTER

**See Accompanying Pages for:** 

- **Contact Bend Details**
- **Mounting Options**



