
Mounting Option
.116 (2.95) I.D. Floating Eyelets

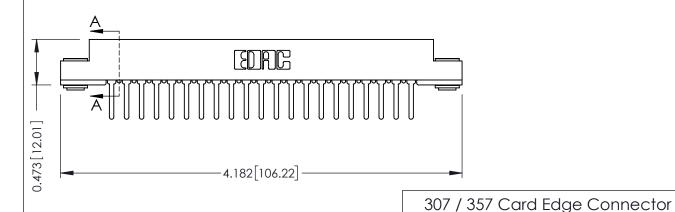
Contact Detail

PC Tail .046x.013(1.17x0.33) - Tail LG=.358(9.09) .156 [3.96] Contact Spacing x .200 [5.08] Row Spacing THIS IS A C.A.D. GENERATED DRAWING DO NOT MAKE MANUAL REVISIONS TO MAS ER.

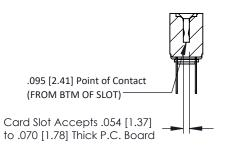
1220E MOMBER

ORIGINAL





SECTION A-A



J.LEE

Part Nur

Part Number: 357-042-522-203

EDAC INC
TORONTO, ONTARIO
CANADA
YOUR CONNECTION TO QUALITY & SERVICE

THESE DRAWINGS AND SPECIFICATIONS
ARE THE PROPERTY OF EDAC INC.,AND
SHALL NOT BE REPRODUCED,OR COPIE
OR USED AS THE BASIS FOR THE
MANUFACTURE OR SALE OF APPARATUS
WITHOLIT WRITTEN PERMISSION

SCALE: NTS SHEET 1 OF 3

DRAWING NUMBER

307 Assembly 1 ISSUE

307 ENG MASTER

DATE: AUG. 11/09

See Accompanying Pages for:

- Contact Bend Details
- Mounting Options



