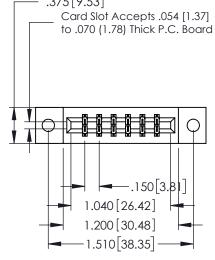
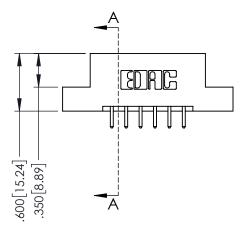
Mounting Option

02-.128 (3.25) Dia. Mounting Holes

.375 [9.53]

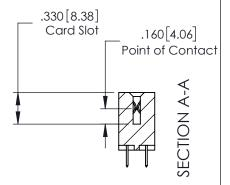




Contact Detail

520-P.C. Tail .030x.018(0.76x0.46) - Tail LG=.175(4.45) .150 [3.81] Contact Spacing x .200 [5.08] Row Spacing





379 Series Card Edge Connector Part Number: 379-012-520-202



SHEET 1 OF 3 NTS 379 Assembly

ACAD REFERENCE NO. 379 ENG MASTER

DATE: OCT. 14/09

J.LEE

See Accompanying Page for:

- **Bend Detail**
- **Mounting Options**









379 Series Card Edge Connector Contact Bend Detail

YOUR CONNECTION TO QUALITY & SERVICE

CANADA

	ACAD REFERENCE N	. 379 ENG MASTER
	DRAWN: J.LEE	DATE: OCT. 14/09
	CHECKED:	DATE:
ED	SCALE: NTS	SHEET 2 OF 3
	DRAWING NUMBER	ISSUE

379 Assembly

THIS IS A C.A.D. GENERATED DRAWING DO NOT MAKE MANUAL REVISIONS TO MASTER



ISSUE NUMBE

ORIGINAL

1



379 Series Card Edge Connector	ACAD REFERENCE NO. 379 ENG MASTER
Mounting Options	DRAWN: J.LEE DATE: OCT. 14/09
Moorning Ophons	CHECKED: DATE:
EDAC INC THESE DRAWINGS AND SPEC	
IORONIO, ONIARIO SHALL NOT BE REPRODUCE	ED,OR COPIED DRAWING NUMBER ISSUE
YOUR CONNECTION TO QUALITY & SERVICE WITHOUT WRITTEN PERMISSIC	APPARATUS 270 Accomply 1