**Mounting Option** 

12-.128 (3.25) Dia. Side Mounting Holes

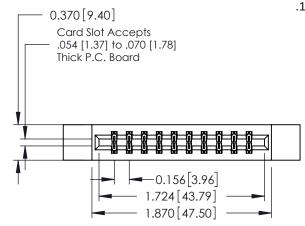
**Contact Detail** 

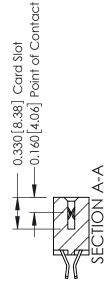
555-Extender Board Bend (Code 500 Contacts) .156 [3.96] Contact Spacing x .200 [5.08] Row Spacing THIS IS A C.A.D. GENERATED DRAWING DO NOT MAKE MANUAL REVISIONS TO MASTER.

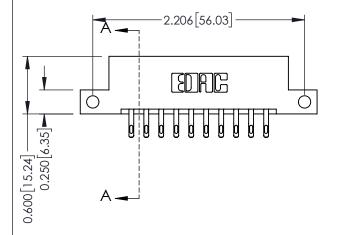


ISSUE NUMBER

ORIGINAL







**See Accompanying Pages for:** 

- **Contact Bend Details**
- **Mounting Options**

337 / 387 Series Card Edge Connector Part Number: 387-020-555-212



**EDAC INC** TORONTO, ONTARIO CANADA

THESE DRAWINGS AND SPECIFICATIONS ARE THE PROPERTY OF EDAC INC., AND SHALL NOT BE REPRODUCED, OR COPIED OR USED AS THE BASIS FOR THE MANUFACTURE OR SALE OF APPARATUS WITHOUT WRITTEN PERMISSION.

| ACAD REFERENCE NO. | 337 ENG MASTER   |  |  |
|--------------------|------------------|--|--|
| DRAWN: J.LEE       | DATE: OCT. 06/09 |  |  |
| CHECKED:           | DATE:            |  |  |
| SCALE: NTS         | SHEET 1 OF 3     |  |  |
| DRAWING NUMBER     | ISSUE            |  |  |
| 337 Assembly       | 1                |  |  |



ISSUE NUMBER

ORIGINAL

1



| 337 / 387 Series Card Edge  | ACAD REFERENCE NO.  | 337 ENG MASTER |                  |               |
|---|---|----------------|------------------|---------------|
| Contact Bend Detail   |   | DRAWN: J.LEE   | DATE: OCT. 06/09 |               |
|   |   | CHECKED:       | DATE:            |               |
| EDAC INC TORONTO, ONTARIO CANADA YOUR CONNECTION TO QUALITY & SERVICE | THESE DRAWINGS AND SPECIFICATIONS ARE THE PROPERTY OF EDAC INC.,AND SHALL NOT BE REPRODUCED,OR COPIED OR USED AS THE BASIS FOR THE MANUFACTURE OR SALE OF APPARATUS WITHOUT WRITTEN PERMISSION. | SCALE: NTS     | SHEET            | 2 <b>OF</b> 3 |
|   |   | DRAWING NUMBER |                  | ISSUE         |
|   |   | 337 Assembly   |                  | 1             |

