-1.535^{38.99} 1.275 [32.39] "D" -.960[24.38] -.800 [20.32] -2x Ø.156[3.96] CARD SLOT ACCEPTS .600[15.24] 250 [6.35] -.054" [1.37] TO .070"[1.78] THICK PCB

THIS IS A C.A.D. GENERATED DRAWING DO NOT MAKE MANUAL REVISIONS TO MASTER.



ORIGINAL (1)

.160[4.06]
POINT OF
CONTACT

.330[8.38]
CARD SLOT

.150 [3.81]

3

EDAC INC
TORONTO, ONTARIO

CANADA

YOUR CONNECTION TO QUALITY & SERVICE

THESE DRAWINGS AND SPECIFICATIONS ARE THE PROPERTY OF EDAC INC., AND SHALL NOT BE REPRODUCED, OR COPIED OR USED AS THE BASIS FOR THE MANUFACTURE OR SALE OF APPARATUS WITHOUT WRITTEN PERMISSION.

345-ENG-MASTER

DATE:MAY.16/2017

ACAD REFERENCE NO.

SECTION A-A

DRAWN: R.STA.MONICA

345/395 SERIES CARD EDGE CONNECTOR PART NUMBER: 395-014-521-804

INSULATOR MATERIAL: THERMOPLASTIC PBT, UL 94V-0 CONTACT MATERIAL; COPPER TIN ALLOY CONTACT PLATING: GOLD ON THE MATING AREA, TIN PLATING ON THE CONTACT TAILS, NICKEL UNDERPLATE

Contact Dimensions:

LG=.150(3.81)

Row Spacing

521-P.C. Tail .025 Sq.(0.64 Sq.) - Tail

.100 (2.54) Contact Spacing x .200 (5.08)

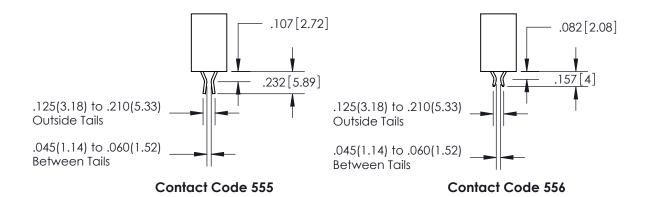
CONFIGURATION TO

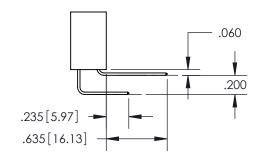


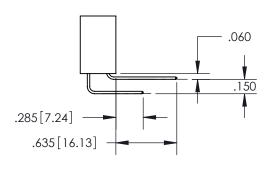
ISSUE NUMBER

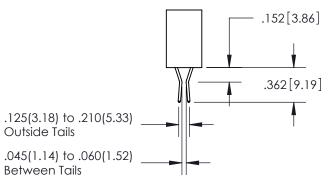
ORIGINAL

1









Contact Code 558

Contact Code 559

Contact Code 560

ACAD REFERENCE NO.

345/395 SERIES CARD EDGE CONNECTOR
CONTACT CODE 555,556,558,559,560 DIMENSIONS



EDAC INC TORONTO, ONTARIO CANADA

THESE DRAWINGS AND SPECIFICATIONS ARE THE PROPERTY OF EDAC INC., AND SHALL NOT BE REPRODUCED, OR COPIED OR USED AS THE BASIS FOR THE MANUFACTURE OR SALE OF APPARATUS WITHOUT WRITTEN PERMISSION.

Outside Tails

Between Tails

	DRAWN: R.STA.MONICA	DATE:MAY.16/2017
•	CHECKED:	DATE:
	SCALE: 1:1	SHEET 2 OF 2
	DRAWING NUMBER	ISSUE
	345-ENG-MASTER	1

345-ENG-MASTER