
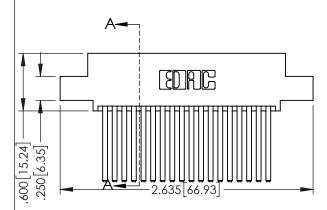
<u>Contact Dimensions:</u>
544-Wire Wrap .050x.025(1.27x0.64) - Tail LG=.750(19.05)
.100 (2.54) Contact Spacing x .200 (5.08) Row Spacing

1





- INSULATOR MATERIAL: THERMOPLASTIC PBT BLACK, UL 94V-0
- CONTACT MATERIAL; COPPER TIN ALLOY CONTACT PLATING: GOLD ON THE MATING AREA, TIN PLATING ON THE CONTACT TAILS, NICKEL UNDERPLATE

345/395 SERIES CARD EDGE CONNECTOR PART NUMBER: 395-036-544-508

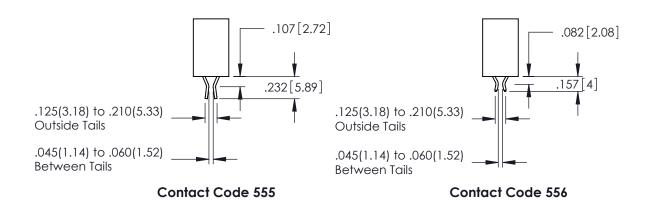


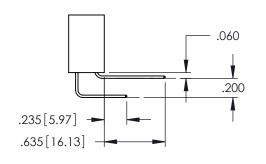
SECTION A-A					
ACAD REFERENCE NO. 345-ENG-MASTER					
DRAWN: R.STA.MONICA	DATE:MAY.16/2017				
CHECKED:	DATE:				
SCALE: 1:1	SHEET 1 OF 2				
DRAWING NUMBER	ISSUE				

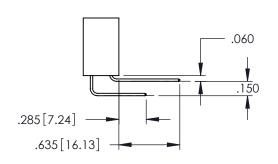
345-ENG-MASTER

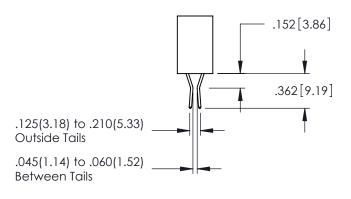
..330[8.38] CARD SLOT .160[4.06] POINT OF CONTACT

SECTION A-A









Contact Code 558

Contact Code 559

Contact Code 560

INSULATOR MATERIAL: THERMOPLASTIC POLYESTER, UL 94V-0 DAP MATERIAL AVAILABLE UPON REQUEST

CONTACT MATERIAL; COPPER ALLOY CONTACT PLATING: GOLD ON THE MATING AREA, TIN PLATING ON THE CONTACT TAILS, NICKEL UNDERPLATE

345/395 SERIES CARD EDGE CONNECTOR CONTACT CODE 555,556,558,559,560 DIMENSIONS

YOUR CONNECTION TO QUALITY & SERVICE

	ACAD REFERENCE NO. 345-ENG-MASTER			
:	DRAWN: R.S	TA.MONICA	DATE:MA	AY.16/2017
כ	CHECKED:		DATE:	
,	SCALE:	1:1	SHEET	2 OF 2
ED	DRAWING N	NUMBER		ISSUE

345-ENG-MASTER