Contact Dimensions: 559-90 Degree Bend (Code 541 Contacts) See Sheet 2 for Contact Code 555, 556, 558, 559, 560 Dimensions

THIS IS A C.A.D. GENERATED DRAWING DO NOT MAKE MANUAL REVISIONS TO MASTER ISSUE NUMB

ORIGINAL

60[4.06] POINT OF CONTACT

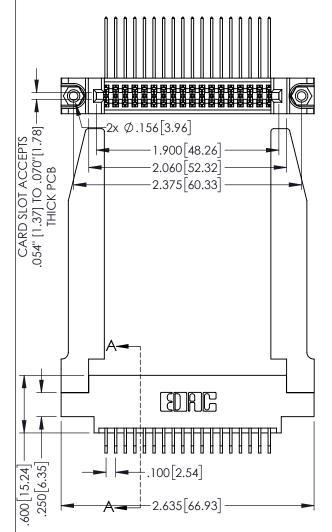
.150[3.81]

330[8.38] CARD SLOT

345-ENG-MASTER

1





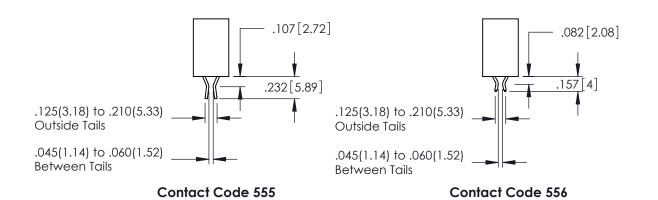
345/395 SERIES CARD EDGE CONNECTOR
PART NUMBER: 395-036-559-878

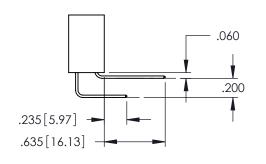
ACAD REFERENCE NO. 345-ENG-MASTER
DRAWN: R.STA.MONICA DATE MAY.16/2017
CHECKED:
DATE:

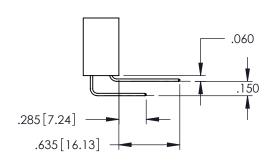
CHECKED:
DATE:
SCALE: 1:1 SHEET 1 OF 2
SHALL NOT BE REPRODUCED, OR COPIED
DRAWING NUMBER
ISSUE

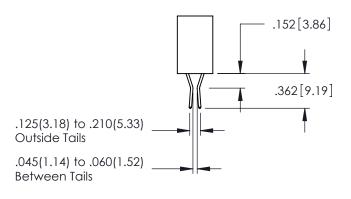
YOUR CONNECTION TO QUALITY & SERVICE

- INSULATOR MATERIAL: THERMOPLASTIC PBT BLACK, UL 94V-0
- CONTACT MATERIAL; COPPER TIN ALLOY
   CONTACT PLATING: GOLD ON THE MATING AREA, TIN PLATING ON THE CONTACT TAILS, NICKEL UNDERPLATE









**Contact Code 558** 

Contact Code 559

**Contact Code 560** 

INSULATOR MATERIAL: THERMOPLASTIC POLYESTER, UL 94V-0 DAP MATERIAL AVAILABLE UPON REQUEST

CONTACT MATERIAL; COPPER ALLOY CONTACT PLATING: GOLD ON THE MATING AREA, TIN PLATING ON THE CONTACT TAILS, NICKEL UNDERPLATE

## 345/395 SERIES CARD EDGE CONNECTOR CONTACT CODE 555,556,558,559,560 DIMENSIONS

YOUR CONNECTION TO QUALITY & SERVICE

	ACAD REFERENCE NO. 345-ENG-MASTER			
S	DRAWN: R.STA.MONICA		DATE:MAY.16/2017	
	CHECKED:		DATE:	
,	SCALE:	1:1	SHEET	2 OF 2
ED	DRAWING NUMBER		ISSUE	

345-ENG-MASTER